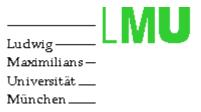
INSTITUT FÜR INFORMATIK

Lehr- und Forschungseinheit für Programmier- und Modellierungssprachen

Oettingenstraße 67

D-80538 München



Towards an Integrated Approach to Collaborative Web Usage

Holger Thomas Wagner

Diplomarbeit

Beginn der Arbeit: 22.07.2002 Abgabe der Arbeit: 12.12.2002 Betreuer: Prof. Dr. François Bry Dipl.-Inform. Michael Kraus

Erklärung

Hiermit versichere ich, dass ich diese Diplomarbeit selbständig verfasst habe. Ich habe dazu keine anderen als die angegebenen Quellen und Hilfsmittel verwendet.

München, den 12. Dezember 2002

Abstract

While certain aspects of collaboration already take place in current usage of the World Wide Web, no dedicated and integrated system exists to support this kind of collaboration. Instead, existing means of communication are used, which is cumbersome in many cases. The present work is an attempt to develop an integrated approach to collaborative Web usage. The theoretical backgrounds for such an approach are laid out by the terminology and a survey of existing work. Relevant concepts are introduced and an architecture is selected from a variety of options. The feature set for a prototype is defined and that prototype - called teamXweb is implemented. An experiment conducted with that prototype is described as well as a follow-up user survey. Finally, future directions for the approach are discussed.

Keywords

bookmarks, categorization, collaboration, communication, communities, information sharing, meta-browser, session history, teamXweb, navigation behavior, Web usage

Availability on the Web

http://www.pms.informatik.unimuenchen.de/publikationen/diplomarbeiten/Holger.Wagner/index.html

Note: This work has been optimized for being viewed on the Web. If you need to print the document, use the PDF version available at the given URI. If you want to read the document online, use the HTML version also available there.

Acknowledgements

I'd like to express my appreciation for the very helpful, continuous and inspiring support of my supervisors Dr. François Bry and Michael Kraus.

I am very grateful to the following people who helped me conduct the experiment and user survey in their courses: Dr. Slim Abdennadher, Dr. Stefan Conrad, Dr. Norbert Eisinger, Tim Furche, Tobias Kiesling, Dr. Dr. Castulus Kolo, Dr. Hans Jürgen Ohlbach, Dan Olteanu, Sebastian Schaffert.

Many thanks to Martin Josko, for installing Tomcat at a server at the University of Munich and obtaining an academic license of Together Control Center, and to Robert Hofer for setting up a project server for the prototype.

For the navigation bar and *teamXweb* logo, many thanks to Kernzeit GmbH, in particular Robert Erb - you made *teamXweb* look cool!

Furthermore, I'd like to thank all the people who participated in the field test and answered the questionnaires, in particular those who gave me feedback with general comments, bug reports and feature requests. In particular, I appreciated very much the conversations with Sacha Berger and Felix Weigel, who reported a lot of bugs and gave me many suggestions on how to improve the system.

Last but not least, thanks to my beloved girl-friend and soul-mate Ngoc-Tram (Noki) Tran, for her love and for keeping me motivated when I needed it!

Brief Contents

- **1** Introduction
- **2 Relevant Concepts**
- **3 Possible System Architectures**
- **4 Features for a Prototype**
- **5 Experiment and User Survey**
- **6 Discussion**

Appendix A: System Implementation Documentation

Appendix B: Full Feature-Matrix

Appendix C: Experiment and User Survey Raw Materials

- Appendix D: Simple Report Format (SRF)
- **Appendix E: Indices**
- **Appendix F: References**

Contents

1 Introduction

- **1.1 Terminology**
- **1.2 Existing Approaches: Web Analysis and Browsing Helper** Systems
 - 1.2.1 Analysis of Browsing Behavior
 - 1.2.2 Web Usage Mining
 - **1.2.3 Recommender Systems**
 - 1.2.4 Hyperlink and Content Analysis
 - **1.2.5 Revisitation and Annotation Tools**
 - 1.2.6 Collaborative Web Usage

2 Relevant Concepts

- 2.1 Collaboration
- **2.2 Communities**

2.3 Web Navigation

- 2.3.1 Documents
- 2.3.2 Following Links
- 2.3.3 Session History
- 2.3.4 Bookmarks
- 2.4 Communication
- 2.5 Categorization
- 2.6 Privacy and Security Issues

3 Possible System Architectures

3.1 Options from a Server Centric Perspective

- 3.1.1 Web Server: The Source of Content
- **3.1.2 Proxy: Some Intermediary**
- 3.1.3 Client: Peer-to-Peer
- **3.1.4 Independent Server**
- **3.2 Options from a Client Centric Perspective**
 - **3.2.1 Custom Browser Implementation**
 - 3.2.2 Plugin for Existing Browser
 - **3.2.3 Parasite to an Existing Browser**

3.3 Selected Architecture: Meta-Browser as Web Application with Independent Server

4 Features for a Prototype

- **4.1 Communities**
- 4.2 Session History
- 4.3 Bookmarks
- 4.4 Communication
- **4.5 Statistical Information**
- 4.6 Feature-Matrix

5 Experiment and User Survey

- 5.1 Testbed
- **5.2 Experiment**
- 5.3 User Survey
- **6** Discussion

```
Appendix A: System Implementation Documentation
   Appendix A.1: The User's Perspective
   Appendix A.2: Technologies Used for Implementing the System
   Appendix A.3: User Interface of the System
     Appendix A.3.1: Model
     Appendix A.3.2: View
     Appendix A.3.3: Controller
   Appendix A.4: Retrieving and Processing Web Pages
Appendix B: Full Feature-Matrix
Appendix C: Experiment and User Survey Raw Materials
   Appendix C.1: Experiment Raw Data
   Appendix C.2: Questionnaire used for the User Survey
   Appendix C.3: Results of the Survey
Appendix D: Simple Report Format (SRF)
Appendix E: Indices
   Appendix E.1: Terms
   Appendix E.2: Acronyms and Abbreviations
   Appendix E.3: Tables
   Appendix E.4: Figures
Appendix F: References
```

1 Introduction

The World Wide Web is a rich and complex space for retrieving all kinds of information in academic and commercial contexts. Many people are already collaborating in the effort to use this medium efficiently, but doing so without dedicated technical support. Instead, people are sending *URI[Uniform Resource Locator]s* pointing to documents they find interesting via eMail, with annotations that are lost when the eMail is deleted. Bookmark collections are manually converted to Web pages and uploaded to the Web but peers must still be informed about the location of such pages and maintaining them is cumbersome. Some Web pages offer guestbooks, that are then used by an emerging community of people interested in the contents of such pages - but they all have different user interfaces.

The present diploma thesis is an attempt to develop an integrated approach to collaborative Web usage - supporting these forms of collaboration with a software system that integrates features existing distributed among various applications into a consistent concept.

To this end, first, a terminology is laid out, defining the terms relevant to the subject matter. Then, a variety of existing approaches in various disciplines is surveyed and their relevance disussed. These two sections have been included from previous work (*[Wagner2002]*) with minor stylistic improvements. They provide the fundament for the following chapters.

In the first chapter, the concepts relevant to an integrated approach to collaborative Web usage are introduced: collaboration, communities, Web navigation, communication, categorization and privacy and security issues. *Privacy and security issues* is a somewhat modified version of a similar chapter in *[Wagner2002]* and included here for completeness. In the following chapter, the first step towards an implementation of these concepts is taken with the discussion of various options for an architecture for such a system.

With the selected architecture, a set of features is possible, and many of these features have been chosen to be implemented in a prototype, called *teamXweb*. These features are discussed and the feature set is compared to existing Web browsers. The prototype has been implemented with the given architecture and the discussed features. While in *[Wagner2002]*, the features were still of a theoretical nature, a similar text has been used for the present work - but describing an actual system, which is illustrated by screenshots and a more detailed description.

The prototype is then used for conducting an experiment, which is desribed in the following chapter. Finally, the whole work, including the results of the experiment are discussed and an outlook for the future is given.

1.1 Terminology

An effort to clarify the terminology for the broad area of the World-Wide Web has been summarized in *[W3CWCA]*. The following terms defined there may be relevant to the present work:

- resource [http://www.w3.org/1999/05/WCA-terms/#Resource]
- link [http://www.w3.org/1999/05/WCA-terms/#Link]
- anchor [http://www.w3.org/1999/05/WCA-terms/#Anchor]
- *client* [*http://www.w3.org/1999/05/WCA-terms/#Client*]
- server [http://www.w3.org/1999/05/WCA-terms/#Server]
- proxy [http://www.w3.org/1999/05/WCA-terms/#Proxy]
- user [http://www.w3.org/1999/05/WCA-terms/#User]
- publisher [http://www.w3.org/1999/05/WCA-terms/#Publisher]
- Web core [http://www.w3.org/1999/05/WCA-terms/#Core]
- Web resource [http://www.w3.org/1999/05/WCA-terms/#Resource2]
- Web client [http://www.w3.org/1999/05/WCA-terms/#Client1]
- user session [http://www.w3.org/1999/05/WCA-terms/#User1]
- *episode* [*http://www.w3.org/1999/05/WCA-terms/#Episode*]
- *server session* [http://www.w3.org/1999/05/WCA-terms/#Server1]
- cookie [http://www.w3.org/1999/05/WCA-terms/#Cookie]
- Web page [http://www.w3.org/1999/05/WCA-terms/#page]
- page view [http://www.w3.org/1999/05/WCA-terms/#Page]
- host page [http://www.w3.org/1999/05/WCA-terms/#Home]
- Web site [http://www.w3.org/1999/05/WCA-terms/#site]
- independent Web page [http://www.w3.org/1999/05/WCA-terms/#Independen]
- Web site publisher [http://www.w3.org/1999/05/WCA-terms/#site1]
- *subsite* [*http://www.w3.org/1999/05/WCA-terms/#Subsite*]
- Web collection [http://www.w3.org/1999/05/WCA-terms/#Collection]

In the present work, a *Web user community* is defined as a group of Web users that either have "something" in common or explicitely are members of a particular group. A more in-depth discussion of this term is subject of chapter 2.2. Note that in the related work introduced in chapter 1.2.4, a Web Community is defined as a set of related *Web pages* and has no direct relation to the users who view those pages. In the present work, the term *Web content community* is used for the latter type of Web communities to draw a clear line between the social user communities and the more technical view on communities resulting from considering Web pages.

Navigation behavior is how particular users or a group of users navigate through the Web. Navigation behavior is an artefact of individuals' or communities' Web usage over time. Two studies that try to analyze individual user's navigation behavior are introduced in chapter 1.2.1. Navigation behavior is discussed more in detail in chapter 2.3. A basic concept of navigation behavior can also be found in chapter 4.2, where the terms navigation events and browsing state are defined.

[Kleinberg99] defines *Web graph* as the directed graph consisting of Web pages (nodes) and *links* between them (directed edges). The *Web graph* can also be seen as some sort of space populated by users, which may be a useful metaphor to support collaborative browsing.

The traversal of this graph performed by users is generally called *browsing*. In the present work, while users are browsing the Web, they leave behind *individual trails* that can be accumulated "globally" or for a specific group of users to (community)

paths. Note that *individual trails* and *(community) paths* can be represented as subgraphs of the *Web graph*, but other representations (*e.g.[exempli gratia*], sequences) are also possible.

[Cheung] defines a *Web tool* as a software tool that helps users to retrieve, locate and manage Web documents. They classify Web Tools into five levels:

Level 0 Web tool	A software system that "retrieves documents for a user under straight orders." ([Cheung]): the user must give the document's URI to the browser so that it can retrieve the document. It's not perfectly clear from the source, whether or not following links is a <i>level 0 Web tool</i> capability - but that is assumed for the present context. The common term for <i>level 0</i> <i>Web tools</i> is <i>Web browser</i> . Note however, that most currently available <i>Web browsers</i> extend the behavior where the user has to instruct the tool where and how to find the documents at least by history and bookmark mechanisms.
Level 1 Web tool	These tools provide "a user-initiated searching facility for finding relevant Web pages" (<i>[Cheung]</i>). The most common example are Internet search engines. Current <i>Web browser</i> s often integrate search engines into their interface.
Level 2 Web tool	Software systems that "maintain user profiles and have an active component for notifying users whenever new relevant information is found" (<i>[Cheung]</i>) belong into this class of Web tools. The user profiles in this class of Web tools are usually static: the user enters his interests and the system looks for information matching those interests.
Level 3 Web tool	A more dynamic and deductive approach qualifies a <i>level 3 Web tool</i> . While for a <i>level 2 Web tool</i> the user needs to be aware of his interests and must be capable of expressing them to the tool, <i>level 3 Web tools</i> attempt to infer the user profile by analyzing the user's behavior. This becomes particularly important as humans are not used to, and usually not capable of formalizing their browsing behavior or information needs because this is not needed in most every day situations (<i>[Chalmers98]</i>). An overview of some of the systems and their theoretical backgrounds is given in chapter <i>1.2.3</i> .
Level 4 Web tool	A <i>level 4 Web tool</i> should have "the capability of learning the behavior of both information users and information sources" (<i>[Cheung]</i>). Designing the architecture for such a tool is the objective of <i>[Cheung]</i> .

Table 1.1: Classification of Web Tools after [Cheung]

The objective of the present work is laying out the foundation for a *collaborative Web tool*, which is at least a *level 3 Web tool* that additionally supports the collaboration between its users. Note that most of the examples given in chapter *1.2.3* are in some ways collaborative as they use matching of different user's profiles for their recommendations. The distinction between such recommender systems and *collaborative Web tools* is that the former use collaboration implicitely without necessarily letting the user even notice it. The latter, however, should provide means for users with similar interests to explicitely collaborate. For example, by sharing the information they find on a particular search task or making annotations to a particular document available to others.

In the features of the prototype discussed in chapter 4, the attempt to infer the user's profile is not made - instead the system only tracks the user behavior and he must explicitly mark his interests by bookmarking pages. While the concepts are quite

interesting to discuss, the actual implementation is beyond the scope of the present work. However, a design goal of the prototype is easy extensibility with features like this and subsequent work may integrate the implementation of *level 3 Web tool* features.

[Twidale] introduces a few interesting terms concerning (collaborative) browsing behavior:

Tactics for searching information include *consulting*, which is described as asking a colleague for help but may also be used when strangers are asked for assistance. This has the advantage that the references are already filtered according to the taste of the consulted person. To *bibble*, is to use other searchers results, for example, published in the form of a bibliography for one's own search. However,

"The results of most searches are not published as bibliographies but are private, local and temporary and consequently, from the perpective of future users, the information is lost. This means that the great majority of searches that are conducted fail to *bibble* properly; they fail to take advantage of previous results because there is no mechanism to support the sharing of this information." ([Twidale])

In an informal study conducted at the Lancaster University Library (referred to by [*Twidale*]) the following collaborative interactions have been observed (which are considered relevant to Web searching): *Joint search:* small (2-4) groups of students working on a single terminal, involving frequent pointing at the terminal screen. *Coordinated search:* a group where each participant works on his own terminal, sometimes competing to find the information and sometimes clustering around terminals like in *joint searches. Chance contact* occurs when people happen to use the same resource and thus get in contact.

"*Group searching* takes place when two or more people share a common aim, and choose to coordinate their searching efforts." (*[Twidale]*)

Differentiated group searching expresses that the group members work in the same area, but their specific searching aims are different.

Serendipitous altruism is used to describe the fact that

"colleagues in a community may be willing to help each other's information searching even if they are not directly involved in the project." ([Twidale])

"If your colleagues know what you are working on and happen by accident, in the process of undertaking their own searches, to come across something that may be of interest, they may altruistically pass the information to you." ([Twidale])

As the cost for such help must be minimal for the help to be given, a tool for collaborative searching should support *serendipitous altruism* sufficiently.

In *[Twidale]*, a distinction is made between *product-related* and *progress-related* information exchange between people. In *product-related information exchange*, the search results are discussed, while *progress-related information exchange* deals with the process of searching (e.g., how to find certain types of information).

1.2 Existing Approaches: Web Analysis and Browsing Helper Systems

There is a large body of literature that deals with different aspects of the Web which are relevant to the present work. The following sections are an attempt to classify that literature and provide the background to this project.

1.2.1 Analysis of Browsing Behavior

In this section, some approaches of tracking and analyzing the navigation behavior of Web users are introduced and their results outlined. While chapter 1.2.2 presents approaches that analyze server logfiles, this section is dedicated to client-side tracking of Web usage and the analysis of the collected data. The title *Analysis of Browsing Behavior* may seem applicable to both client- and server-side based approaches. However, server-side based approaches have several limitations so that the general term *browsing behavior* is reserved for client-side tracking in the present work, while *Web usage mining* as a more special term is used for server-side tracking. The body of existing work introduced in this section is very small compared to the large field of *Web usage mining* - in fact, only two studies have been found that analyze and elaborate upon the data collected on the navigation behavior by tracking users at the clients.

However, there has been research on user strategies and usability of closed hypermedia systems preceding the *WWW[World Wide Web]*, which is beyond the scope of the current work, but provided a basis for *[Catledge]*. In their work, a modified version of *NCSA[National Center for Supercomputing Applications]*'s XMosaic Web browser is used to capture all user interface level events of 107 users in an experiment lasting three weeks. While there are many other types of user events also included in the study (some specific to XMosaic, e.g., *Reload Configuration Files*, or *Delay Image Loading On/Off*), the most important navigation-related user events are *following a hyperlink (52%)* and the *back command (41%)*. Much less often used are *opening a manually entered URI*, using the hotlist (hotlist is XMosaic's name for bookmarks) and the *forward command (2% each)*. Opening local files (0.7%), going to the home document (0.5%) and using the history list (0.1%) are found to be the least used features. One possible explanation given for the minimal usage of history and bookmarks is the design of the interfaces to these functions.

While XMosaic does provide a bookmark feature in its interface, many users tended to also use "home pages as indexes to interesting places" (*[Catledge]*), which provide a similar functionality as bookmarks but better layout control and customization.

A finding on a more abstract level is that users tend to navigate within a small area of particular sites, the *individual trails* resembling a spoke and hub structure (when using a graph structure where using the back command results in going back to the previous node instead of moving to a new node within a sequence).

Directions for the design of Web sites concluded from the results are that the most important information must be accessible within two to three hyperlinks of the initial home page. Different types of users are identified ("Serendipitous Browser", "General Purpose Browser" and "Searcher", taken from [Cove]) and offering different views of the pages for these different types of users is suggested.

An approach more focussed on users' revisitation patterns and their implications on the

design of revisitation tools in browsers has been taken by *[Tauscher]*. The design of current browsers' history mechanisms is explicitly criticized and an objective of the work is to motivate improved interface designs revisitation tools (within browsers or external, see chapter 1.2.5 for examples).

As in *[Catledge]*, a modified version of XMosaic is used to track the usage data. In fact, the modifications of the earlier study are used as a basis for the latter one, but a smaller set of actions are captured. A distinction is made between *navigation* and *non-navigation actions*, where hotlist management (add/delete/edit hotlist entry) belongs to the latter category. There is only one action *open URI* (making up 50% of the actions executed in the experiments) for the following methods of opening a new page:

- Anchor: using a hyperlink (82,7% of open URI)
- Keyboard: typing a URI into the URI field (6,8% of open URI)
- Hotlist: selecting a page from the hotlist (5,0% of open URI)
- Dialog: using the Open URI dialog (2,0% of open URI)
- History: selecting a page from the window history dialog (1,3% of open URI)
- Other: less frequent methods such as causing a page to display with an external application (2,2% of open URI)

Just as in the previous study, the *back command* is used frequently (30%), and other actions are used seldom (e.g., *home* (5%), *forward* (0.8%), *new window* (0.8%) and *open local* (0.2%)). It is not clear, why *home*, *back* and *forward* are not included in *open URI*, as they all result in displaying a new URI. Possibly, this is done because the URI is not selected but taken from stored data the user can not directly access, as in the other actions subsumed under *open URI*.

A very interesting finding of *[Tauscher]* is that the same pages are revisited very often, with a *recurrence rate* of 58%. The *recurrence rate* is defined as "the probability that any URI visited is a repeat of a previous visit" (*[Tauscher]*). With the data of *[Catledge]* that has been reanalyzed in the study of *[Tauscher]*, the rate was even higher at 61%. The conclusion from that fact is that browser interfaces should help users revisiting pages - a few approaches are introduced in chapter 1.2.5.

Even though the recurrence rate is very high, many pages are visited only once (60%) or twice (19%), and many of the visited pages are entirely new (40%). Furthermore, while the major contribution to the high recurrence rate are the last few pages visited (by using the back command), 15% of recurrences are not within a list of the last 10 URIs visited.

Finally, the little acceptance of current history facilities is explained with limitations of the interfaces. In particular, the effort for managing hotlists is considered a problem. Furthermore, histories are usually not easy enough to access and should be integrated better into the browser's user interface.

While studies analyzing browsing behavior as and end in itself are rare, the browsing behavior of users is used for example in recommender systems as introduced in chapter 1.2.3. As an example, [Goecks] has been chosen. The basic idea is that a user's interests may be deduced from certain aspects of his browsing behavior, which allows agents giving the user recommendations of potentially interesting pages based on his usage profile (see chapter 1.2.3 for further information on recommender systems). An innovation of [Goecks] is that mouse and scrolling activity are added as parameters of the user's navigation behavior.

To obtain this information, an agent using *Microsoft Internet Explorer 4.0* has been implemented. The agent captures information like the *number of hyperlinks clicked on a page*, the *amount of scrolling the user performed*, and *whether the user bookmarked the page*. No results comparable to those in the previously reviewed studies are available, as the objective of the work was not finding out about the navigation behavior, but using the navigation behavior as input for algorithms analyzing the user's interests.

For the current project, the architectures used for collecting information on users' navigation behavior are quite interesting. Furthermore, the results of the studies concerning the usage of single-user browsers indicate which functions may be necessary for systems supporting collaborative Web usage. While improvements for existing revisitation functions are suggested here, examples are subject of chapter 1.2.5.

1.2.2 Web Usage Mining

The term *Web usage mining* has been suggested by *[Cooley97]*, as opposed to *Web content mining*, as a specific variation of *Web mining*. There, it is defined as "the automatic discovery of user access patterns from Web servers" (*[Cooley97]*), and in fact all of the work in this category deals with data from Web server logfiles - alternative architectures for capturing the usage data are only theoretically discussed in the survey of *[Srivastava]*, but according to the author's knowledge not used in practice in this field.

The major objective of the work introduced in this section is to provide data for content providers so that they better understand their customer's use of their content. In that, the restriction to server logfiles - which prohibits logging the complete path of a user over multiple websites or gathering specific information about the navigation behavior (see chapter 1.2.1) - does not play a major role.

However, [Srivastava], a recent survey of the existing work in that area, broadens the definition of Web usage mining to include any Web data, allowing proxy and client level data collection as well. This makes sense as many of the techniques proposed in the given papers could easily be applied to client level logfiles even if that application may not have been considered by the authors. On the other hand, a large part of the complexity of Web usage mining is based on the challenge of extracting individual user's trails from logfiles of servers of the stateless HTTP[HyperText Transfer Protocol], a problem that does not arise when the data is captured at the client.

In *[Pitkow]*, some of the problems with server-side tracking are discussed and a terminology is suggested: An *unidentified user* is defined as a user about whom no information is available. This can be the case when Web proxies operate between server and client. The default type of visitor on the World Wide Web is called *session visitor*: an identifier can be inferred using heuristics based on the information available in server-logfiles, the Web site topology *etc.[et cetera (and other things / and so forth)]*, or an identifier is explicitely created using cookies. To a certain extend, the former techniques can be used to even identify users behind firewalls, as it was done in *[Pirolli]*. A *tracked visitor* is defined as "a visitor who is uniquely and reliably identifiable across multiple visits to a site." (*[Pitkow]*) This seemingly can be achieved with long-term cookies. However, it should be added that this does not work when visitors use different browsers on the same machine / user account or different machines / user accounts. Finally, an *identified visitor* extends the *tracked visitor* with additional information. To a certain extend, such information can be automatically

gathered from other sources - however, the common way is asking the users for that information. Either way the reliability of such information is very questionable unless the user profits of giving valid information.

A major problem with server-side logfiles are the various levels of caching because it distorts the data significantly. If proxies and browsers cooperate, this can be circumvented by a method called *cache-busting* - this is tried by using HTTP headers indicating that the page should not be cached. If browsers or proxies ignore the relevant headers, cache-busting via HTTP headers fails. A more brutal approach that always works is adding a random dummy parameter to the URI, which causes the browser's or proxy's URI matching to fail and thus inhibits caching. Such techniques are questionable, however, as they interfere significantly with how the Web is supposed to work! After all, there are good reasons for caching and inhibiting this just to get better usage data (which raises privacy concerns in itself) calls for criticism.

For the present work, *Web usage mining* is interesting because it provides some discussion and formal models for the *individual trails* users leave behind while browsing the Web as well as some discussion on how usage data can be gathered. Even though most papers of that field deal explicitly with server logfiles, many of the techniques could be adapted to client-side logging, usually in a simplified manner as some of the issues complicating the extraction of valid usage data from server-side logfiles inherently do not exist when using client-side logging.

1.2.3 Recommender Systems

Recommender systems are tools that recommend Web pages to a user that shall be interesting to that user. While [Terveen] includes recommendation support systems in their broad survey, where the recommendation process is not automated but instead users who want to share recommendations are supported, this section only includes systems that automatically compute the recommendations. Recommendation support systems are instead subject of chapter 1.2.6. The data used to compute recommendations can either be of a single user only, or of a community of users. While the latter implies some sort of collaboration, the focus is on the recommendations, and how those recommendations are computed is usually not visible to the user of the system - this draws another line between recommender systems and collaborative Web usage as described in chapter 1.2.6.

[Terveen] presents a general framework for understanding recommender systems, including what is termed *collaborative Web usage* in this section. They define *content-based systems* as using only the preferences of the seeker and attempting to give recommendations based on similarity to items previously liked by that seeker. Content-based systems focus on learning the user's preferences and filtering new items according to those preferences. Examples of content-based systems are [Armstrong1997], [Cheung], [Goecks].

Systems that apply *collaborative filtering* on the other hand, employ the ratings of other users and try to match those new items that other users with similar preferences have liked. Thus, the recommendation process is completely content-independent. Such systems focus on algorithms that discover similarities between user preferences to match people for gathering the recommendations. Examples of systems using collaborative filtering include *[Pazzani]*, *[Rafter]*, *[Resnick1994]*, and *[Wasfi]*.

Collaborative filtering has been extended significantly by [Chalmers98], by introducing the *path model*. To capture the context in which a particular information item is used,

instead of using only single items, the paths of users (e.g., trails of users on the World Wide Web) are used to build both user profiles and recommendations based on these profiles.

[Claypool] introduces a few problems with pure collaborative filtering: The early rater problem occurs with new items, that haven't been rated by any users. The same applies to new users, that have no profile which can be matched. The worst case of the early rater problem are new systems, where neither users, nor items have any ratings to compute recommendations from.

The *sparsity problem* plays a role in information domains where the number of items exceeds what individuals can absorb and rate. As this results in sparse matrices containing the ratings of all items for all users, recommendations are hard to compute from these sparse matrices.

Finally, *gray sheep* are people who do not consistently agree or disagree with any group of people. *Gray sheep* do not benefit from pure collaborative filtering systems as the system cannot judge their interests appropriately.

Pure content-based systems are criticized as having "difficulty in distinguishing between high-quality and low-quality information that is on the same topic." (*[Claypool]*) With an increased number of items in general and for specific topics, this problem gets even worse and the quality of content-based recommendations is reduced.

To solve these problems of pure collaborative and content-based filtering systems, a combination of both is suggested and an extensible architecture introduced. *[Pazzani99]* further extends this idea by including demographic information into the filtering process, and shows that the quality of recommendations is actually improved by using the combination.

Other work on recommender systems includes *[Liebermann]* and *[Maglio1997]*. Both try to obtain a model of how the user searches the Web and give suggestions based on this model.

For the ongoing project, an integration of automatic recommender system technology is a promising idea. While the main objective is helping people collaborate explicitely and provide an increased awareness of other people, the collected data can be used as input for any combination of the introduced techniques of automatically recommending interesting pages. Ideally, the recommendations are explained to the user, as suggested in *[Herlocker]*. This can further enhance the awareness of the community one browses the Web with.

Another very interesting aspect of recommender systems in respect to the current work is that they usually recognize communities based on the various types of user profiles. While the pure recommender systems need those communities to base their recommendations upon, the communities can also be used to make people with similar interests meet each other. This idea is discussed by *[Terveen]*, including some of the privacy issues involved therein. Furthmore, such explicit communities based on user profiles may even be used to evaluate the quality of the community by asking its members whether they feel the community shares their interests or not. The privacy issues of such a system must be carefully weighted against the potential benefit for the users, ideally in a way that puts the freedom of choice to the user himself.

1.2.4 Hyperlink and Content Analysis

The body of work introduced in this section deals with analyzing the static structure of the Web defined by hyperlinks and/or content to find out relationships between pages and group pages into clusters, called *Web (content) communities*. Notice that content analysis is only introduced in connection with hyperlink analysis here. While content analysis surely is a very large field as well, it has been left out for the sake of brevity and may be included in subsequent work. Hyperlink analysis is usually a static approach that does not take into account user behavior. A recent survey of the work in this field and some terminology is given by *[Efe]*. The simplest and most obvious form of page A implicitely endorsing page B is a *direct link* from A to B. When a page A links to two other pages B and C that is called *co-citation* and it is assumed that B and C have some relevance to each other as well as to A (*[Efe]*). Another measure, also taken from *bibliometrics* (see below), is *bibliographic coupling*: the more links two pages A and B have in common, the higher their bibliographic coupling and thus, a higher similarity or relevance to each other is assumed (*[Kleinberg]*).

One finding of hyperlink analysis is that Web pages can be categorized into *authorities* and *hubs*: *authorities* are considered the best sources of information on a particular topic and *hubs* are collections of *links* to those locations (e.g., *[Chakrabarti], [Kleinberg], [Gibson1998b]*). Discovering these pages is not a trivial task, and much of the work tries to find algorithms that efficiently handle this task. For examples, see *[Dean], [Flake], [Gibson], [Kleinberg]*.

Another interesting link topology is that of a *web ring*: a set of related pages that link to each other one after the other. Each page n links to a previous page n-1 which in turn links to n, and a subsequent page n+1 which links back to n. Web rings are discovered for instance by the method of [Flake].

According to [Gibson], "link structures have been studied in hypertext research that predates the www", for example in [Botafogo]. A related field are bibliometrics, in which the patterns of citation among scientific papers is studied. A review can be found in [White]. Some of the connections between bibliometrics and hyperlink analysis are studied in [Larson]. A few important differences between scientific citations and Web links are ([Efe]):

- In scientific citations relevance, objectivity and information quality can be expected. Web links are usually more subjective and noisy.
- Web links also serve navigational purposes, while scientific citations always have (at least some) relevance to the content.
- Web links are dynamic, scientific citations are static. In particular, Web pages often mutually link each other a phenomenon very rare to scientific work.

For an example where content and hyperlink analysis is combined, see [Davison2000]. While other approaches only include the topology of the links, here the text in, and around the links is used - assuming that it somehow describes the pages linked to. In the experiment it is shown that the text within the anchors often represents at least a part of the target page.

[Pirolli] attempts to improve Web navigation and assimilation by integrating hyperlink topology, page meta-information (like file size and URI), usage frequency and usage paths as well as text similarity between the pages. They have also defined a set of types of Web pages according to their roles:

- *head page*: best starting point for a set of pages. There are two subclasses of head page: *personal home pages* and *organizational home pages*.
- *index page*: basically the same as hubs, can often be identified by words like "index", "table of contents" or "toc" as part of their URI or title.
- *source index page*: entry points and indices into a related information space. Quite similar to index page, but these are also head pages.
- *reference pages*: pages that are used repeatedly to explain a concept or contains actual references. The subclass *destination page* is used for pages that do not point anywhere else (e.g., expanded acronyms, copyright notices, and bibliographic references).
- content pages serve no navigational purposes but only deliver information.

While previous work concentrated mostly on the communities in themselves, [Toyoda] is also concerned with the relationships between those communities and a way of navigating between related communities. To that end, they have developed a technique for creating a community chart, which is a graph of which the nodes are communities and the the edges relationships between those communities. The edges are weighted, the weight representing the strength of the relationship.

The major objective of this approach is improving the way the Web can be searched, organized and visualized. Another application of the results of such work is more specific targeting of advertisements. If the communities of which the visitors may be interested in certain products are known, the most authoritative pages can be used for effective advertising (*[Efe]*). Last but not least, finding out about the social and/or intellectual structure of the Web is an end in itself.

In the context of the present work, the results of research dealing with hyperlink and/or content analysis may be valuable to define groups of documents that people look for information at. A user may then communicate with users currently visiting pages from the same group (a *Web user community* based on a *Web content community*) which may make it much easier to find the most interesting information by simply asking others. Hyperlink analysis may be extended by using the links actually followed by users instead of all links, and possibly even using *navigation behavior* information like how much time is spent with a page to improve the quality and relevance of the clusters. Intuitively, a page that a user returns to many times and from which he then visits other pages may be a good *hub* for the topic the user is currently interested in (see chapter 1.2.1). A page visited from such a hub that the user spends a lot of time with, possibly bookmarks it or saves it locally is probably a good *authority*.

1.2.5 Revisitation and Annotation Tools

Work dealing with the creation and integration of user interfaces for revisitation and annotations tools includes [Barret], [Cockburn99a], [Cockburn99b], [Hascoet1999], [Hascoet1999], [Hascoet], [Kaasten], [Koch], [Laurent], [Li], and [Tauscher]. In [Hascoet1999], an attempt is made to integrate a short term history, a personal best of list, a list of unclassified documents to be read later, and an overview of an organized collection of bookmarks into a unified user interface. The model used for this integration, termed "document as user interface" by the authors, can also be used for navigation. While most browsers show bookmarks in a simple tree, BookMap uses a fisheye view that allows zooming in to and out of areas of interest, trading details for context. Another improvement to the handling of bookmarks is filtering - a technique also used by [Kaasten] and [Li]. While the keyword filter is quite simple, a special approach has been developed for filtering by date: instead of entering the dates manually, a slider is

used that consumes minimal screen estate (see below). The length of the cursor represents the length of the period, and the position of the cursor represents the period itself.

[Kaasten] deals with an integrated model for "back", history and bookmarks, based on a recency-ordered history list, in order to improve the usability. The "back-button" in current Web browsers is usually implemented as a stack, leading to problems as going back and then branching to another page destroys the old branch. A recency-based history, on the other hand, simply records the pages visited in the time-based sequence they are visited. A recency-based list not only avoids this problem but is also considered more intuitive to the users. While conventional bookmarks provide useful means of structuring the collection, this is considered "heavyweight" by [Kaasten] and a solution where bookmarks are replaced with "dogears" on the list of visited pages is proposed. Like in [Hascoet], pages are represented via thumbnails, as this has been proven to be more effective than Web page titles or the URIs of the pages ([Cockburn99a], [Cockburn99b]). Implicit bookmarks are somewhat similar to the best of list in the above work: by visualizing the page visit frequency a user can easily distinguish between pages that have been visited more or less often. By filtering, best of and bookmarks only lists can easily be created, as well as a simple form of contentbased filtering, using the page's title or showing only pages from particular domains.

PowerBookmarks introduced by *[Li]* is an information organization, sharing, and management tool. It supports advanced query, classification, and navigation functionalities on bookmark collections and also uses users' access patterns for features like automated bookmarking, document refreshing, and bookmark expiration. For example, when a user visits a Web page frequently, it can automatically be bookmarked.

A major problem with revisitation tools is the "screen real estate" ([Cockburn99b]): as the Web pages the user actually wants to see usually require a lot of space on screen, revisitation tools compete with that space. Thus, the more space the tool requires, the more useful it must be for the user so that he does not hide it somewhere and thus stops using it. Therefore, "[r]evisitation tools must [...] maximise the value of the information they present, and do SO using minimal screen real estate." ([Cockburn99a])

[Cockburn99a] also discusses various approaches to the structural organization of page display:

- *Hub-and-spoke dynamic trees* capture the user's navigation behavior well, by adding new pages, with edges to the pages they are linked from.
- With *Spatial Layouts* the user can arrange the pages according to his taste, making it easier to remember a page's content by where it has been placed. This approach has a major disadvantage, namely that placing the pages is a heavy burden to the user.
- Site maps contain the complete contents of a particular site. These can be statically arranged which may make navigation easier however, many included pages have usually not been visited before. Thus, instead of using this for revisitation it is probably more useful for finding new pages...
- *Temporal organisation* is another example of a natural way of representation and facilitates finding previously visited pages by exploiting the user's memory of when he visited a certain page.

There have been various approaches to annotating the WWW, some of which shall be

introduced here. One major design issue with annotation systems is how the annotations are gathered, stored and presented. There are generally two classes of systems: systems that require software installation or configuration changes on the client-side (e.g., *[Kahan]*, *[Laurent]*, *[Marais]*), and systems that use standard internet technology like JavaScript to embed the functionality in standard *Web browsers* (e.g., *[Koch]*). The latter, however, usually requires changes on the Web server or the documents it provides, restricting annotations to pages that are prepared for taking annotations. An alternative is installing and using a proxy-server or similar architecture, where the original pages are rewritten to include the annotations. This approach has been used, but this is not covered here, see *[Laurent]* instead.

[Koch] discusses the use of an annotation tool in academic courses. In such an environment, the need of enhancing the documents is not a problem as most relevant documents are usually accessible and can be easily changed.

Yawas, the prototype introduced in *[Laurent]* is a Java and JavaScript based annotation tool that is implemented as a client-side proxy. It works with any Web browser due to its architecture and allows annotating both remote and local documents. Specific texts within Web pages can be highlighted and annotated and those annotations are stored locally, which circumvents privacy concerns. Sharing annotations is possible via import and export functions.

A very promising project is Annotea ([Kahan]), a W3C[World Wide Web Consortium] LEAD[Live Early Adoption and Demonstration] project for enhancing the W3C collaboration environment with annotations. For editing and viewing the annotations, which are stored on special purpose servers, an own Web client is available (Amaya). However, there are also add-ons for existing browsers including Internet Explorer and Mozilla.

A major goal of Annotea is to re-use as much existing W3C technology as possible consequently, open standards like RDF, XPointer, XLink and HTTP are used extensively. This simplifies extending Annotea and interoperating with other annotation systems. Another interesting aspect of Annotea is that annotations are typed with types defined by the users, allowing classification of annotations into classes like *comment*, *erratum* etc.

While other approaches have a particular user interface included, Annotea is user interface independent. Clients can be implemented based on the standard protocols defined by the Annotea project.

Finally, privacy and scalability concerns are circumvented by using multiple decentral annotation servers instead of a single server. This both allows collaboration among multiple users or even user groups (unlike client-side storage) and at the same time assures that the groups using a server can keep their information private.

While annotation tools often are targetted at collaborative work, revisitation tools are usually single-user oriented. Privacy issues pose a major challenge when such information is used for collaboration, but especially small, limited groups where all participants know each other profit heavily from an integrative and collaborative approach to revisitation and annotation in the Web context. While challenging, finding a well-integrated solution for providing such services to a community may significantly change the way the Web is used. Obviously, such an approach should be based on and extend the models used for single-user revisitation and annotation tools.

1.2.6 Collaborative Web Usage

A good starting point to find out why a tool for collaborative *Web usage* is needed is *[Twidale]*. It draws from some findings on how conventional libraries are used by students - namely, often in a collaborative manner - and these findings can be transferred to World-Wide Web usage. One interesting idea in this work is that not only information, but also people are considered an important thing one can search for:

"We believe that browsing for people, their electronic representations or representations of their activities, is a neglected and important area." (*[Twidale]*)

For a digital library that allows collaboration, the authors propose the following communication aspects:

- direct information exchange between individuals: "do you know?"
- direct information exchange between an individual and a group: "does anyone know?"
- Searching for experts: "who might know?". This can be implemented by profile matching (see the coherence with chapter 1.2.3).
- *Coordinated searching*, which involves a lot of communication between participating users during the actual search.
- Making contacts. "For example, if a record is kept of books borrowed, or electronic documents inspected, then two users with overlapping 'browsing habits' might be put in contact. Alternatively, if the system maintains 'interest profiles' for many of its users, these could be grouped together using a clustering algorithm." (As proposed in chapter 1.2.3.)
- Personal recommendation: In this case, individuals are notified of the search results. Group recommendation is basically the same except that a whole group is notified. In *similar searches*, this activity is done automatically, by discovering people who may be interested in the information via heuristics like their browsing behavior and passing the information on to them (see serendipitous altruism... [#Def_SerendipitousAltruism]).

[Marais] define cooperative surfing as activity of a community of users who cooperatively and asynchronously build up knowledge structures relevant to their group. They discuss design options and describe their own approach Vistabar that supports this activity. The options given include *custom browser*, browser plug-in, applet, parasite and proxy. A parasite is defined as "an application that attaches itself to another executing application and is able to monitor and control it through a published API[Application Program(ming) Interface]." ([Marais]) These are analyzed according to the following criteria: control over browser, monitoring, persistent presence, own UI, UI integration and extensibility. In their discussion, the two most promising options were proxy and parasite, but as proxies lacked some features they required (lack of control because of caching, browser display cannot be driven etc.), the parasite approach was chosen. Their tool, for which they have coined the term browserware which stands for software components that are both aware of the browser and the user, supports features like a searchable index on all visited pages (based on the NI2 library which is also used by AltaVista), finding similar (related) pages, classifying pages, finding referring pages and associations to real world items via barcodes.

A feature that may be particularly interesting for determining which sections of a larger document a user is interested in is also explained: *zipping*. This is done by determining

the sections and subsections via their tags (H1, H2, etc.) and then allowing the user to collapse or expand those sections.

For cooperative surfing in the context of *[Marais]*, bookmarks and annotations are supported. An interesting feature concerning bookmarks is that it is possible to store unclassified bookmarks which are automatically classified by the system. Other users may then change the classification if it doesn't fit well.

A more recent, proxy-based approach is discussed in [Cabri]. In that work, synchronous browsing, which includes chat facilities and the like is the main center of attention. An architecture for a proxy-system that supports synchronous browsing is explained after a discussion on the different options: server-, client- or proxy-side. In fact, what is used is a combination of a proxy that also changes the documents it serves and applets that provide the client-side functionality (these are embedded into the original pages by the proxy). The features of the implemented system include usermanagement, caching pages, modifying pages, informing users which pages other users have retrieved and changing the colors of links that have been followed or that returned errors. An additional feature that may be interesting especially in an academic context is *master-slave browsing*, which allows one user to have all other users see the pages he selects. This may be also interesting for teams that want to watch each other's sessions simultanuously (of course, it would be a different feature as in this case, one would talk of *joining into a session*). Finally, images can be wrapped into applets so that they become sort of a shared blackboard, where users can point to areas within the image as well as painting into the image. The performance of the system is shown to be no hindrance to Web browsing.

A broad overview on collaborative Web usage is also given by [*Greenberg*]. One very interesting finding reported therein is that voice communication is very important for real time collaboration, but has not been implemented by most systems.

[Greenberg] then introduces GroupWeb. GroupWeb is implemented as an own Web browser, which allows some more features at the expense of forcing users to use another browser instead of the browser they are used to. In GroupWeb, master-slave browsing is also supported but here it is even possible to synchronize the scrolling of the page. Furthermore, telepointers allow participants to point to interesting parts of the pages currently displayed. Like in other approaches, group annotations are supported.

In *[Dieberger2000]*, *CoWeb*, a collaborative Web space is introduced. It allows people to change the content and create new pages easily. Furthermore, discussions are supported. An interesting feature is that access history is visualized so that users can easily find out when other users have been visiting a page. This increases the community awareness. On the other hand, the architecture - a single Web server - limits the scope of the system significantly.

As the objective of the present work is building an innovative tool for collaborative Web usage, the other approaches must be carefully examined and existing ideas must be integrated with approaches that have not previously been considered for collaborative Web usage. An important question to ask is "what is missing in those approaches?" The objective of finding a solution that integrates approaches - generalizing them - may lead to a system that either cannot be implemented or cannot be used, due to its complexity. Thus, a way must be found so that the integration simplifies instead of making things more complicated.

2 Relevant Concepts

In this section, various concepts that are relevant to an integrated approach to collaborative Web usage are introduced.

2.1 Collaboration

Collaboration is the process of multiple people or groups working together with a common goal. For example, a group of scientists working in the same field and sharing the results of their individual research do collaborate. While this could also be called *cooperation*, the relationship between people involved in collaboration is considered much closer. In particular, while cooperation may take place between competing parties, there's an atmosphere of trust and sharing information in a collaborative environment, and there is much more of a team spirit (*[Maxwell]*). Therefore, two competing companies may cooperate in the specification of a new standard that both are in need of - but this would not be called collaboration.

This implies an important relationship between the terms that shall be made explicit: collaboration can be seen as a more specific description of working together than cooperation. Instances of collaboration are usually instances of cooperation, but instances of cooperation are usually not instances of collaboration. Therefore, providing a means for collaboration includes support for cooperation as well.

While the difference between cooperation and collaboration is slight and the terms are used interchangeable in many contexts, the difference is important for collaborative Web usage, because the main aspect of working together in this context is sharing information in a very trustful manner. Thus, the attitude of people (or organizations) involved should allow sharing that information, and a system supporting collaborative Web usage may provide less information in an environment where people involved do not trust each other.

Therefore, the difference between cooperation and collaboration within such a system may become apparent by the access permissions granted to the cooperating or collaborating parties. Naturally, cooperating parties would have more restrictive permissions than collaborating parties.

The present work focusses on collaboration in the process of finding and dealing with information on the Web, as opposed to the creation of content for the Web. This collaborative process can be supported with means for efficient communication (see chapter 2.4), as well as storage and visualization of both the path that lead to useful information and the information itself (see chapter 2.3). While visualization is only done in a textual manner in the present work, graphical visualizations of the paths leading to useful information is quite an interesting field relevant to the present work that would have been adressed if more time had been available.

2.2 Communities

The groups of people that are involved in such collaboration are termed *communities* in this context. Communities can be created by users of the system, by privileged users (e.g., administrators) or by the system itself (automatically created communities). The people who belong to a community are called *members* and their status of belonging to the group is called *membership*. While the most obvious way of determining

membership is by explicitely joining or leaving, communities can also be formed automatically.

For example, if users have profiles including data about their interests, they can be matched into communities by matching these profiles. This can help bringing people with similar interests together. The profiles might also be deduced automatically, for example, by analyzing the pages that those users have retrieved (as described in chapter 1.2.3).

Another example are communities of visitors of Web pages. In a way, these communities exist even when they have no members. A person becomes a member of the community of current visitors of a Web page when he enters the page, and leaves the community when he leaves the page. However, he still is a member of the community of people who have visited that particular page in the past.

This leads to the temporal aspect of membership (*duration of membership*): in some communities, people quickly become members and leave after a short period of time, while with other communities, they remain members permanently once they have joined. Another temporal dimension is the *duration of existence of the community*: some communities may only exist for a short period of time while others last from the start of the system until the system is shut down permanently. In particular, some communities will cease to exist when they have no more members while others remain.

Finally, membership can be open to everybody or restricted. For example, the owner of a group (or moderator) may have to approve each new member. Another mode of restricted membership is approval of other members (either all, a certain percentage or at least one member).

2.3 Web Navigation

This section describes various aspects of navigating the Web.

2.3.1 Documents

When a spatial metaphor is used, documents in the Web are like places that can be visited. There are a few technical details specific to the current World Wide Web providing a basis for a conceptual understanding of documents on the Web: traditionally, a document is a file on the server's filesystem. This file may consist of various sections and is stored in a folder. Very often, files stored in the same folder also have content that is related. Finally, a Web site resides on a specific domain, and very often, the pages of a domain are also related.

Thus, from a more abstract perspective, the most obvious piece of information is a *document*: The document is usually displayed as a continuous piece of information (e.g., a page in browser, in which the user may scroll), may be stored as a file on a server or is retrieved from the server through a single request. Within such a document, there are *locations* (reached by scrolling, could be selected or highlighted - or pointed to via the mouse pointer) and particular *sections* (often having headlines or names, sometimes accessible through inline links). Documents are related in many ways to other documents. Such relationships between documents include:

- stored in the same (logical) folder on the server (as defined by its URI)
- stored on the same (logical) host (as defined by its URI)
- related via a hyperlink (source or target of that link)
- related via multiple hyperlinks (for example two documents that are link targets from the same source, see chapter 1.2.4)
- related by content (similar content, content of page A required to understand content of page B and the like)

Such relationships play an important role when Web navigation shall be understood because they allow viewing the data on various levels of abstraction. Sometimes it may be interesting to know exactly what location of a document most users spent most time on, while in other situations, the focus may be on how users navigate through many documents related to one topic to documents related to another topic.

Some of these relationships are technically difficult to analyze. For that reason, an approach based on technical simplicity (e.g., analyzing the URI string) may be more appropriate than trying to discover and model more complex and potentially more interesting relationships. However, human users may often have a good intuition about relationships that could hardly be discovered automatically. In a collaborative system, such intuition could be collected and used to enhance the experience for all users.

2.3.2 Following Links

As reported in chapter 1.2.1, the most common navigation action is following a link. In the common environment (at the time of this writing), where Web content is usually viewed on desktop computers, a *link is followed* by pointing to a marked area within the visual representation of the document, and clicking. The Web browser then usually replaces the current document with the document the link points to. As mentioned in the preceding section, this also implies a relationship between the two pages involved. With the current Web which is based on *HTML[HyperText Markup Language]* and therefore the relatively simple hyperlink model of HTML, that is actually all there is to say about links.

However, another finding presented in chapter 1.2.1 indicates that the unidirectionality of the HTML hyperlinks is rather unnatural: namely, the frequency of usage of the back button. The existence of the back button in every browser already indicates that moving backwards to the origin of a link is a very important action in Web navigation and thus needs to be modelled. The fact that the back button is one of the most frequently used navigation actions also indicates that users do have a concept of "moving backwards" on the Web, even if this concept is not a part of the underlying hyperlink model.

Another shortcoming of the HTML hyperlink model is that it does not explicitely define the action that the user agent is performing as a result of the user activating the link. While originally, the current page is simply replaced with the destination of the link, it may also be that the content of another frame or window is replaced, or a new window is opened, in which the target is displayed. Other possibilities are jumping to another section in the same document (possible in HTML, but not explicitely modelled) or adding the contents of the target in the current document at the location of the link. Furthermore, the user may choose to open a new window for the target as well as just storing the target to disk, or any other of the previously mentioned behaviors.

Even though better hyperlink models that contain such functionality do exist (for an example, see [XLINK]), these are currently not very broadly used on the Web, which

limits the usability of an application relying on these advanced models significantly.

Finally, a user may also choose to manually enter an URI that shall replace the currently displayed page (or be displayed in a new window). In this case, the new document is usually not related to the previously displayed document - however, such an action may also be seen as following a hyperlink.

2.3.3 Session History

Another concept that is somewhat related to findings in chapter 1.2.1 is that of a session history. From the fact that the recurrence rate has been very high in the experiments mentioned there, it can be deduced that the documents a user has visited are very important, and it may follow that the same applies to documents visited within a community of users with a common goal.

A user's *history* is the sequence of navigation actions the user has performed while browsing the Web. These navigation actions can be accumulated in sessions. There are a few *natural* attributes of sessions, including:

- start/end time and therefore duration
- entry point (first visited document)
- the visited documents

Furthermore, the user may add information to the session to make it more useful for later reuse and finding it among a large number of sessions:

- a name and/or description
- a type of session (e.g., searching for particular information, browsing to get an overview)

The actual history (*i.e.[id est]*, what the user did during a session) can be stored in many different ways and it seems that there is no unified approach that suits all needs perfectly. Five approaches shall be outlined here:

• Time-Oriented Model ("simple event logfiles"):

All actions (i.e., following a hyperlink, clicking the back button, opening a new window etc.) are stored sequentially in the order in which they are performed. This is the most simple and straightforward way of storing User Sessions. It requires no particular logic except capturing those actions with all their relevant parameters and storing them. An advantage of this approach is that no information is lost, as the user input is completely stored and can thus be completely reproduced. However, for most applications these logfiles will usually have to be converted into one of the following models because they contain too much information with too little structure. The underlying model is a simple list. This model could be considered the generic model for representing sessions but cannot be used itself for most applications.

• Display-Oriented Models:

In this model, the windows and/or frames which are used to display the content are the central element. Within such a window or frame, any of the other models could be used for storage. For example, some structure could be added to the time-oriented model by grouping the actions according to the locations where they take place (e.g., frames and windows). This model is quite useful for capturing parallel sessions, where the user uses multiple windows and/or frames at the same time. One way of displaying the data in this model is by sequence diagrams as they are defined by the *UML[Unified Modelling Language]*. Each window and/or frame is modeled as an object. Links can be modeled with method-calls either on the same window or pointing to another window. New windows can be opened (object construction) and closed (object destruction).

One way of representing this model is within some sort of matrix or optimized matrix (the resulting matrices are always very sparse, thus it makes sense to only store the elements that actually contain information). In such a matrix, the columns are the windows and/or frames and the rows can store pages, links or actions in a timed order. Two elements on the same row have happened concurrently, or represent a concurrent state (e.g., two pages being displayed at the same time in two different windows).

• Document-Orientated Models:

The document-oriented model puts the pages the user visits into a tree- or generic graph structure. Each new page is stored as the child of the page that it has been linked from. The hyperlinks in the document are the edges in the representation. While the nodes in this model are relatively simple (representation of the document, e.g., by its URI), the edges can get quite complex if no information shall get lost. For example, there may be different instances of hyperlinks in the source document pointing to the same target document, and it may be important to be able to distinguish those (of course, this problem exists in all approaches - but it is special in this case as such information is stored in the edges). Also, the specific action that is taken when a user uses a hyperlink may have to be stored (e.g., replace current document, open target in new window, save target to disk) and in many cases this may be very hard to model within a simple tree.

Furthermore, usage of the back button, manually entering URIs or using bookmarks or history - in other words: ways of replacing the current document with another document without using a hyperlink on that current document must be modelled somehow and this is not trivial with the given model. There are a lot of options for storing new windows, cycles and other behaviour common to browsing the Web, some of which would require giving up the tree structure. For example, if two nodes pointing to the same URI are considered identical, using the back button would create an edge to the parent node of the current node. Therefore, the document-orientated model is not even one model but actually a rather general class with a diversity of possible instances. An in-depth discussion of this subject is beyond the scope of this work.

Document-oriented models may provide a very good basis for an intuitive graphical representation of a user's history, as it is probably close to how users perceive their own browsing behavior.

• Link-Orientated Models:

As the edges in the document-oriented model may become quite "heavy", an alternative may be using the way a document is reached (e.g., hyperlinks) as nodes, and the actual documents as edges. That way, edges contain only little additional information (URI of the document should be sufficient) and the nodes can be quite complex. While this may result in a more "natural" graph (rich nodes, light edges), and solves a few problems (e.g., manually entering an URI or using a bookmark can be modeled nicely as a node to which the resulting document is attached as an edge), it cannot be used to represent the most interesting structures in the Web: documents that link to many other documents can become "hubs". Therefore, this model is probably not useful for most applications. However, it leads to another option where both documents and links are modelled as nodes:

• Document-Link Models:

The synthesis of the previous two models is a directed graph where both

documents and links (i.e., transitions between documents and events that cause documents to be displayed) are represented as nodes that are connected with simple edges. This approach has none of the limitations the previous two approaches had and could be used for visualizing the user history as well as analyzing how the Web is used. As the time-oriented model is sufficient for the present work and document-link models are much more useful with graphical visualizations that are not within the scope of this work, further work should develop actual models based on this approach.

For a more in-depth discussion of user sessions and browsing contexts see [Kraus].

The session history is always recorded passively, without user interaction. However, for privacy reasons the users should be given the opportunity to switch history logging on and off and feedback should be provided about the state of history recording. For information on whether this feature is implemented in current browsers, see appendix B.

A format that could be used for user sessions is *[LOGML]*, which is based on *[XGMML]*. However, this format does not provide means to capture the user actions and thus would have to be enhanced significantly for this purpose.

2.3.4 Bookmarks

While the session history is recorded passively, without user interaction - and thus, there will usually be a lot of useless information recorded - bookmarks (also known as favorites or hotlists) are actively created by the user when he has found a page he finds interesting and that he thinks he wants to revisit.

Aside of the location of the document that the bookmark represents, further information may be useful for later retrieval:

- title of the document
- thumbnail representation of the document
- date of bookmark storage
- date of last visit
- number of visits
- description, keywords, categorization

One problem that occurs in multi-user-environments is that of *identity*: with a single user, the identity of the bookmark is simply given by the document it represents. With multiple users, however, there may be different additional information, so that either some concept of ownership needs to be implemented, or multiple instances of bookmarks to the same document need to be stored (and the relationship between them somehow needs to be stored as well).

While bookmarks are usually stored separately from the history, having bookmarks that are connected to the history might provide some additional context which can be helpful. However, as this is further additional information making the bookmark much more specific, the problem of identity becomes even worse unless it is again defined by the document (that is two bookmarks pointing to the same document are considered equal).

2.4 Communication

In a system that supports collaborative Web usage, multiple types of communication can be thought of. The first important dimension to consider is asynchronous *vs. [versus]* synchronous communication. In *asynchronous communication*, the *recipient* receives the messages independently of the *sender*, possibly at a much later time. Sender and recipient need not be online simultanuously, and messages are stored persistently. Typical examples are mail, eMail, newsgroups and fax messages. A message on an answering machine is also a piece of asychronous communication.

With synchronous communication on the other hand, all the participants of the communication need to be present at the same time. Messages are received instantly and usually responded to quickly. A typical aspect of synchronous communication is that it is less structured than asynchronous communication, and the messages are usually much shorter. While asynchronous communication must be stored persistently by principle, most synchronous communication is not even suitable for being stored for later review due to its lack of structure. In fact, if such synchronous communication is stored persistently and made accessible to future recipients, it automatically becomes a form of asynchronous communication. Examples include face-to-face conversations, phone conversations or online chats.

Another important dimension is *moderated* vs. *unmoderated communication*. While the common form of communication is *unmoderated*, an intermediate *moderator* can improve the quality of the communication by filtering messages that are not appropriate for the given context. Such a moderator may be a human being that gets messages for review, but it could also be a software agent that filters messages, for example if they contain certain keywords. *Moderated synchronous communication* may have sufficient structure and quality to be stored persistently and thus be reused as a form of asynchronous communication.

Another important question concerning communication is whether it's one-to-self, oneto-one, one-to-many or many-to-many. For the present context, storing notes is also considered communication. That is the first case: *one-to-self*. These are messages that only the author of the message reads. While such communication is usually referred to as *notes*, considering this a special case of communication provides a good basis for integration of originally different things. A more typical form of communication is *oneto-one*, where two people communicate with each other. These two forms of communication can be considered non-public. Private chats or eMail are typical examples.

If there is one author and many recipients, with no or limited possibilities of the recipients to give the author feedback, that is called *one-to-many communication*. An example within the context of a system for collaborative Web usage are notes stored on Web pages, that are publicly visible. A more general example is the publishing of Web pages itself.

A typical example for *many-to-many communication* are mailing-lists or newsgroups. Within the given system, communication within communities will usually be of that nature.

Finally, and partly related, is the *scope of communication*. While in one-to-self and one-to-one, this is restricted by the type of communication, the information from one-to-many and many-to-many communications may be accessible to few or many

people. For example, an annotation on a document is usually an instance of one-tomany communication. However, it may be visible only to a certain community or to all visitors of the document. In this respect, one-to-self communication can be seen as a special case of one-to-many communication, where the scope is only the author himself.

2.5 Categorization

In a system for collaborative Web Usage, categorization plays an important role in many of the subsystems. A very good way to keep bookmarks usable is putting them into categories. If the number of communities exceeds a certain threshold, only categorization of communities will help the user find a community he is looking for (or finding out that community does not exist). Finally, if messages are stored persistently, communication will be much improved by allowing the user (automatically) putting the messages into folders, which are in fact again: categories.

A particular problem that has to be solved in a multi-user environment is that there may be a lot of categories, possibly too many for a single user to keep up with. Furthermore, often there are different ways of categorizing the same things - often more a matter of taste than something that can be decided once and for all. Thus, a mechanism is needed to reduce the cognitive overload with too many categories for a single user while still allowing every user to access every category if they need to. In particular, if different ways of categorization exist, it must be possible to have the coexist without confusing users.

A solution to this problem is keeping a general tree (or possibly a general graph) that includes all categories of all users, and user specific views that include only a subset of the general tree. If a user adds a category, he needs to decide where it belongs in this general tree (that is, which is the parent category of the new category). Thus, consistency is assured as it is not possible to add categories without awareness of the context (unfortunately, this does not prevent users from accidentally or intentionally putting categories where they do not belong). It may be useful to allow the same category having multiple parent categories (breaking up the tree structure into a more general graph).

This general tree may grow to any complexity. For each user, however, there is a subset of this general large category tree, that only includes those categories that the user is interested in.

From the perspective of datastructures, this means that in addition to the general tree, the user configurations need to be stored. The user specific tree configuration does not contain any categories - only whether or not a category from the main tree is displayed below a specific parent category. It is important, however, that it is not only possible to hide subtrees, but also paths. That way, it is possible to hide a complex structure while still providing access to a category anywhere within that structure.

Furthermore, the items stored under a given category C may be visible to its parent category D if C is hidden (inheritance of a category's items to its parent category). That way, all items are always available. However, hiding items with their categories must also be possible (this depends on the particular use case).

With such a special tree, additional actions are required, while in common trees, there are only three interesting actions: select an item, show children and hide children. For

the multi-user-tree, the following additional actions need to be defined:

- **Hide Node and its Subtree:** Hides a node (e.g., category) and all its ancestors from the view. If the edge is store (parent node and node), this can be used to hide a category in one place while keeping it below another category.
- Show all Nodes: This is the reverse action to the previous action. As hidden nodes cannot be selected, only their parent nodes can be selected and all their children be put back to view. Depending on the user interface implementation, a more convenient method could be some sort of popup menu that allows selection of the desired node from a list of all hidden nodes of a given parent node.
- Hide Node and inherit Children: This can be used to flatten a deep tree. The node itself is hidden and all its children are shown as children of the node's parent node. However, the *weight* of the parent node may be significantly decreased this way. One consequence of the availability of this action is that the tree should be designed as deep as possible, with only few children for each node. While flattening such a tree is very easy with this feature, making a flat tree deeper is not possible.
- **Shortcut Path:** While in the previous action, all children of the hidden node are added to the node's parent node, this only adds a specific child. If repeatedly done, this allows removing complexity significantly, making a dense and rich tree very sparse.
- Inherit / Hide Items of Invisible Categories: A distinction must be made between categories and the items that belong to these categories. If this distinction is made, it is possible for each node that is hidden, to either hide or include the items belonging to the category represented by that node. With shortcut paths, it is necessary to allow inheriting items over multiple levels.

For the usage of such a categorization in a system for collaborative Web usage, it may be useful to allow users using the view configuration of their fellows. That way, they can profit of the effort others have put into customizing their categories.

Furthermore, default profiles could be provided with communities, so that each community could have its own categories while still being compatible with both its members's categories as well as the global set of categories (of which the member's categories are a subset). That way, a user could choose between the personal profile of himself or one of his fellows, and a public profile of one of the communities he is a member of.

Future work may elaborate further on this, as researching this new approach to community-trees was not a priority of this thesis.

2.6 Privacy and Security Issues

As the system is intended to capture a lot of information of and about its users, privacy is a major concern. In this section, the problem is generally discussed without going too much into details or solutions of the problems introduced. Privacy and security form an own scientific discipline which lies beyond the scope of this work - the section is included to point out the relevance of this discipline to the present work.

While a maximum protection of privacy may be an important criterion for many users (see *[Pitkow]*), this conflicts with the intention of making the Web more personal and support collaborative Web usage. Thus, the challenge in this issue is balancing the protection of privacy with the display of personal information. One dimension of this is

how much data is available about each user to which other users. *[Terveen]* suggested letting the users progressively reveal more about themselves, while they get to know the fellow users better (this is common practice with dating services).

Another, but more fundamental, dimension is the architecture of the system, which has a major effect on the applicability of privacy concerns. If data is captured and stored on the clients alone, private data stays on private computers and as long as no one gets access to the computer, no privacy problem arises. This approach has been followed for instance by *[Laurent]*. However, collaboration can only take place if users exchange their data via other media (e.g., eMail or Web pages) - which is cumbersome in this approach. In fact, such a system does not support collaboration by itself, at all.

A better solution is capturing and storing the data at some place that is only accessible by the team involved in collaboration. That way, the team members can only access other team members' data. Of course, the team members must have a trusty relationship. In this scenario, privacy issues do arise - however, it is an environment which is relatively easy to control and find consensus in, about measures against misuse of the data. A disadvantage is that team members can only use the system within the given boundaries.

The most challenging architecture is a system that can be accessed from anywhere on the Internet. This does have some advantages: teams may connect from all over the world, users can use their accounts from all over the world - a lot more people use the system and thus a lot more information is available. Some possible features (e.g., collaborative filtering or synchronous communication with people on the same Web page) only make sense or even only are possible with a very large user base, which can only be attained in such an environment. However, privacy issues become a major concern with that architecture. Not only must it be secured well against hackers which may steal and misuse the data (which is much harder when the system resides behind a firewall). The intended usage is also problematic, as most users will not know anything about the other users.

In [Bellotti], a very useful design framework is given, which is based on *control* and *feedback. Users* should be able to control what information about them becomes available to which other users and when information is being captured, the users should be provided with feedback on this. A system for collaborative Web usage must implement mechanisms that allow its users to control all data that becomes available about them. To a certain extent, forcing a user to explicitely grant other users access rights already provides him with feedback about what others can find out about him. Further feedback (e.g., if someone actually views the available information) is probably not needed unless users forget about their own settings after some time.

This section illustrates that the architecture plays a major role when privacy and security concerns shall be discussed. In fact, there are many ways to build a system for collaborative Web usage, and depending on a chosen architecture, sets of features are possible or impossible. Therefore, the next section deals with possible architectures of which one is chosen. After that, a set of features for a prototype built on that architecture is discussed.

3 Possible System Architectures

This sections discusses the options for an architecture of the system. There are basically two logical units for which decisions have to be taken. The first logical unit is called *server*, as it is responsible for collecting, keeping and distributing the data required for collaboration. The major criterion such a server must satisfy is the ability to collect data on where on the Web a particular user is currently located. This also includes the ability to create a history of the user's action on the Web. Keeping and distributing the data is much simpler and much more common to servers, and thus needs less attention.

The second logical unit is termed *client*. Depending on the choice made for the server, there may be no particular criteria for the client - in fact, some of the server centric options require no particular client implementation at all. However, data can also be collected on the client - and it turns out that this is even much more useful. In that case, clients can implement the required server functionality which leads to peer-to-peer systems. However, peer-to-peer architectures are included in the server centric approaches as the implemented functionality is typical for servers.

If a client centric approach has been chosen, the major decision that must be taken is how that client is technically implemented. Among other things, the client must implement common browser functionality, and thus a few possibilities to achieve that are introduced.

A major design goal is to make using the system as easy, comfortable and unobstrusive to the user as possible. Furthermore, the current location of the user on the Web needs to be determined exactly. The current location is required for any functionality where users who concurrently browse the Web shall collaborate (e.g., synchronous communication with people on the same Web page or Web site).

As system architecture is much easier to understand with visual illustrations, most options are discussed based on deployment diagrams from the UML vocabulary. UML has been chosen because it is the de facto standard for expressing system architecture and the vocabulary is simple but still sufficient for the given purpose.

Some of the following approaches (except peer-to-peer and metabrowser) are also discussed in [Marais], [Cabri], [Pitkow], and [Srivastava].

3.1 Options from a Server Centric Perspective

Firstly, four options are introduced, which can be considered server centric. That is, a perspective is taken where data collection is seen from the server. This perspective has some implications on the solution which will be discussed at the appropriate place. A more client centric perspective is subject of the following section.

3.1.1 Web Server: The Source of Content

As all Web servers store access logfiles, which could be used to infer usage data as described in chapter 1.2.2, locating a server for the system right on a Web server comes to mind. This may also simplify storing, manipulating and including annotations to the documents, as they are easily accessible on the location where they are stored, a reason why some of the solutions introduced in chapter 1.2.5 follow this approach.

As figure 3.1.1 illustrates, in addition to the HTTP server the components required for the functionality of the collaboration system are installed on the Web server machine. No modifications are required on the machines of the users of the system.

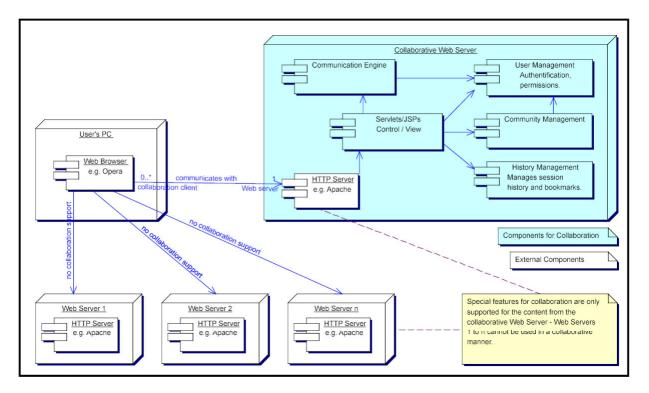


Figure 3.1.1: Illustration of Locating the Server at the Web Server

The major limitation of this approach is that it can only be used with a very limited part of the Web - namely the content that is served by the Web server where the system is installed. While this may be acceptable in certain environments (e.g., students participating in a lecture, where collaboration is only supposed to take place concerning the lecture materials stored on the server), it does not fit the decentral nature of the World Wide Web. Even in the environment given as example in the previous sentence, this limitation becomes apparent as soon as the lecture material links to pages on external servers.

One possible extension to this approach would be a system that can and will easily be installed on many different, possibly related Web servers. If such a system would reach a certain acceptance and be spread widely on the Web so that many servers accessed (e.g., Web servers of many Universities) do in fact support this kind of collaboration, the limitation would be overcome. However, it is not very probable that such acceptance is reached. Administration of Web servers already is a complex task, and adding such a system would probably be vetoed by most server administrators. This would be a Web server based approach enhanced with peer-to-peer services as discussed in chapter 3.1.3.

Finally, the data collected in logfiles may not be sufficiently exact concerning the current location of users on the Web. For example, if a user clicks the back button, he leaves the document he is currently visiting, without notification to the server. Thus, the server still treats the user as if he still was on that page (e.g., show the user as a current visitor, potentially send messages from a chat about that page to the user). Even worse: The previously viewed document is usually recovered from the browser's cache, so the server is not notified with the new location. This would prevent any sort of synchronous collaboration taking place on any of the documents (the original

document as well as the document reached by clicking the back button), and the problem occurs with documents cached at the browser as well as with documents cached at an intermediary proxy.

3.1.2 Proxy: Some Intermediary

In this approach, instead of having the components of the system on one Web server, they are located on a proxy server. This solution has also been used for annotation systems as described in chapter 1.2.5. It removes the major limitation of the previous approach because all documents retrieved through the proxy (that is all documents the user retrieve) are automatically included, not only those of a specific Web server.

The architecture looks quite similar to the previous approach as can be seen in figure 3.1.2.

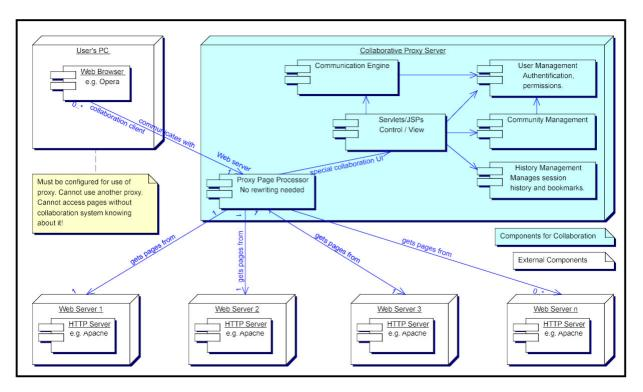


Figure 3.1.2: Illustration of Locating the Server at an Intermediary Proxy

While in the previous approach all users accessing the given Web server could take advantage of the installed system, in the proxy-based approach only those with access to the proxy could use the system. Whether or not this is an advantage depends on what the system shall be used for:

If collaboration shall take place among a group of people that accesses the Internet from a company behind a firewall, for example, and all the people who shall collaborate are behind that same firewall, the proxy can also be installed behind the firewall. That way, the users and their data are protected from access outside of the firewall, which is a major increase of privacy and security.

However, if people from different locations and networks need to collaborate, this may be a restriction. The system could be installed accessible from anywhere on the Internet, so theoretically, the problem could be solved. However, if some of the users are behind a firewall that allows accessing the Internet only via its own proxy, they cannot use the system at all. Another disadvantage of this approach is that the Web browsers of clients must be configured to use the proxy, and just like with Web servers, many of the events that may be interesting cannot be captured (e.g., usage of the back button). While there is no caching of documents on other proxies (if there are no additional intermediary proxies between the collaborative proxy and the client), the problem with browser caches remains and therefore, the current location of the user cannot be determined with sufficient accuracy.

3.1.3 Client: Peer-to-Peer

While in peer-to-peer systems, no dedicated server exists - and thus this option may be expected in the following section (chapter 3.2), it is located here because it deals with distributing the data and can be used as an extension to the previous two approaches. Furthermore, it is seen as the complementary of the independent server introduced in chapter 3.1.4.

In the peer-to-peer approach, the data is distributed among many nodes and each node only stores the data it is *responsible* for. In the diagram shown in figure 3.1.3, this is the data specific to a user - as the *peers* are the user's clients, located on the user's machines.

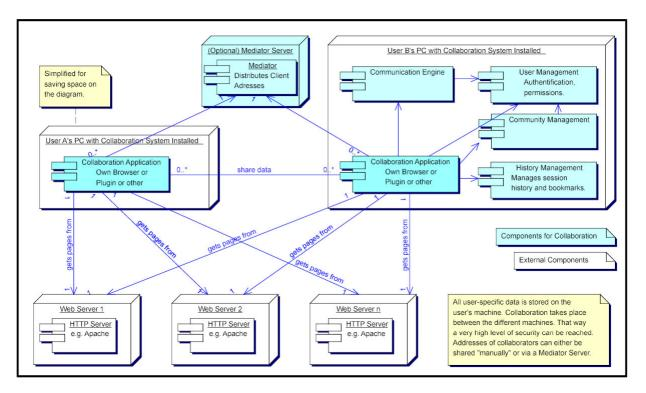


Figure 3.1.3: Illustration of a Peer-to-Peer Architecture

A similar architecture can also be used to overcome some of the problems of the previous approaches. For example, if many Web servers are enhanced with a system for collaboration, the collaboration systems may communicate and exchange data about the communities, users, and so on. If a user moves from one Web server, to another one, the systems may keep track with the user and thus assure continuity in sessions that exceed the boundaries of a single system.

If many proxies would interact in a peer-to-peer-like manner, they might be configured to pass firewall boundaries that users are not allowed to pass (e.g., the systems may communicate via HTTP, possibly through firewall-proxies). Each node could be responsible for the users accessing the Internet via that node, and that way, users from different domains may collaborate.

In summary, the peer-to-peer architecture can be used on different levels, enhancing approaches that are very limited otherwise.

One disadvantage is that such a system is much more complex than centralized systems. For example, if there are only systems installed at the clients, these systems somehow need to find out about their peers. One way of achieving this - which may also be interesting from the privacy and security perspective - is only allowing access to and from other systems that the user has explicitly given to the system. For example, a user A might enter the IP adress of a peer system (of user B). User B then gets notified and has to grant access permissions to A.

A more comfortable solution is having a mediator server that all clients register with, as shown in figure 3.1.3. Clients only need to know the mediator server and can then provide the user with information about all other users registered with the same mediator server. This improved comfort comes at the price of less secured privacy because the mediator server may store information about its users. Even if that information is just that a collaborative system is installed on the given client, special care must be taken that no private data is stolen from the client itself.

If such specialties are taken into account, peer-to-peer systems may however be the best solution to ensure privacy. No personal data needs to be stored on central servers, and the data may only be sent to other systems when the user explicitely allows sending the data. If it was not for time constraints concerning the implementation, this would be the preferred option from the server perspective. For pragmatic reasons, the architecture is based on the much simpler solution: a single independent server.

3.1.4 Independent Server

The option complementary to the peer-to-peer solution is an independent server. Such an independent server centrally collects, stores and distributes all data relevant to the system. As such, it may be a major concern to people worrying about their privacy. However, the independent server is much easier to implement and has none of the disadvantages given for implementations on proxies or Web servers, except possibly the problem mentioned with firewalls in chapter *3.1.2*.

The basic idea of that architecture is illustrated in figure 3.1.4, and close inspection of that diagram also shows the major limitation of that approach: an independent server on its own has no means of collecting Web usage data. While with proxies and Web servers, the data is accessible at the server itself, an independent server is dependent upon a component that feeds it with data on the current location and/or history of its users.

This again illustrates how the independent server is on the same abstract level as the peer-to-peer solution, which is more general than Web server and proxy based approaches. The independent server could get its usage data from modified Web servers or proxy servers. The actual system would then reside on the independent server, while the modifications on Web or proxy servers are minimal (e.g., letting the independent server access the logfiles).

The preferred solution - due to the restrictions in Web server and proxy based

approaches, however, is that already shown in figure 3.1.4: a component residing on the client, which collects the data and sends it to the server. While this answers the question, who is responsible for collecting, storing and distributing the data (the independent server), a new question needs to be handled: how is this data collected on the client. This is the subject of the next section.

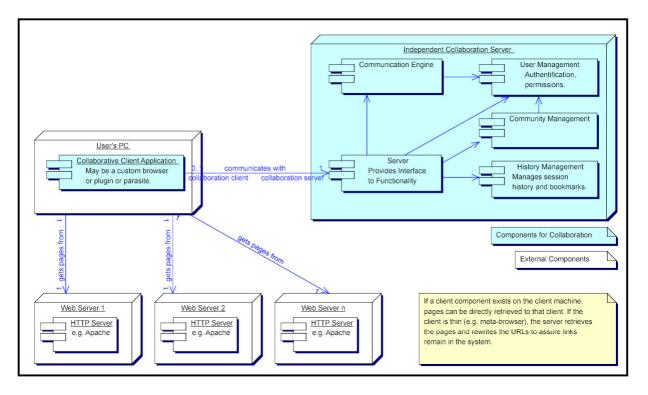


Figure 3.1.4: Illustration of the Architecture with an Independent Server

3.2 Options from a Client Centric Perspective

If data is not collected on a Web server or proxy, it somehow needs to be collected on the client. Four options of how this can be achieved are discussed in this section.

3.2.1 Custom Browser Implementation

A custom browser implementation would be the solution with the best possibilities of capturing data and integrating the various aspects of collaboration. The browser could communicate with an independent server as shown in figure 3.1.4, or implement a peer-to-peer communication model as shown in figure 3.1.3. All features could be provided under an integrated user interface tailored specifically to the purpose of collaborative browsing on the Internet.

A very obvious disadvantage for the users, however, is that they have to install a new piece of software (which may not even be possible in certain environments) and they also have to learn using that new software. If they have a favorite Web browser, they are unlikely to change their habits and use a new system instead.

Furthermore, implementing a custom browser is a very complex and challenging task, which is way beyond the scope of the present work. Rendering HTML is a very complex task already, let alone handling of scripting languages, style sheets and providing an interface for commonly used plugins. Furthermore, the Web is a very quickly evolving technology, and thus a custom browser would have to be updated regularly to keep up

with these changes. Even though external components could be used implementing some of the features, a complete browser still requires a lot more time than is available (and some of these components are quite expensive).

3.2.2 Plugin for Existing Browser

The implementation effort is significantly reduced by only implementing the additional functionality the collaborative system requires as a browser plugin. This also solves the problem that users would have to learn a new interface.

One disadvantage of the previous approach remains, however: installation on the client is required, and this may not be possible in certain environments. Furthermore, browser-plugins are usually just for enhancing the types of media that can be viewed with the browser. A system for collaborative Web browsing may require access to the browser which the plugin interfaces do not support (e.g., persistence over multiple documents).

3.2.3 Parasite to an Existing Browser

One very interesting option has been used by [Marais] (see chapter 1.2.6). The idea is accessing a browser (e.g., Netscape or Internet Explorer) via a published API. This provides more control than using a plugin, and it is much easier to keep a persistent state over various sessions. Basically, the browser could be used for rendering the HTML pages and the collaborative features could be implemented by the parasite.

One major problem with this approach, however, is that such an API must be supported both by the operating system and browser implementation. While such an API is available under recent versions of Windows, it is proprietary and may change in future versions of the operating system. Furthermore, restriction to the Windows platform is not acceptable because in the academic environment where the system is tested, Linux is much more common. Therefore, this option is also cancelled.

3.3 Selected Architecture: Meta-Browser as Web Application with Independent Server

A new approach is needed, as all the previous options are either incomplete or fail to meet the criteria: ease and comfort for the users of the system and exactly determining the current location of the user in the Web. This approach will be described much more in detail, including some specific technical issues, because the approach implies some (technical) questions which must be answered before the approach can be accepted as the preferred solution.

The idea is to implement the user interface of a Web browser in HTML and JavaScript on top of any common Web browser, the Web pages making up the user interface being served as a Web application by an independent collaboration server. Thus, the user can use his favorite browser and needs not install any additional software. However, as the HTML user interface replaces the user interface of the Web browser, all browsing events can be captured. The user can easily choose between tracked sessions and non-tracked sessions by simply opening a new ("clean") browser window for non-tracked sessions.

To start a tracked session, the user only needs to open a start-page, which can easily

be bookmarked. This start-page is served by the collaboration server which also acts as proxy for the content relevant to collaboration. After logging in (which is required for the collaboration features), the system is started by opening a new browser window and loading a special frameset that mimics a browser's user interface, as described below.

The architecture of such a system is shown in figure 3.3 (1). Note that the proxyserver component is called *page processor* in the system, as its main responsibility is processing the documents (it also retrieves and forwards them, just like a proxy, but this is not what makes this component special).

By using HTTP as communication protocol between client (meta-browser) and server, there are also no problems with firewalls. Even if HTTP proxies are located between the Web browser and the system server, no problems are to be expected as the whole Web application is served via standard HTTP - just like any other set of Web pages. If a user decides that he will use the system as default, he can use the system's start-page as the browser's home page. While common usage of the system does not require any browser configuration, setting a new home page can be seen as configuration effort - but it is simple and optional.

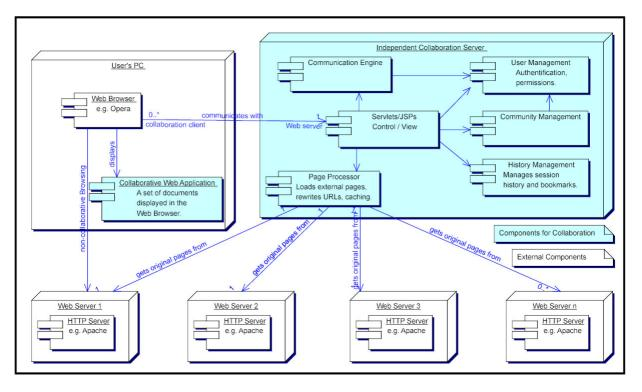


Figure 3.3 (1): Illustration of the Meta-Browser Architecture

The presentation required for browsing is simply a browser window without any navigation controls containing three frames. The upper, fixed size frame contains a combination of HTML and JavaScript to model the navigation user interface of the Web browser. This will be referred to as *navigation frame*. It includes: a textfield for entering URIs, back and forward buttons, a button for opening new windows and bookmark controls (adding bookmarks, opening bookmarks etc.) and controls specific to the system for collaborative Web usage (e.g., for organizing communities, accessing communication features and logging off). The center frame contains the actual content of the Web pages viewed by the user. It is referred to as *content frame* and may contain any number of sub-frames, depending on the actual Web content. The content frame is equivalent to the area of a normal browser, which is used to display the Web

documents. Finally, there is an *orientation frame* in the lower part of the window. An example of what such a meta-browser may look like is given in figure 3.3 (2).

When the user clicks on a link in a document, instead of directly sending the request to the original server, a little JavaScript method is called which does the following:

- 1. Update the location textfield in the navigation frame (where the URI of the currently displayed document is shown).
- 2. Send a request to the independent collaboration server, with the URI of the requested document as parameter.
- 3. The collaboration server, acting as a proxy forwards the request to the original server.
- 4. Unlike a common proxy, the collaboration server modifies the response from the original server so that all links will behave as required (not get the contents from the original server, but update the location textfield, send request to collaboration server etc.) This is called *URI rewriting*, and by doing this, the client needs not be configured to use the proxy. Instead, the proxy is used for a specific frame (or window) from the moment the first processed page is displayed at the client (which happens at the startup of the system) and until the first non-processed page is shown.
- 5. The (modified) response is displayed in the content frame or one of its subframes.

🚯 teamXweb-Browser ALPHA 5 (TWBrowserC1)
Google Navigation Frame
Google [™] Content Frame
Web Bilder Groups Verzeichnis
Google-Suche Auf gut Glückl · Erweiterte Suche · Einstellungen · Sprach-Tools Suche: O Das Web O Seiten auf Deutsch O Seiten aus Deutschland
Neul Testen Sie <u>Googles do-it-yourself Werbeprogramm</u> . Jetzt auf Deutsch und in sechs Währungen erhältlich.
Suchtipps - Werbung - Google Toolbar - Alles über Google - Google.com [English]
©2002 Google - Suchen auf 2,469,940,685 Web-Seiten
Statistik zu dieser Seite bezogen auf den Benutzer <i>david</i> - zum Ansehen diesen Frame vergrössern! (Auf wen sich die Statistik beziehen soll kann mit Statistik zu wem? weiter unten eingestellt werden)
Statistik zu wem? david (Du collect) Bei der Benutzung von teamXweb werden Daten aufgezeichnet. Infos zur Privatsphäre.

This behavior is transparent to the underlying Web browser and its user.

Figure 3.3 (2): Screenshot of the Meta-Browser within a Browser (Opera)

To allow the user opening the link in a new window, an icon displaying a window can be added behind the actual link. When the user clicks on the icon, an new systemwindow is opened, displaying the requested document in its content frame. Another option that may work with some browsers is modifying the popup menues via JavaScript.

This solution has another major advantage: only the linked HTML-files go through the page processor, reducing server-load by using a more distributed approach (unlike a custom proxy-server implementation which might run into performance problems). The URIs of resources like images and sound files are not rewritten and thus directly loaded from the original server. However, with the same architecture, features like blackboard capabilities for images could be implemented by extending the page processor so that it handles tags to provide blackboard capabilities as it was done in [Cabri].

Obviously, special care must be taken when pages with frames are displayed. For example, a page that should be displayed in a subframe cannot be handled by simply putting it into the content frame because that would destroy the frameset. Also, links in the content that close the frameset by using "_top" would destroy the navigation frame, if the target was simply forwarded. If new windows are opened, they must be wrapped into our system so that tracking does not break. However, this approach also allows bookmarking any state of such a frameset, which is a major advantage compared to browser's bookmark capabilities. Furthermore, while framesets usually have a single title for all states, the system allows changing the title while browsing within the frameset (e.g., the original title plus the name of the hyperlink the user clicked on).

The major limitation of this architecture is that not all Web pages are suitable for being modified in the required manner. In particular, Web pages using JavaScript, Java, Flash or other non-HTML based approaches for navigation. While with JavaScript - at least in theory - rewriting the relevant URIs and parts of the JavaScript code may be possible, the binary formats of Java and Flash make this more or less impossible. As the system is targeted to an academic environment, where such navigations are expected to be less common than in the commercial parts of the Web, this shortcoming is considered to be outweighed by the advantages.

Another open but less serious problem is how links from external sources (newsgroup articles, eMail) are handled. If the user copies the URI into the location field, it works - if the user directly clicks on the link, it does not work. For this, drag and drop of hyperlinks would be a desirable feature. Even better would be integrating a newsreader and eMail-client into the system - but that is beyond the scope of the present work.

A very detailed description of the implementation of this architecture is subject of appendix A.4.

4 Features for a Prototype

In this section, the features of a system called *teamXweb* are described. *teamXweb* is a prototype that is used in experiments to find out about the usability and usage of a system to support collaborative usage of the Web. These features were originally defined in previous work (*[Wagner2002]*), this updated section describes the actual implementation.

The original name of the prototype was *TeamWeb*, but a search for the term *TeamWeb* on Google [http://www.google.de] returns about 5,000 pages. With the keywords *TeamWeb*, *Web*, usage and cooperative respectively collaborative still 7 respectively 12 hits are returned, three of the latter sample are pages of the original project's Website, though. The other hits link to organization's Web teams that are responsible for the organization's Web presence, independent Web design companies, Web sites about Web design. NetObjects has an architecture called *NetObjects TeamWeb*TM which is used to support collaborative creation of Web sites [*NetObjects*].

Thus, the name has been changed to *teamXweb*, the X indicating that this is meant as the cross-product of team and Web. The new name seems to be unique - at least a search on Google [http://www.google.de] returns no results, which is a very reliable indicator that the term is not used at all, anywhere on the Web. The pronounciation remains the same, however - the X is silent...

4.1 Communities

The key concept for *teamXweb* are communities. The term *community* has been chosen instead of *group* to point out the broader sense in which the term can be used. A more in depth discussion of communities was subject of chapter 2.2. In the prototype, communities are implemented as simple groups of people, and thus the term is used interchangeably in this section.

Communities are sets of people, for instance a team working on a particular project. Such groups can be created by users, and other users can join or leave the group at any time. For enhanced security and comfort *secret groups* are added, which can only be joined if their name is known and are not displayed in the community overview. Furthermore, it is possible to *close groups* (i.e., make it impossible to join or leave the group for all users). However, the community may still be visible to others. Finally, *subgroups* are only visible to members of their parent groups. This allows a sort of hierarchy, and in conjunction with the closed groups, a certain flexibility to partition the user base, which is also a useful feature for the experiment.

Another type of community in the prototype are Web site respectively Web page related communities. Such communities exist for each Web site and Web page, and users automatically join and leave these communities when they enter or leave the Web site or Web page in question. Using communities for this also allows using all the features available to communities for Web sites and Web pages - in particular communication (see also chapter 4.4) and community statistics (i.e., who is currently a member, who was a member before, see also chapter 4.5). This is one of the positive aspects of integration in the system.

To support collaboration between community members while at the same time providing a high security for each user's privacy, users can give permissions to each community. This gives them *control* as it has been discussed in chapter 2.6. As default,

none of these permissions are set. It may be useful to allow users changing this default, or - if the rights management gets more complex - choose among different presets for different security levels.

In the prototype, there are user profiles where users can give information about themselves. While users can choose login names that are completely unrelated to their real name and thus have a certain level of anonymity, the atmosphere can be made more personal by using those profiles. However, whether other community members may see that profile or not is the first permission that must explicitly set for each community the user is a member of.

The second permission is whether or not other members may see the user's bookmarks that are described in more detail in chapter 4.3. In the bookmarks window, the user can select each community he is a member of, and all bookmarks of all community members that have given that permission will be merged. It is also possible to view the bookmarks of an individual member of a community that has given that permission. In the first prototype, this applies to all bookmarks. However, this is considered a major limitation and in future versions, it should be possible to assign this permission per bookmark category. Thus, users can make their bookmarks available to different communities according to the communities' interests and according to the user's feeling of which bookmarks he wants to keep private and which he wants to be public.

The same applies to the *user sessions* in the *session history* (explained in chapter 4.2), which is the third permission that can be set. As all of the *navigation behavior* of a user is captured in his *session history*, this is the most sensitive information. Only allowing users to set this permission for all *user sessions*, or none is an even more severe limitation than with bookmarks. However, the prototype had to be as simple as possible and in the testbed of the experiment, the user base is small enough and users are aware enough that this issue can be accepted. Furthermore, it could be worked around by using different users for different browsing tasks.

4.2 Session History

The session history is the list of all user sessions, ordered as a sequence in time. Each user session consists of a list of navigation events and browsing states for each window that has been opened during the session. The browsing states are usually equivalent to the URIs of the viewed pages. However, with framesets this simple approach is insufficient: in that case, a browsing state refers to the URIs in all the frames of the window, and if a single URI (i.e., document) changes, it is a new browsing state. Navigation events are the events with which each browsing state is entered and left. The following navigation events are available in and captured by the system:

Navigation Event	Description
Window opened	When the user opens a new window. In most window's lists of <i>navigation events</i> , this is the first entry. This event can only occur when entering a state.
<i>Link</i> followed	Whenever a user clicks on a hyperlink of a web page.
Form filled	Some sites (for instance, search-engines) use forms so that the user can enter information. When the user fills such a form and then sends it, some sort of reply will be sent. The process of filling a form, sending it and receiving the result is refered to by this Navigation Event.
URI entered	When the user manually enters a new URI and retrieves the document referred to by that URI.
Back	When the user clicks on the <i>back button</i> to fetch the previously viewed page.
Forward	When the user clicks on the <i>forward button</i> to fetch the page after the currently viewed page. As mentioned before, the history (<i>user session</i>) consists of a list of states and actions ordered in time. The problem of users going back and forth and branching to new links is irrelavant in this approach. As an advanced feature, the graph structure of the <i>user session</i> could be presented to the user for an improved history navigation. Besides implementation costs it must be noted, however, that many user's may have problems dealing with that complexity.
Home	When the user clicks on the <i>home button</i> to go to the first state in the list of the current window in the current session. The session can be repeated by clicking home followed by a number of clicks on forward.
History State restored	When the user restores a <i>browsing state</i> while browsing a <i>user session</i> .
Bookmark restored	When the user restores a <i>browsing state</i> by using a bookmark.
Window closed	When the user closes a window. This event can only occur when leaving a state.

Table 4.2: Navigation events captured by teamXweb

A useful feature could be management of the individual *user sessions*: each session could have a name, description and attributes like keywords to facilitate finding previous user sessions. A hierarchial categorization of the *user sessions* may also be useful. This feature becomes particularly interesting in the context of communities, as described in chapter 4.1, because a categorization may facilitate offering some *user sessions* to other community members, while others are kept private or open to another community. Due to time constraints, this could not be implemented in the

prototype.

The user interface for the history is implemented as follows (see also figure 4.2):

The history is divided by the individual user sessions. A particular user session is chosen by first requesting a list of sessions for either the current user or one of the communities the user is a member of (default: the current user). The user can select the party of which the user sessions shall be displayed from two comboboxes at the top (row) frame. The first combobox contains the user himself as the first entry, followed by a list of the communities the user is a member of (not site-communities, possibly that can be added later as "special feature"). The second combobox depends on the first combobox and has "all" as the first entry, followed by a list of the user allows requesting such information). If the user himself is chosen from the communities combobox, or if the selected community does not allow viewing its users, the second combobox only contains the entry "all".

ommunity: TG Betatester			Pe	erson : Alle Mitglieder -		
13:20:37 13:27:44 Anzeigen	 Datum:	Datum: 20-03-2002 (Mi)				
13:16:14 13:17:01 Anzeigen	Anfangszeit	: 11:10	11:10:51			
13:05:56 13:16:00 <u>Anzeigen</u>	Endzeit:	11:21	11:21:20			
11-12-2001 (Dienstag)	Einstiegspu	instiegspunkt: http://www.pms.informatik.uni-muenchen.de/lehre/projekt-diplom-arbeit/				
13:21:05 13:55:02 <u>Anzeigen</u>			navigation-track/doc/history.shtml			
09-05-2002 (Donnerstag)	Browser:	Browser: Mozilla/5.0 (compatible; Konqueror/2.2.2; Linux)				
12:10:37 12:11:37 Anzeigen	TWBrowser					
20-03-2002 (Mittwoch)		11:21:20	tan	Trading the Neulastian Debaular of Web	Anzeigen	
11:10:51 11:21:20 Anzeigen		null	Communities A http://www.pms.informatik.uni-muenchen.de/ B		<u>Anzeigen</u> <u>Als</u> <u>Bookmark</u> speichern	
10-12-2001 (Montag)						
11:27:37 11:31:40 Anzeigen				projectThesis.shtml	beienem	
08-05-2002 (Mittwoch)	11:19:39		teredURL Communities (Table_NavigationEvents) Als http://www.pms.informatik.uni-muenchen.de/ Booki lehre/projekt-diplom-arbeit/navigation-track/doc/ speic		<u>Anzeigen</u>	
10:15:53 10:28:17 Anzeigen	followedLink	enteredURI			Als Bookmark	
10-12-2001 (Montag)					lehre/projekt-diplom-arbeit/navigation-tra	
00:05:34 00:10:46 Anzeigen				projectThesis.shtml#Table_NavigationEvents		
09-12-2001 (Sonntag)	11:19:31 followedLink	11:19:39 followedLin		Tracking the Navigation Behavior of Web Communities (tablesIndex)	Anzeigen Als	
23:59:21 00:04:12 Anzeigen				http://www.pms.informatik.uni-muenchen.de/ lehre/projekt-diplom-arbeit/navigation-track/doc/	Bookmark speichern	
23:14:12 23:18:58 Anzeigen				projectThesis.shtml#tablesIndex	speichern	
28-01-2002 (Montag)	11:19:17	11:19:31		Tracking the Navigation Behavior of Web	<u>Anzeigen</u>	
11:35:52 12:35:06 Anzeigen	back	followedLin	<	Communities (Toyoda) http://www.pms.informatik.uni-muenchen.de/	<u>Als</u> Bookmark	

Figure 4.2: Screenshot of the teamXweb Session History

Whenever the community-combobox is being changed, the person-combobox is set to the first entry. Whenever the person-combobox is changed (i.e., also when the user has changed the community-combobox), the table with the user sessions is updated to the current selection. The table with the user sessions is displayed in the bottom-left frame. The first entry is the "current session", if available in the current community/person-selection. The following entries are a list of all sessions, in reverse order (last session first), with start-time and end-time and a link that shows the contents of the UserSession in the bottom-right frame. Whenever a user session is selected, both the list of user-sessions and the contents of the currently selected user session are reloaded. The list of user-sessions (an HTML-table) has the currently selected user-session highlighted. The highlighting and accessing of user-sessions works with the indices of the user-sessions. Care must be taken with lists of usersessions of communities, which are generated by accumulating all the community's user's lists (Community requires a method getUserSessions()).

The selected user session is displayed in the bottom-right frame. On top, the start- and end-time is given, if available. The rest of the page is a reverse-order list of the states in the user session. In the first version, the states are represented simply by the URIs and titles of the pages, plus the time of visit. In a later version, additional information can be made available (e.g., framesets with names, open windows etc.) When a state of a session is selected, that state is restored in the content frame of the window from which the history has been opened.

4.3 Bookmarks

This section describes the bookmarks in *teamXweb* and there are two important relations to mention between bookmarks and the session history: first, user sessions are obviously captured passively while the user browses, unlike bookmarks which must explicitly be set by the user. Second, bookmarks are also *browsing states*. This latter relation is important because it justifies that the Browsing States of the session history need not be editable in any way, as this can be done by adding them as bookmarks and then editing the bookmark.

Community: david (aktueller Benutzer)		
ookmarks exportieren 21:18:10) java.awt.Applet (from: Java 2 Platform	
Name:	Die API-Dokumentation zur Klasse java.aw	vt.Applet. <u>Übernehmen</u>
Kategorie hinzufügen classFran	ne Applet (Java 2 Platform SE v1.4.0) http://java.sun.com/j2se/1.4/docs/api/jav	a/applet/Applet.html
lava (6) Related Projects (1)	istFrame Overview (Java 2 Platform SE v1.4.0) http://java.sun.com/j2se/1.4/docs/api/ove	erview-frame.html
Fehlerseiten (3) Image: selected conferences Image: selected conferences Related Conferences (5) Image: selected conferences Image: selected conferences	rame java.applet(Java 2 Platform SE v1.4.0) http://java.sun.com/j2se/1.4/docs/api/jav frame.html	a/applet/package-
Software Tools (1) 13:12:23 KML (2) JNFILED (4)	Purple Sunshine Productions	<u>Anzeigen</u> <u>Auswählen</u> Übernehmen
ava-API (3)	Purple Sunshine Productions http://www.purple-sunshine.de/index.shtm	nl
Ausgewählte Kategorie 12:14:59	Java 2 Platform SE v1.4.0 (Übersicht)	<u>Anzeigen</u>
	Die javadoc-API des J2SDK 1.4.0. Alle Pack Klassen - die Übersicht halt.	kages, alle <u>Übernehmen</u>
löschen 12:14:59	Die javadoc-API des J2SDK 1.4.0. Alle Pack Klassen - die Übersicht halt.	kages, alle

Figure 4.3: Screenshot of the teamXweb Bookmarks

This implies that bookmarks can not only be set from the current page, as in most browsers, but also from the session history view. While browsing the session history, users may find certain entries especially interesting and put those entries to the bookmarks. Or he may feel the need to extract a certain Browser State from the session to add additional information - which is only possible with bookmarks.

Which is the major difference between a bookmark and a Browser State: bookmarks are editable. Just like *user sessions*, bookmarks can have names, descriptions further attributes, like keywords and be put into a hierarchy of categories. Thus, while bookmarks point to the same information in the Web as Browser States, they are more closely related to *user sessions* in terms of how the user can archive them. Bookmarks

are the smallest editable piece of information in the bookmarks section and *user* sessions are the smallest editable piece of information in the session history.

Finally, as bookmarks are equivalent to *browsing states*, they can also capture different states of the same frameset. This distinguishes the bookmarks of *teamXweb* significantly from the bookmarks in most Web browsers, as they usually only store the starting page as bookmark. This feature is particularly useful with documentations like the Java API which rely on a frameset for comfortable navigation.

The user interface for bookmarks is quite similar to the user interface for the history, as figure 4.3 illustrates. Notice that states of framesets can also be stored as bookmarks (java.awt.Applet in the Java API in the given example). While in the history screenshot (figure 4.2), a community had been selected (*TG Betatester*) and the history of all its members was shown (*Alle Mitglieder*), in the bookmarks screenshot the scope was set to the current user: *david (aktueller Benutzer)*.

4.4 Communication

While sharing bookmarks and history are key components to a system that shall support collaborative Web usage, they need to be complemented by support of the most important aspect of collaboration: communication. One objective of the project is to create a well-integrated platform for collaborative Web usage, and thus the system also provides communication features.

As discussed in chapter 2.4, there are two dimensions of communication in the context of *teamXweb*: asynchronous vs. synchronous communication, and the target of communication. While synchronous communication (e.g., chat) is a very interesting feature when the system is used heavily and frequently by a large user base, synchronous communication is beyond the scope of the present work. Thus, only asynchronous communication is implemented.

Users can send other users private notes, similar to eMail. The advantage of providing an alternative to eMail is mainly that the whole system is more integrated that way. However, in the long run it makes sense to integrate *teamXweb*'s messaging system with eMail so that users can choose which system to use without a break in the user interface.

Communities are another target of communication, which makes communities a sort of message-board at the same time. The same discussion as before with eMail applies here with the relevant well-established communication services for communities: mailing-lists and newsgroups. However, the tight integration into *teamXweb* is even more important here than in user to user communication, and the integration of communication justifies the integration of user to user communication even more.

A long-term goal may be providing a proprietary interface to these services that is well-integrated into *teamXweb*, but using the open, well-known and well-accepted standards below the surface.

Last but most important, notes can be left on Web sites and pages. This way, pages can be annotated and at the same time, a discussion about the content of the page can be held. When a user leaves a note on a Web site or page, he can choose to whom this note is visible: either it is a private note that only the user can see, or the note is visible to one of the communities he is a member of, or it is a public note that is visible to all users of the system.

A major achievement of *teamXweb* concerning integration is illustrated by figure 4.4. This is the central overview of everything that has to do with communication. With this overview, the user can find out about messages he has sent or received as well as the communication within communities. Finally, even the annotations made on Web sites or Web pages are available in this view.

While the natural places to find out about these latter forms of communication are the communities respectively Web sites or Web pages where the communication took place, this gives a quick overview. A user no longer has to browse to a specific Web page to find out there are no new messages. Instead, he can see all Web sites and pages with new messages (or: with any messages at all) in a quick overview.

[1	igene Notizen] [Community			
Beschreibung	(neu / gesamt))		
amXweb-Notizen an r				
elbst verfasste Notize	ו <u>(-/19)</u>			
	igene Notizen] [Community	y-Notizen] <mark>[Domain-Noti</mark>	zen] [Seiten-Notizen]	
Community	(neu / gesamt)			
pteam12	(0/1)			
Bast Community	(0/0)			
G Betatester	(0/0)			
TGXML] Voice team	(0/0)			
G HS i18n and l10n	(0/2)			
estcommunity	(0/1)			
G Programmierpraktiki				
eamWeb DevGroup	(0/0)			
TGXML] APRIL team	(0/0)			
G XML-Praktikum	(0/0)			
Domain		(neu / gesamt)	zenj <u>(Seiten-Notizen</u> j	
ttp://ultimage.net/	TG XML-Praktikum	<u>(0/2)</u>		
ttp://www.google.de/	private Notiz	<u>(0/1)</u>		
	TG HS i18n and l10n	<u>(0/1)</u>		
	öffentliche Notiz	(0/1)		
			zen] [Seiten-Notizen]	
Ľ	igene Notizen] [Communiti URL der Seite	- y-Nötizen] (Domain-Noti	ren] [Seiten-Notizen] Sichtbar für	
	URL der Seite			
ttp://teamXweb.com/1	URL der Seite eamXweb/manual/tute		Sichtbar für	gesamt
ttp://teamXweb.com/1 ttp://www.fh-wedel.de	URL der Seite eamXweb/manual/tute		Sichtbar für öffentliche Notiz	gesamt) (0/1)
ttp://teamXweb.com/i ttp://www.fh-wedel.de	URL der Seite eamXweb/manual/tute		Sichtbar für öffentliche Notiz öffentliche Notiz	gesamt) (0/1) (0/1)
ttp://teamXweb.com/1 ttp://www.fh-wedel.de ttp://www.google.de/	URL der Seite eamXweb/manual/tute		Sichtbar für öffentliche Notiz öffentliche Notiz private Notiz TG HS i18n and	gesamt (0/1) (0/1) (0/1)
ttp://teamXweb.com/i ttp://www.fn-wedel.de ttp://www.google.de/	URL der Seite eamXweb/manual/tute /	orial-2.jsp	Sichtbar für öffentliche Notiz öffentliche Notiz private Notiz TG HS i18n and i10n	gesamt (0/1) (0/1) (0/1) (0/1) (0/1)
ttp://teamXweb.com/t ttp://www.fn-wedel.de ttp://www.google.de/ ttp://www.pir.org/mai ttp://www.pms.inform	URL der Seite eamXweb/manual/tut / n2/Francesco_Cossiga atik.uni-muenchen.de,	orial-2.jsp	Sichtbar für öffentliche Notiz öffentliche Notiz private Notiz TG HS i18n and i10n öffentliche Notiz öffentliche Notiz	gesamt (0/1) (0/1) (0/1) (0/1) (0/1) (0/1) (0/1) (0/1)
ttp://teamXweb.com/1 ttp://www.fh-wedel.de	URL der Seite eamXweb/manual/tut / n2/Francesco_Cossiga atik.uni-muenchen.de, index.shtml	orial-2.jsp	Sichtbar für öffentliche Notiz öffentliche Notiz private Notiz TG HS i18n and i10n öffentliche Notiz öffentliche Notiz	(0/1) (0/1) (0/1) (0/1) (0/1)

Figure 4.4: Screenshot of the teamXweb Communication Overview

The screenshot also illustrates how the scope of communication is handled with annotations on Web pages and Web sites: only those messages the current user is granted access to are displayed, for instance, public notes (*öffentliche Notiz*), notes for a specific community the user is a member of (TG XML[eXtensible Markup Language]-*Praktikum* and TG HS i18n and l10n) as well as private notes of that particular user (*private Notiz*). If there were more communities / Web sites or pages with messages and the overview thus would become cluttered, implementing filtering for specific communications (communities / Web sites / Web pages) or specific scopes (private / public / specific communities) is straightforward. The user interface for selecting these parameters can be almost the same as with session history and bookmarks, as illustrated in figure 4.2 and figure 4.3.

4.5 Statistical Information

The same choice of scope as for communications - private, per community and public - is also available for the statistical information, which is displayed for each visited page, in the *orientation frame* below the actual page (see figure 3.3 (2)). There are several types of statistical data which will be outlined in this section.

For each page and site, the number of visits is shown as well as the number of visitors. As mentioned before, this can be referring to the user himself ("how often have I been on this page before?"), one of his communities or all *teamXweb* users.

The same applies to the followed links: Whenever a user clicks a link on a page, a counter is increased and the most popular links are displayed in the statistics. For many people, however, it may be more interesting to see which links have lead to the page - and this information is also available. Thus, one can easily follow the most popular path towards a page backwards. As pointed out in [Gibson1998b], this can also make finding good hub pages easy.

4.6 Feature-Matrix

To illustrate how *teamXweb* integrates collaboration features compared to other systems, a feature matrix with the most important features has been created. This matrix includes *teamXweb* (ALPHA 5) compared to major Web browsers (e.g. Netscape, Mozilla, Opera, or Internet Explorer) as well as major Web communities (e.g. Yahoo). The rows of the matrix contain a set of features, and the columns contain if, or how these features are implemented in the given system. Some features are considered not applicable to a given type of system, because the system cannot support these features in principle.

A much more detailed detailed feature-matrix can be found in appendix *B*. Note however, that this only includes a comparison of *teamXweb* with major browsers. Web communities are not included in that matrix as much of the data does not apply. Even though *teamXweb* provides a concept of communities very much like major Web communities, it is more like a Web browser and therefore can be better compared to Web browsers than to Web communities.

Features	teamXweb	Major Browsers	Major Communities
	Bro	wsing	
Bookmarks	 more detailed supports framesets accessible from anywhere shared within communities 	 framesets: only one entry for many states! stored locally ⇒ no sharing 	 can be shared not integrated with browser
History	• same as bookmarks	• same as bookmarks	• not applicable
Navigation Support / Web Page Statistics	 page / site visits current visitors links from document links to document 	 supported via external services (Mozilla integrates this very well) some browsers (e.g. Opera, Amaya) can show links from document in a separate window 	 not applicable
	Collat	poration	_
Communities	 supported 	• not applicable	• central element
Asynchronous Communication	 within communities on Web pages / sites well-integrated 	 eMail functionality same application, but no integration with browsing 	 within communities
Synchronous Communication ¹	 within communities on Web pages / sites well-integrated 	 via external applications, not tightly integrated 	 within communities instant messaging
Annotations	• well-integrated with communication	 usually not supported (support only with plugins, native support in Amaya) 	 not applicable

Table 4.6: Feature-Matrix comparing teamXweb, Major Web Browsers and Web Communities

Footnotes:

1 Not implemented in the current version of *teamXweb*, due to time constraints, but a important element of the concept.

5 Experiment and User Survey

In order to test the acceptance and usage of the system, the prototype described in chapter 4 has been implemented and a field experiment with various user groups has been conducted. This section describes the experiment, a follow-up user survey and the results. Firstly, however, the testbed in which the empirical research has been conducted is described.

5.1 Testbed

As the system supports collaborative Web usage, groups in which this sort of collaboration could take place must be motivated to use the system. A few such groups are introduced as candidates for the field test. There were two periods for testing, one in the winter term 2001/2002 and another one in the summer term 2002. The candidate groups for the winter term included the following three courses of the Department of Computer Science at the University of Munich:

Praktikum "XML and E-Commerce"

[http://www.pms.informatik.uni-muenchen.de/lehre/praktikum/xml-

ecommerce/01ws02/] is a practical course for approximately 15 graduate students. The participants are expected to have solid know-how of Web technologies and Web usage. The tasks involved are expected to require a lot of information searching on the Web and this work is suggested to be done in teams of 3 or 4 people. From this group, the highest acceptance is expected and possibly valuable feedback on the system can obtained by these "power users". While in the other courses, the teams all work on the same tasks, the teams in this project will work on different tasks. However, it is very probable that the tasks require gathering similar information. Thus, this community may provide interesting information on how teams with different aims can loosely cooperate in information gathering.

As the group is relatively small and a good technical know-how is expected from the members, it was chosen as the first group for the experiment. If problems are encountered at this stage, only few people are involved.

Programmierpraktikum (German)

[http://www.pms.informatik.uni-

muenchen.de/lehre/praktikum/progprakt/01ws02/progprakt.html] is a practical programming project with approximately 90 participants that have at least a basic know-how of programming and are expected to have used the Web previously. The tasks of the course will be accomplished by teams of 5 members and involves research on several programming issues and working with the Java APIs. These Java APIs are accessible via the Web and are structured in three frames, so this is a typical Use Case for the features that history and bookmarks work well with framesets. Information shall be gathered on how teams use the Web for solving their appointments, both with respect to the resources they use and how they interact while searching for those resources.

Involving this group is scheduled two weeks after the first group started.

Informatik I (German)

[http://www.dbs.informatik.uni-muenchen.de/Lehre/Info1/] is a lecture for beginners in computer science with approximately 500 participants. It deals with basic programming concepts and is focussed on functional programming. As programming

language for examples and exercises, SML is used. Ideally, a large group can be motivated to voluntarily use the prototype when working for the lecture. Many members of that community are expected to start from the course's homepage which links to resources on the subjects introduced in the lecture. It shall be quite interesting to find out which other resources are used by individual students or groups of students. Possibly, active students annotate the course homepage with links to additional resources (this should be explicitely motivated).

In this community there may be some people who are relatively new to computing in general and the World-Wide Web in particular. This may help finding out about the acceptance of such a system from inexperienced Web Users. Furthermore, by inviting a large group there is a chance of reducing the problem of a sparse user base which prohibits some of the more interesting features like site-related chats. Another interesting aspect of this community is that the system may help learning groups and other social contacts to emerge.

This group was scheduled to be involved three weeks after the second group started. However, the amount of people participating from the first two groups was not sufficient to make predictions on how the system would work in the case of many people from the last group joining. Therefore, the experiment was not announced to this group. Instead, a heterogenous group of approximately 30 friends of the author was invited to try working with the prototype in no formalized setup. This group will be referenced as *others*.

As this first phase of the experiment did not provide the expected data due to moderate participation, a second experiment was scheduled for the summer term 2002. In this second phase of the experiment, the following two courses were included:

Hauptseminar "i18n and l10n", World Wide Web Internationalization and Localization (SS 2002)

[http://www.pms.informatik.uni-

muenchen.de/lehre/seminar/internationalisation/02ss/] is a seminar for approximately 15 graduate students. The participants are expected to have basic know-how of Web technologies. The tasks involved are expected to require a lot of information searching on the Web, but there are no specific groups. However, the whole seminar can be seen as a community.

Ethnologie@Internet (German)

[http://www.fak12.uni-muenchen.de/vka/frame.htm?/vka/ethnoweb/ethnoweb.htm] is a seminar for approximately 15 graduate students of ethnology. The seminar is meant as an introduction to the Internet, and thus participants are expected to be not too familiar with Internet technology. The schedule includes group work where participants are supposed to find out about Web sites about ethnology and rate them. This task is supposed to be accomplished under supervision in the University of Munich's main computer pool.

5.2 Experiment

The experiment was meant to provide information about three variables:

- Acceptance in the Community
- Reliability of the Prototype
- Structure of the Visited Web

For each group, there was a presentation of the system and participants were invited via eMail to use the system. As there was practically no significant participation in the first phase (even after a few reminders via the courses' mailing lists), in the second phase volunteers had to explicitly write their eMail-adresses on a list to indicate they were interested in participating in the experiment. This was done to bind the volunteers more formally to the experiment and assure they can be contacted for clarifications.

From the first group (Praktikum "XML and E-Commerce"), of about 12 people who participated in the course, two logged in to the system. One of them had two sessions, the other had 20 sessions. As expected, this group had the power users providing valuable informal feedback and expressed enthusiasm about the system in personal communications - unfortunately, this applied only to one single person.

Three participants of the second group (Programmierpraktikum) signed on to the system, and they all signed on only once. The group had about 90 participants.

Finally, in the second phase, the more formal mode of participation in the experiment showed some effect: five people signed in from each of the courses. Thus, during the second phase ten more people have used the prototype. However, only one person had four sessions, another had three sessions and the others only one or two.

From the group of *others* who have been invited personally and did not belong to the formal testbed, one person had 10 sessions and was enthusiastic about the system. One had 5 sessions and at least found the system interesting and usable.

From these results it becomes obvious that no reliable data could be obtained from the experiment. In particular, there was no instance of collaborative usage, which would have been the most interesting kind of usage in the experiment. These results may indicate that the acceptance for a system like this is very low, but other explanations are possible.

To find out more about the acceptance and possible reasons why there were only three people using the system actively, it was then decided to move on to a survey which is discussed in chapter 5.3. However, some interesting anecdotal results from the experiment shall be reported here:

During the sessions at Ethnologie@Internet, there was the opportunity to observe some of the participants while they used *teamXweb* for the first time. While one person could easily use the system and later provide detailed feedback about useful improvements, two other persons were obviously overcharged with handling the system both conceptually ("what is this good for?") and practically ("how can I use this?"). This may indicate that the system was not intuitive enough for many of the people who tried working with it. Possibly, this is an explanation why even those who signed on to the system, often did not log on more often.

As expected in chapter 3.3, there were some limitations with displaying certain content of the Web. Even though this issue has been pointed out in all the presentations and all written introductions to the systems, some users were very frustrated when trying to work with commercial pages using Macromedia Flash extensively, or search engines using a lot of JavaScript for central navigation features. It may be interesting to conduct further experiments with a system that does not have this limitation.

5.3 User Survey

One hypothesis explaining the low participation in the experiment is that many people did not have enough time to get involved in learning to work with a new and innovative system. All of the participants are students who have to spend extra time learning the system and using it for their academic tasks, and some informally mentioned too little time as reason for not even trying out the prototype in personal communications.

Another potential hindrance for people may be concerns about their privacy. As the system stores Web usage data on a central server, privacy is indeed not particularly secured. Furthermore, the system uses cookies and JavaScript, which have a reputation of posing serious security risks to users that enable them. This has also been mentioned as a reason for not participating in personal communications.

To test these hypothesis and gather further information on how people perceived the system, a questionnaire has been assembled and all the people involved in the two phases of the experiment have been invited to fill out that questionnaire. The questionnaire was implemented as a simple Web form and composed of only ten questions that could be answered in less than 10 minutes. This was done in the assumption that time was a reason for people not to participate and the invitation included a remark that answering the questionnaire would not be a time-consuming task.

This lightweight nature of the user survey proved itself with significant participation. Of exactly 150 people that were asked to participate in the survey, 38 filled out the questionnaire. One questionnaire has been returned blank, which may have been a technical accident and thus is ignored. Overall participation amounts to 25.3% which can be considered pretty good. For the full results of the user survey, see appendix *C.3.*

Not very surprisingly, most participants are studying computer science (29, which makes 76.3%). Other majors were hardly represented at all, as table 5.3 (1) shows.

Group	# Replies	Quota
Computer Science	29	76.32%
Ethnology	2	5.26%
Anglistics	1	2.63%
Computer Linguistics	1	2.63%
Science of Politics	1	2.63%
Psycho Linguistics	1	2.63%

The participation relative to the various groups is reproduced in table 5.3 (2). Three

people have not answered the question which group they belonged to, which is why there are only 35 people by groups while 38 people answered altogether. Participation is distributed relatively evenly over the different groups, with better participation in *Ethnologie@Internet*. All values must be seen with precaution as the number of participants in each group is rather small and thus very error prone.

Group	# Members	# Replies	Quota
Praktikum "XML and E-Commerce"	12	3	25%
Programmierpraktikum	90	18	20%
Ethnologie@Internet	14	5	36%
Hauptseminar "i18n and I10n"	5	1	20%
Others	29	8	28%
Overall	150	38 (35)	25%

Table 5.3 (2): Participation in the User Survey

15 (39.5% of 38) participants said that they have created an account, only one person (2.6%) has only tried the guest account (however, others may have first used the guest account and later signed on - the statistical data from the experiment indicates that the guest account was used quite frequently, 63 times overall which includes a few logons for testing and demonstration purposes). 13 (34.2%) have not yet tried *teamXweb* and 8 (21.1%) said they will not try the system. That means that a majority (21 people, 55.3%) has not ever seen the system except possibly during the presentations, which is consistent with the results from the experiment. This also means that only 37 of the 38 participants answered the question on whether they have used *teamXweb*.

When asked for the reason why they did not or will not try the system, 6 (28.6% of 21, 15.8% of 38) said they did not see a use in the system. Other reasons (multiple selections were allowed) were insufficient time, concerns about security and privacy and general disinterest (3 persons each, 14.3% of 21, 7.9% of 38). Finally, two people said they simply did not want to join an experiment.

The participants could also write an open answer to the question on why they did not try *teamXweb*. Two mentioned security concerns, however, one of them said the main reason was lack of time. Two participants of the *Programmierpraktikum* considered the system not useful for their task. A surprising result as use cases particular to that course (Java API, see chapter 5.1) have been introduced in the presentation and these two people answered the question whether they saw the presentation with yes.

The 15 people who did create an account were asked why they did not use the system more often - only one of them had more than 10 sessions, so 14 people were supposed to answer the question. Multiple selections were allowed and two answers indicating that the system was not considered useful (generally and due to the provided contents) were checked by four people each (29% of 14). Two people said they had forgotten their username and password (this was mentioned to the author in previous personal communications and a confirmation eMail was sent to new users with the data since that).

The questionnaire contained a section where people who tried the system could evaluate various features of the system. For each feature, the importance and the quality of the implementation could be evaluated in two separate scales. The scale for the quality had six values from very good = 1 to insufficient = 6, the scale for the importance also had six values, ranging from important = 1 to useless = 6. This scale was compared to the German grade system which also ranges from 1 to 6, where 1 to 4 indicate that a test or course was passed, while 5 and 6 indicate failure.

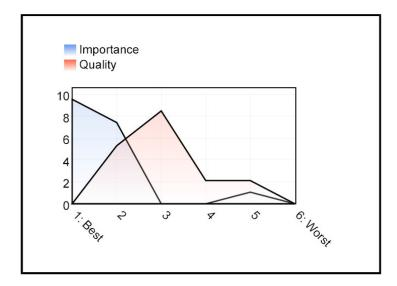


Figure 5.3 (1): User Interface

This question has been answered by 17 people which leads to the conclusion that the one person that has not answered the first question did in fact use *teamXweb*. The first question was generally about the importance and quality of the user interface. As figure 5.3 (1) shows, the importance was rated very high by most people. One person found the user interface not very important (5 on the scale). The quality of the user interface of *teamXweb* was considered medium, with a tendency to good. The diagram shows a discrepancy between importance and quality, indicating that the quality of the user interface still needs improvements.

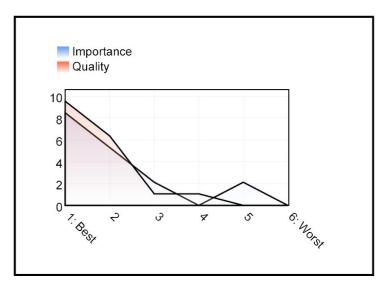


Figure 5.3 (2): No Installation

One of the most important reasons for chosing the architecture discussed in chapter 3.3 was that no installation is required at the clients. As it turned out in the experiment, this must be weighed against the display problems with some pages. So the second part of this question was about the feature of not requiring an installation. The exact wording was "Dass man es [teamXweb] ohne Installation direkt im Web

starten kann" (that *teamXweb* can be started directly in the Web without installation).

As figure 5.3 (2) shows, this has been considered both important and implemented well by most people. Only two people found this feature comparatively unimportant (12% of 17). This must be compared with a later question, where four people indicated that displaying all pages would be a desirable improvement and they would accept installing a plugin for this (11% of 38). From these results, the architectural decision taken in chapter 3 seems to have proven useful, but may still have to be extended.

It does not satisfy the needs of all users, but it seems that more people appreciate needing no installation than people are having trouble with particular pages. The similarity between importance and quality may be an artefact due to the fact that importance and quality are dependent in this case: if the feature is considered important, its existence in a system will probably be considered a "good implementation".

The following parts of this question were concerned with the collaboration features of *teamXweb*. It must be pointed out that the answers to these questions are of a rather theoretical nature, as participants could hardly use the system in the intended way. This is a consequence of the system not being used by enough related people concurrently to allow collaboration.

Therefore, two features that were not originally intended for the system but "come with the system for free" were also evaluated: bookmarks and history can be accessed by the same user whereever he is. Unlike with common browsers, where these data are stored with the browser installation, *teamXweb* allows accessing the data anywhere a user has access to the Internet.

The results are compiled in table 5.3 (3). Generally, bookmarks are considered more important than history features (figure 5.3 (3) and figure 5.3 (4) vs. figure 5.3 (5) and figure 5.3 (6)), and accessing history or bookmarks anywhere on the net was considered more important than sharing them (figure 5.3 (4) and figure 5.3 (6) vs. figure 5.3 (3) and figure 5.3 (5)). The finding that Web browser's histories are not considered a very important feature is consistent with the findings of [Catledge] and [Tauscher] that were presented in chapter 1.2.1. There should be a correlation between how often a feature is used (findings of [Catledge] and [Tauscher]) and how important it is considered (findings from this user survey).

A more interesting finding, however, may be that people seem to be more interested in features for themselves than in collaboration features. If the data is representative, this is a possible conclusion from the findings in this survey, and it would be a very good explanation for the results of the experiment. However, this is just a lightly based hypothesis and further research is needed to test this.

Another aspect of *teamXweb* that may have to be improved, according to the results of the survey, is communication. Most people considered the quality of the implementation medium on the scale, while importance is considered relatively high both by the participants of the survey (see figure 5.3 (7)) and in chapter 2.4 and chapter 4.4. Annotations, on the other hand seem to be accepted consistently in quality and importance as figure 5.3 (8) illustrates.

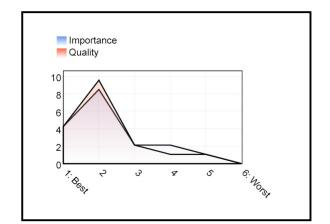


Figure 5.3 (3): Share Bookmarks

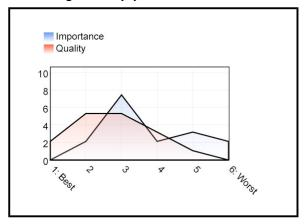


Figure 5.3 (5): Share History

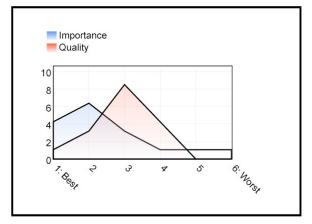


Figure 5.3 (7): Communication within Communities

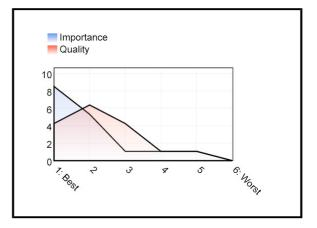


Figure 5.3 (4): Access Bookmarks Anywhere

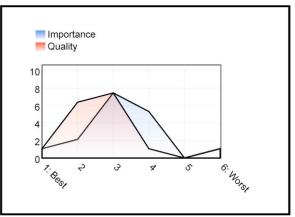
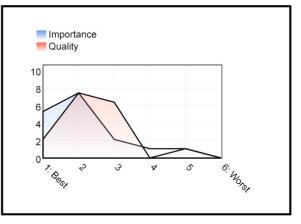


Figure 5.3 (6): Access History Anywhere



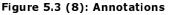


Table 5.3 (3): Evaluation of Collaboration Features

Finally, four questions were asked directly to find out how to motivate people to use the system and what could be improved. For each area, there was a questions where participants had to select from a set of given answers and an open version of the question. The two most important ways of motivating people had to do with other people: 15 people indicated that friends recommending the system to them would be a good motivation, 13 said more people were already using the system would motivate them (39% respectively 34% of 38 participants; multiple selections were allowed, see also table 5.3 (4)). Therefore, if a core set of early adopters can be motivated to use the system, it is very probable that others will follow.

Seven participants said that a private server not accessible by people who do not belong to the relevant community would be a motivation (18% of 38). This indicates that a well-secured peer-to-peer architecture outlined in chapter 3.1.3 may improve usage of the system. Possibly, while it may not be feasible to install this system on a global basis, targetting the system at small installations with a few users may prove successful. In that case, a single, secured server located at the institution where members access the Internet may be sufficient and no peer to peer services required.

Answer	# Replies	Quota
Nothing	1	2.6%
More, better Features	6	15.8%
More People using it already	13	34.2%
Friends that use and Recommend it	15	39.5%
Getting Money for Using it	4	10.5%
Paying Money for Using it	0	0.0%
Private Server for my Community	7	18.4%

Table 5.3 (4): Motivations to Use the System more often

It seems that there is no pressing need to add new features to the system: only six people said this could motivate them to use the system at all or more often (16% of 38), and the question concerning new features had a moderate rate of answers. The maximum was seven people (18%) asking for the possibility to send information into the system via standard eMail. Instead of considering this a new feature, it should be seen as a request for better integration with existing standards, a finding that is consistent with many of the answers to the open questions, for instance:

- "Bookmarks möchte ich am liebsten im-/exportieren können [...] um mit meinen bestehenden Bookmarks gleich losarbeiten zu können (evtl. Formatstandards wie XBEL, Netscape-format?)" (A request for the possibility to import and export bookmarks so that existing bookmarks can be used, pointer to formats for this: XBEL and the format used by Netscape). [From an answer to question 8].
- "zb ein (httpS)-webinterface fuer pop/imap (evtl. mit ssl) mailaccount [...]" (A request for an interface to standard eMail). [From an answer to question 10].
- "Die Gruppe kommunizierte [...] über Mailinglist. So lange der Umgang mit dem TeamxWeb Tool nicht selbstverständlich ist, sollte man sich überlegen, die Kommunikation automatisch an die Mailingliste zu spiegeln, um auch technisch abgeneigte Mitglieder miteinzubeziehen und um nicht zwei verschiedene Plattformen bei der gemeinsamen Kommunikation zu haben." (Statement that the group involved in the experiment used a mailing-list for communication and that the communities' communication of teamXweb needs to be forwarded to the mailing-list respectively the community, in order to avoid diverse communication platforms). [From an answer to question 10].

6 Discussion

The theoretical backgrounds for an integrated approach to collaborative Web usage have been established. Both the terminology has been clarified and a variety of existing approaches in various disciplines has been surveyed and their relevance disussed. On that basis, concepts relevant to such an integrated approach have been introduced: collaboration, communities, Web navigation, communication, categorization and privacy and security issues.

An integrated approach to collaborative Web usage can be implemented with many different architectures that were introduced and discussed. In particular, some of these architectures can be combined and the advantages of such combinations have been outlined. As existing architectures did not meet the needs for the system, an approach that was termed *meta-browser* has been selected and explained in detail.

With the given architecture and time constraints, a set of features for a prototype is possible. This set of features was discussed and finally compared to the feature-set of commonly used Web browsers.

The prototype - called *teamXweb* - was implemented and tested with an experiment. As the experiment did not provide data with the expected density, it has been complemented with a user survey. The major limitation of the experiment was that no instance of actual collaboration took place, which also limits the reliability of some of the survey's results. Furthermore, more than half of the people who answered the questionnaire did not actually use the system at all.

A system like *teamXweb* does not only have some inherent complexity but also confronts people with a new approach to using the Web. Aside of the effort to learn using such a new system efficiently, this requires from the potential users a shift in the way they think about the Web and how it is used. While very few early-adopters seem to be capable of performing this shift in thinking, most people will probably start using the system only after some others already use the system and recommend it to them, a typical "chicken-egg" problem

While the core features and concepts of *teamXweb* have proven themselves a good basis, some improvements to *teamXweb* facilitating this process include:

- A more intuitive and easy to understand user-interface. In particular, as much complexity as possible must be hidden from the inexperienced user while allowing experienced users to access the whole potential of the system. One area that may need specific attention is communication.
- Avoid storing data that may raise privacy concerns. As history doesn't seem to be important to most people, removing the automatic capturing of history data may be a significant step towards that end. Instead, users may be given the possibility to *record* certain sessions they consider useful for later retrieval. Another approach is having *local*, *distributed* servers for *teamXweb* that only store the data relevant to their users and that are only accessible by those users, for example a dedicated server for an institution or project that only hosts relevant users and communities.
- Adapt architecture to user's needs. The architecture with the client implemented as a meta-browser Web application has proven helpful for many users and many situations. In particular, the possibility to access the system's data anywhere, without the need of installing any additional software has been

appreciated. However, the problems with certain pages and the limited possibilities concerning the user interface establish the need for another solution. Ideally, the lightweight interface shall be kept, but complemented by a richer interface that may be an add-on to existing Web browsers. The Mozilla browser may provide a very useful framework for this with the XML User-Interface Language (*XUL[XML User-interface Language]*). The idea behind XUL is creating user interfaces with XML, and the user interface of Mozilla is already implemented that way. Thus, *teamXweb* could be integrated smoothly into the browser. For an introduction to XUL, see [Deakin].

- Integrate the system with existing standards. This way, the threshold for moving to the new system can be significantly reduced. In detail, this means:
 - o Import and export of bookmark collections.
 - Integration of standardized communication:
 - Mailing-List functionality for Communities (i.e., a bridge between teamXweb and standard eMail, allowing users to participate in discussions via standard eMail).
 - Bridge to existing annotations systems (e.g., Annotea).
 - Integration with existing Instant Messengers and IRC[Internet Relay Chat].

Summing it up, there is significant need for further work in the areas of theoretical backgrounds (in particular, modelling Web navigation), implementation as well as gathering empirical data on the acceptance and usability of such an evolving system. It seems that the direction set in the present work is promising, but further steps are needed for realizing the goal of an integrated approach to collaborative Web usage.

Appendix A: System Implementation Documentation

In this appendix, a brief overview of the implementation of *teamXweb* is given. Instead of going through the whole system on all abstraction levels, only aspects that are considered particularly interesting are selected. The appendix starts with a very abstract description of the system from the user's perspective. After that, the technologies used for the implementation are discussed. Then, an overview of the user interface of *teamXweb* is given. Finally, the processing of Web pages during a user's navigation through the Web is described in some detail, reaching to the level of source-code snippets.

For a discussion of the chosen architecture, see chapter 3.3. As in chapter 3, the UML is used for illustrating the design with diagrams.

As tool for analysis, design and implementing *teamXweb*, the *IDE[Integrated Development Environment]Together Control Center* has been used. *Together* provides modelling with the diagrams defined by the UML and several additional proprietary diagrams. Furthermore, it provides a convenient sourcecode editor. The most important feature, however, is the so-called *simultanuous round-trip engineering*: whenever changes are applied to class diagrams, the source code is automatically updated - and if the source code is changed, all related class diagrams are updated. That way, it is very easy to switch between design and implementation phases, allowing quick iterations. Finally, an academic license for Together could be obtained for free by *[Togethersoft]*.

Appendix A.1: The User's Perspective

For a very abstract view of the system from the user's perspective, see the Use Case diagram in figure A.1 (1). The Use Cases are partitioned into five areas of functionality:

- User Management
- Common Browser Functionality
- History (includes Bookmark functionalities)
- Communities
- Communication

The Use Cases concerning communities and communication are exclusively collaborative, while history includes non-collaborative Use Cases that are extended by collaborative Use Cases. User management is not collaborative in itself but is required for collaborative Use Cases.

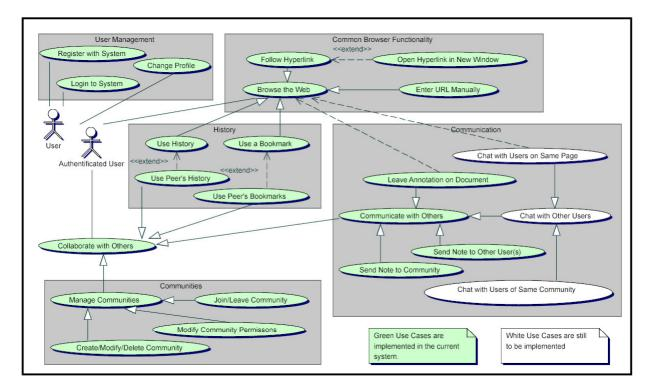


Figure A.1 (1): Uses Cases for the teamXweb System

There are two types of actors: *users* and *authentificated users*. The only functionality a *user* has access to is registering with the system or logging in to the system. During registration, the user chooses a unique user name and password that he can later use for logging in. After logging in, a user becomes an *authentificated user* and can thus all of the functionality available to *authentificated users*. However, a *guest account* has been added which allows users acting like *authentificated users* without having to register or login. There is only one guest account, however, so that all users logging in as guests share the same data.

Use Cases concerning synchronous communication are drawn with white background because they are not implemented in the current system. All other Use Cases are drawn with a green background to indicate that these Use Cases have been implemented successfully.

The process of registering with and logging in to the system is also illustrated with the

Activity Diagram in figure A.1 (2). It starts with an HTML-form being shown to the user. If the user is new, he can register by filling out a section for new users within that form, that requires entering a new username and a password that must be entered twice to avoid typing errors that would result in the inability to login at later times. If the username is not unique (i.e., another user already has used that name) or the passwords mismatch, the user is informed with an error message and must try it again. Otherwise, he enters the system.

If the user has previously registered with the system, he is known to the system and should know his username and password that he can enter in another section of the login page. If the login data is correct, he enters the system. Otherwise he is given an error message and must try again. If he fails for three attempts, his session ends. The user interface elements involved in this process are explained in appendix *A.3*.

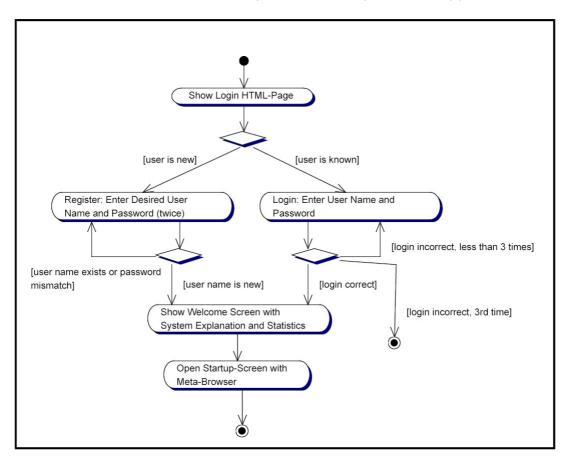


Figure A.1 (2): Activities for Registering with or Logging in to the System

Appendix A.2: Technologies Used for Implementing the System

This section gives a brief overview of the technologies used for implementing *teamXweb*. These technologies are only explained insofar it is needed to explain the choice of the given technology. For more detailed information, see the relevant specifications and Web sites.

As implementation language for the server, Java has been chosen. The major reason for this is that Java is not only a programming language, but a development platform with a large set of well-documented and consistent APIs that is used widely in the Web environment. At the time when the implementation was started, the JavaTM 2 Standard

Edition, Version 1.3.1 ($J2SE^{TM}$)[J2SE13] was the most current stable version of this development platform. Even though first preview releases of $Java^{TM} 2$ Standard Edition, Version 1.4 ($J2SE^{TM}$)[J2SE14] were already available and used in early versions of the prototype, these had significant incompatibilities with other components that were used (Tomcat in particular) and thus later versions of the prototype have been implemented with the earlier version of Java (1.3.1).

This was not an easy decision because the incompatibilities being fixed was just a question of time and there are significant improvements in J2SE 1.4 that would have simplified development:

- Java Secure Socket Extension (JSSE) has been integrated
- a set of APIs for processing XML has been added
- an API for regular expressions has been added

These technologies had to be added externally when the older version of the Java Platform replaced the more recent one.

In J2SE 1.3, there is no native support for SSL[Secure Socket Layer]. Therefore, no Web content delivered via a secure HTTP connection (protocol HTTPS) could be viewed with *teamXweb*. In order to ensure secure content can also be delivered, JavaTM Secure Socket Extension (JSSE) is added. See [JSSE] for details on this technology.

XML is used for making various data in *teamXweb* persistent. XML is very suitable for this task because the data to be persisted is highly structured: users that belong to communities, Web pages that belong to Web sites, bookmarks and history. The only realistic alternative to using XML for this would be using an object oriented database. In fact, an object oriented database would have the advantage that no XML to Java-objects mapping is required. That way, persistence would have been less error prone and the implementation may have been easier. On the other hand, XML is human readable and can be processed in many ways (e.g., via XSL). Furthermore, most object oriented database systems are commercial and therefore could not be used for this project.

For parsing and serializing XML, the Java XML parser [Crimson] was used. It is a small and simple XML parser for Java that is also used as the default parser for JAXP (see also [JAXP]). The XML data was accessed and processed by the application via [JDOM]. While [DOM] is a widely accepted standard for accessing and processing XML data from various programming languages, it is cumbersome to use from Java. [JDOM] is much more oriented on features specific to the Java Platform (e.g., Collections) and therefore integrates much better in a Java application.

In early versions of the prototype, *regular expressions* were used to replace the original URIs in hyperlinks of the documents (for details why this is needed and what exactly is done, see chapter 3.3 and appendix A.4). Furthermore, String replacement is needed to fill data into templates and replace < and > with < and >. As J2SE 1.3 does not support regular expressions natively, an external API was needed. Jakarta ORO ([JakartaORO]) was used because it was simple and easy to learn in replacement of the regular expression support in J2SE 1.4.

In later versions of *teamXweb*, the processing of Web pages was done with [JTidy]. [JTidy] generates a *DOM*[Document Object Model]-tree for any HTML document, even if it is *dirty* HTML not consistent with the standards. While the previous approach using regular expressions to find instances of a href="url">a href="url">and replacing the url-part thereof worked in many cases, it failed when pages were too *dirty*. Furthermore, during the implementation and testing, many additional cases were discovered that needed processing - and writing regular expressions for each of these cases would have been cumbersome and significantly time consuming. Processing the documents via the DOM abstraction was a much more elegant and safe approach: instead of going through the document on the text-level, one can simply look for elements with a certain name (e.g., <a>) and replace the contents of specific attributes (e.g., href).

As discussed in chapter 3.3, large parts of the user interface of *teamXweb* are implemented using HTML with some added JavaScript functionality. The major advantage of this approach is that no client installation is required and it works with any graphical Web browser. While in early versions of *teamXweb*, even the navigation frame was done with HTML, the functionality accessible via hyperlinks that launched JavaScript methods, a much better look has been achieved by using a Flash movie that was designed by Kernzeit GmbH. The HTML navigation bar is still accessible for compatibility, but the Flash format has been used because it is the de-facto standard for animated vector graphics and available in most browser installations. The buttons in the Flash movie invoke the same JavaScript functions that were previously invoked by hyperlinks. The functionality and a few visual improvements to the navigation Flash movie have been added by the author of the present work. For the communication between the Flash movie running in the Flash plugin and the Web page, *LiveConnect* is used, which is available in most current browsers. For details on LiveConnect, see *[Hoque]*.

The HTML pages making up the user interface are generated dynamically with JavaServer PagesTM (JSPs). An early approach in the prototype was using servlets (see below) and templates with placeholders that were dynamically replaced with the data to be shown at the client. This turned out very cumbersome to say the least. Java Servlets are used successfully for the controller part of the user interface, accepting HTTP requests and converting them to object oriented method calls to the relevant helper classes (subclasses of ServletSupport) as illustrated in figure A.3.3 and figure A.4 (3). The view, however, consists mostly of template HTML and JavaScript code in which certain fragments are dynamically created. This is exactly what JSPs were invented for: general (X)HTML pages can be enhanced with so-called scriptlets and special JSP-tags that are executed on the server to generate the desired output. See appendix A.3 for an overview of how the user interface has been implemented in *teamXweb*. For more detailed information on Java Servlets and JSPs, see the relevant specifications [JavaServlet] and [JSP] or the home page of Java Servlets and JavaServer Pages at [JavaServlet]SPWeb].

Servlets and JSPs require a so-called *servlet container* that provides the environment the Servlets and JSPs run in. For example, listening on a port for HTTP-requests and converting them to Java objects is done by the servlet container as well as compiling JSPs into Servlets and those Servlets into Java byte code. As servlet container, *Apache Tomcat 4.0 ([Tomcat])* has been chosen, as it is a non-commercial implementation of the specifications and is also used in the official Reference Implementation endorsed by the authors of the specifications (Sun Microsystems).

After some users complained that they had forgotten their login data (see chapter 5.3), a functionality has been added to the system that an eMail is automatically sent to the users when they register with the system. Furthermore, users that still know their login name and have added their eMail address to their profile can make the system send them an eMail with their complete login data at any time. For sending these eMails, the *JavaMail API* (*[JavaMail]*) has been used as it provides a very easy to user interface to

eMail functionality. In future versions of *teamXweb*, the *JavaMail API* could also be used to create a bridge between the proprietary communication system within *teamXweb* and standards based eMail communication.

Finally, both for debugging and logging of normal operation, *[Log4J]* is used. This provides a convenient and highly configurable system for debug messages as well as system messages. The logging can be directed to different files depending on the origin of the log message, so that for example messages concerning user management are written to another file than messages concerning browsing behavior. While logging functionality is an integral part of the *J2SE 1.4*, Log4J also works with *J2SE 1.3*.

Appendix A.3: User Interface of the System

This section gives an overview of how the user interface of *teamXweb* has been implemented. It refers to screenshots in chapter 3.3 and chapter 4. For illustrations, in addition to standard UML diagrams, also so-called *Web Application Diagrams* are used. These are used because the UML does not provide a good way for giving an overview of a set of JSPs that make up the user interface of a Web application. This type of diagram is provided by *Together 5.5*, the IDE used for developing *teamXweb*. While this type of diagram has some limitation as provided by *Together* (e.g., only one type of relationship between JSPs can be expressed), using it is preferred over creating an own type of diagram because this would have required additional tools which could not be easily integrated into the development process.

The Web Application Diagram uses rectangles with the text JSP and the name of the JSP below that text for representing JSPs. Notes can be added to the diagram in the way notes are added to common UML diagrams. There is only one type of relationship between two JSPs that can be expressed, which is used for "consists of (either frameset or inclusion)", "replaces" and "opens (in a new window)". This relationship is visualized with a line between two rectangles and even though the relationship is always directed, this is not visualized in the diagrams (which is considered a major limitation). Notice that not all relationships between JSPs are covered in the diagrams used in this section, to avoid cluttering the diagrams with lines. Colors have been used to make the diagram more expressive. See the notes in figure A.3.2 (1) for details on how this is used, and also as an example of a Web Application Diagram.

The user interface of *teamXweb* has been implemented loosely based on the *MVC* [Model-View-Controller] design pattern. While the pattern itself is not covered in this section (see [Burbeck] for an introduction), and *teamXweb* does not implement the pattern consistently, the usage of different technologies for view and controller is characteristic for the usage of this pattern in the Web environment: JSPs are used to implement the *view* and Servlets are used to implement the *controller*. The *model* is implemented separetely with a set of plain Java classes. Furthermore, in the controller part of the MVC pattern, *teamXweb* uses an own approach to ensure reusability of the application logic.

Appendix A.3.1: Model

The model of *teamXweb* includes classes representing browser components (e.g., a browser window), Web abstractions (e.g., Web site, Web page, link) and communication artefacts (e.g., Note) as well as users and communities. An abstract overview of the classes modelling the core system of *teamXweb* is shown in the Class Diagram in figure A.3.1 (1). KnownWeb is a class implementing the Singleton pattern,

that provides access to all Web sites that have been previously visited with *teamXweb*. Via those Web sites, all Web pages can be reached.

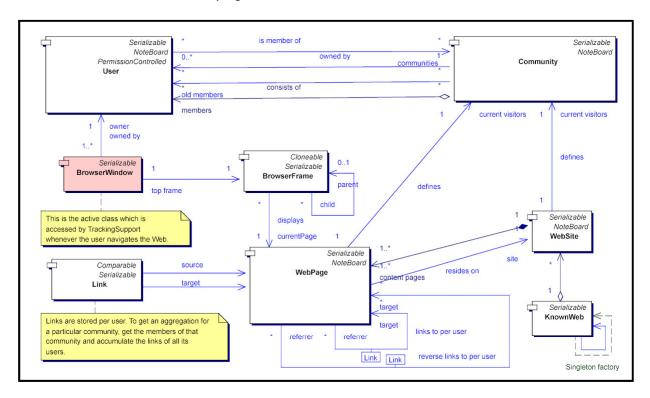


Figure A.3.1 (1): Core Model of teamXweb

While the previous example is just the canonical model and therefore not much explanation is needed, the classes modelling communication are more technical and therefore, more interesting. Within *teamXweb*, there are four classes of objects that can receive Notes:

- User (notes sent to a person)
- Community (notes sent to a community)
- WebSite (annotations on Web sites)
- WebPage (annotations on Web pages)

These classes implement an interface called NoteBoard, that has one single method, namely getNoteManager(). This is used to get the NoteManager that handles all functionality concerning notes.

That way, a consistent handling of communication and notes is guaranteed and the related entities receiving notes are encapsulated from the complexity involved with communication. For an overview of the architecture explained, see the Class Diagram in figure A.3.1 (2).

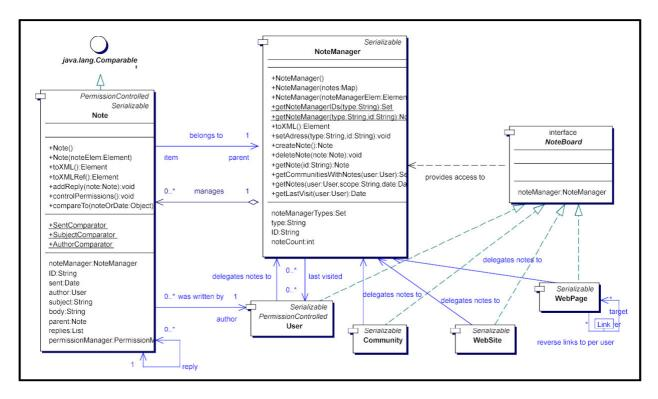


Figure A.3.1 (2): Communication in teamXweb

Appendix A.3.2: View

The view-part of *teamXweb* basically consists of the following screens:

- Startup-Screen with Login and Registration of new users
- *Browser-Window* mimics the user interface of a Web browser (see figure 3.3 (2) for a screenshot)
- Account-Manager is used to edit the user profile, change passwords or delete the account
- *Communities* shows all visible communities and is used for joining or leaving communities as well as adding, removing or changing communities
- *Communicator* gives an overview of all messages in all areas of the system (see figure 4.4 for a screenshot)
- Communication shows the messages of a specific section
- *History* is used both for accessing the history and bookmarks (see figure 4.3 for a screenshot of how this looks for bookmarks and figure 4.2 for a screenshot of the history view)
- Note Editor is used for writing new notes

Most of these screens consist of a set of JSPs that are either composed within are frameset or via inclusion (the JSP specification provides an inclusion mechanism with the element <jsp:include page="name.jsp" />). Many JSPs are reused for different screens or different states of the same screen. Furthermore, a screen may have different JSPs being displayed one after the other.

For example, the startup-screen is the entry point of the application. The JSP Startup in figure A.3.2 (1) is basically just the page defining a frameset which consists of CheckBrowser and StatusBar. StatusBar is used in most screens for showing to the user when an action has been completed successfully or when an action has failed. CheckBrowser tests whether the browser used supports sessions (i.e., cookies) and JavaScript. If not, it displays a message to the user explaining how to switch the

relevant features on in his browser. If the test is passed, *CheckBrowser* is automatically replaced with *Login*.

Login provides a way for the user to select a user interface (with Flash navigation or just plain HTML navigation, see appendix A.2) - and includes the JSPs Authentificate, ResendLoginData, AddUser and GuestLogin. This modular design has been chosen because AddUser, Authentificate and ResendLoginData can be reused when registering or logging in failed. If, for example, a user tried to register (using the section from AddUser that allows entering a new username and password) and either the name was wrong, or the passwords mismatched, Login is replaced with AddUserFailed. This page shows an error message and includes AddUser so that the user can try registering with another username (or type the passwords correctly). This process is also illustrated in figure A.1 (2). When logging in fails (e.g., because the user entered a wrong password for an existing username), AuthentificationFailed is used, which includes Authentificate, ResendLoginData and AddUser (in the given order). With ResendLoginData, the user can enter his username and will be sent an eMail with username and password, as mentioned before in appendix A.2.

If login or registration of a new user was successful, *Login*, *AuthentificationFailed* or *AddUserFailed* (depending on whether login or registration was successful at the first attempt or the first attempt failed) is replaced with *Welcome*. *Welcome* then uses JavaScript to open a new window without any browser user interface elements and shows within that window the JSP *Window*. After this, the login process is finished and the system acts like a common browser with added collaboration features.

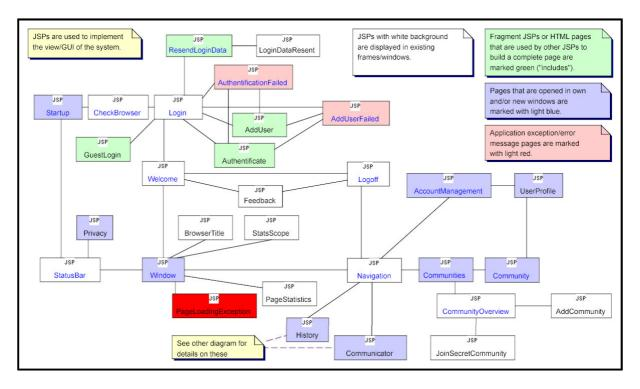


Figure A.3.2 (1): The JSPs modelling the GUI of teamXweb (Part 1)

The previous example illustrates how JSPs are used to create the user interface of *teamXweb* and in particular, how they are used to compose screens either via inclusion or with framesets. Other complex screens are outlined in the following brief overview:

• (Browser-)Window consists of *StatusBar*, *PageStatistics*, *Navigation* and an area where the Web content is shown (if a document could not be loaded,

PageLoadingException is shown). Navigation provides buttons to open AccountManagement, Communicator and History (either with session history or bookmarks). Each of these are opened in new windows, as is illustrated in figure A.3.2 (1) by the blue background color.

- **Communities** opens a frameset that consists of *CommunityOverview* and *Community*. The overview is used to select an existing community or replacing the frame used to display *Community* with *AddCommunity* for adding new communities or *JoinSecretCommunity* for joining communities not in the public list of communities. *Community* can also be used to join or leave the community, modify permissions for the community or delete the community (see figure A.3.2 (1)).
- **Communicator** is complete in itself. However, it provides links that open *Communication* in an own window (see figure *A.3.2 (2)* for an illustration).
- **Communication** is a frameset that consists of *ScopeSelector* (optional), *NoteOverview* and *Note. ScopeSelector* is only visible if the screen refers to annotations to a Web site or Web page. It is used to select whether private annotations, annotations of a specific community or public annotations shall be shown in *NoteOverview*. *NoteOverview* shows all notes or annotations of the given user, community or Web site or page. *Note* shows the actual note (see figure *A.3.2* (2) for an illustration).
- **History** is a frameset that always displays *CommunitySelector* and *UserSelector* in the top frame. With the *CommunitySelector*, the user can choose whether only his own bookmarks or sessions shall be shown, or that of a community he is a member of. If he selects a community, he can use *UserSelector* to choose whether the bookmarks or history of all members of that community shall be shown, or only those of a specific member of that community that has given the permission to view his history or bookmarks. In the lower frames, either *CategoryOverview* and *Bookmarks* are shown (if bookmarks are displayed), or *SessionOverview* and *UserSession* (in case of the history being shown).

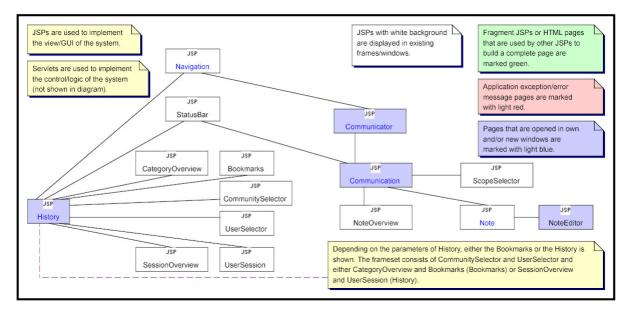


Figure A.3.2 (2): The JSPs modelling the GUI of teamXweb (Part 2)

Appendix A.3.3: Controller

The controller part of *teamXweb* has been implemented using Servlets. While in some cases, JSPs directly call other JSPs on user actions, the general pattern is that whenever the user invokes a functionality of the system, a Servlet is called that will

process the user's request and send the user a JSP as updated view. The reason why this has not been achieved consistently is limited time. Therefore, the current implementation of *teamXweb* only partially implements the MVC pattern.

However, in the parts of *teamXweb* implementing the controller part of the MVC pattern, an additional layer of abstraction has been added. Servlets are tied very closely to the Web environment and HTTP. To encapsulate this technology from the actual application, each Servlet has a corresponding helper servlet, called *NameSupport*. For an illustration of this pattern, see figure *A.3.3*. *NameServlet* gets requests encapsulated in objects from the Servlet container, which in turn gets his requests from the client via HTTP. *NameServlet* then determines how the request must be handled and calls the relevant method in *NameSupport*. For a more detailed illustration of TrackingServlet and TrackingSupport, see figure *A.4* (3).

By this encapsulation, much of the functionality of *teamXweb* could easily be integrated into a custom browser, a plugin or any other architecture that is not in need of communicating via HTTP. The surrounding application would simply call the methods of the helper classes, as it is currently done by the Servlets.

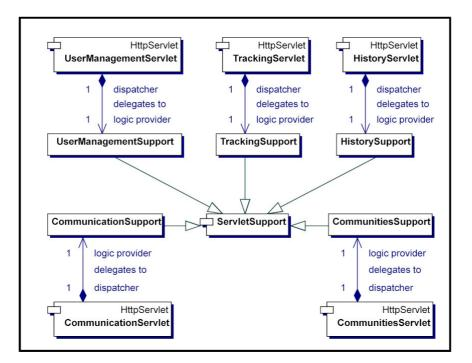


Figure A.3.3: Controller Part of the teamXweb User Interface

Appendix A.4: Retrieving and Processing Web Pages

The most important functionality required for the meta-browser architecture outlined in chapter 3.3 is replacing all links in the viewed documents with links that load the pages from the system, so that the user stays within the metabrowser. If this fails, the server no longer gets notifications while the user browses the Web, and Web pages can no longer be modified in a way that assures the metabrowser remains intact. Therefore, this functionality has been chosen as an example illustrating how *teamXweb* was implemented and how some of the technologies are used on a more detailed, technical level, including some source code fragments. This section describes the whole process of loading Web pages with *teamXweb*, both from the client's and from the server's perspective.

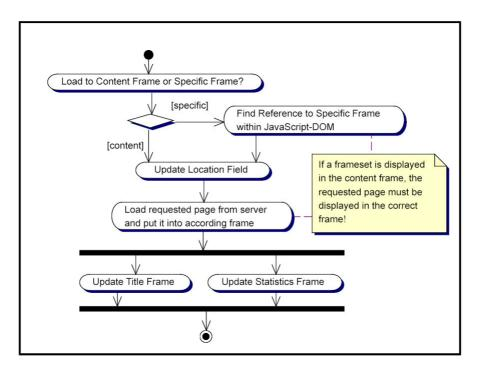


Figure A.4 (1): Loading a Web Page (Client Perspective)

On the client, if the new page to be displayed is part of a frameset, the relevant frame must first be found. This is done with JavaScript, looking for the frame in the document's (HTML-)DOM. After that or if the page is loaded directly into the content frame, the location field that shows the URI of the currently viewed document is updated. Finally, the request is sent to the *teamXweb*-server. The page the server returns updates the title frame with the document's title and the statistics frame with the statistical data for the currently viewed document (or frameset). As this is done with further requests to the server, it is done more or less parallel. This whole process is illustrated with figure A.4 (1).

The following JavaScript method implements the logic on the client and is included by the server with each document it sends to the client (among other methods). Hyperlinks in the document on the client call this method when the user uses them and they have no specified target(-frame). The method used for framesets (and opening new windows etc.) is much more complex and therefore not useful for this illustration.

```
/* Loads url to the content frame, with optional additional params.
 * Parameters:
 * key:
              the ID of the link (unique within the document)
 * url:
              the URI of the document to be retrieved and processed
              any parameters with the URI ('?par1=val1&par2=val2'-Syntax)
 * params:
 * userAction: what exactly the user has done (e.g. following link,
              using bookmark, using history, opening window)
 * /
function loadURIToContentFrame(key, url, params, userAction) {
   // %placeholder% is replaced by the server before the page is sent to the client
    var newLocation = "tracking?%PAR_ACTION%=%ACT_FOLLOW_LINK%"
                          + "&%PAR_USER_ACTION%=" + userAction
                          + "&%PAR WINDOW%=%window%"
                          + "&%PAR_LINK_KEY%=" + key
                          + "&%PAR_FROM_FRAME%=%fromFrame%"
                          + "&%PAR_TARGET_FRAME%=%fromFrame%"
                          // add ignored value to avoid browser caching
                          + "&ignore=" + Math.round(Math.random()*100000);
    // section is the fragment within a page ('http://[...]/fileName#section')
    var section = extractSection(url);
    if (section) {
        newLocation += "&%PAR_SECTION%=" + section;
```

}

```
}
if (params) {
    newLocation += params;
}
newLocation += "&&PAR_RESOURCE&=" +url; // must always be last for #section to work
// update location field
if (top.TWFrameNavigation.document.FormLocation) { // HTML navigation-UI
    top.TWFrameNavigation.document.FormLocation.LocationField.value = url;
}
if (top.TWFrameNavigation.document.flashNav) { // Flash navigation-UI
    top.TWFrameNavigation.document.flashNav.Setvariable("url", url);
}
// request the page from the server (to the Content-Frame)
top.TWFrameContent.location.href = newLocation;
// show the text "Loading Page..." in the title-frame
top.TWFrameTitle.location.href = "tracking/browserTitle.jsp?title=LoadingPage";
```

When a page has been loaded into the client and is being displayed, the following JavaScript code is executed (this is done by not encapsulating it within a method):

The first statement loads a JSP to the title frame that displays the title of the displayed page. %TITLE% is replaced by the server with the title of the document before the document (including this code) is sent to the client.

To understand the following two statements, one must know that loading the statistical page is triggered from a form below that statistical page, in which the user can select the scope for which the statistics shall be applied (only himself, a community or all users). The first of the two statements sets the value of a hidden input field (random) in that form (FormLinksScope) to a random value to assure that the browser will not use its cache. Then, it simply submits the form - and the statistics are reloaded, just as if the user had selected another scope.

No further parameters are required because the server stores the state, in particular which document the user is currently viewing. This leads to the discussion what happens on the server...

The Activity Diagram in figure A.4 (2) illustrates what happens on the server when a page is retrieved and processed. This will be explained in detail shorty, but first the Java classes implementing this functionality shall be introduced:

The Class Diagram shown in figure A.4 (3) gives an overview of the classes on the server involved in retrieving and processing documents from other Web servers. It also illustrates the pattern encapsulating the functionality from the servlets mentioned in appendix A.3.

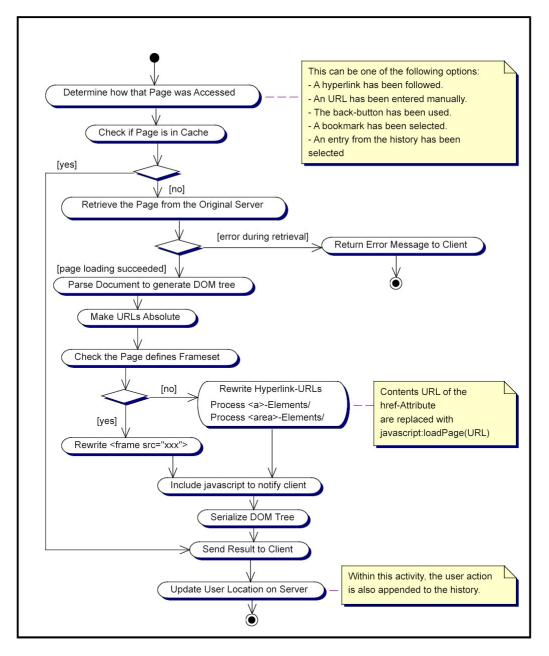


Figure A.4 (2): Loading a Web Page (Server Perspective)

The diagram shows three classes:

- TrackingServlet: Instantiated by the Servlet container. Whenever a HTTP request from a client is sent to the server, either doGet(...) or doPost(...) are called (depending on the HTTP request method), with two parameters: the request encapsulated in an object and an object for sending the result. Within these methods, TrackingServlet checks what kind of *action* is requested and extracts further parameters from the request object. Then the method of TrackingSupport required for the given *action* is called with the relevant parameters.
- TrackingSupport: Provides the methods relevant for tracking a user browsing the Web. requestPage(...) and followLink(...) delegate the work involved with retrieving and processing a Web page to the PageProcessor.
- PageProcessor: Loads pages from their original server and applies all relevant processing as described below. Furthermore, this class provides caching for Web pages to avoid the significant processing task. The class provides the actual logic

for retrieving and processing the documents and its function is explained in detail in the remainder of this section.

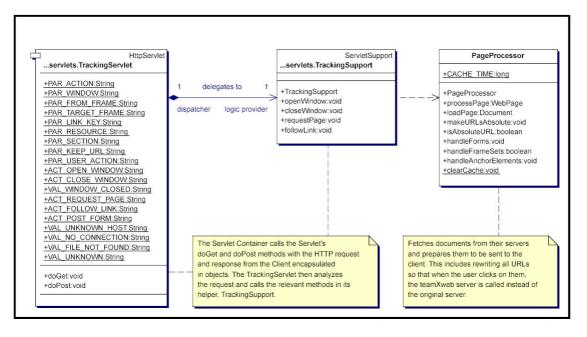


Figure A.4 (3): Classes implementing the Proxy and URI-Rewriting Logic

The server must know what kind of navigation event caused loading of the new page (%PAR_ACTION% / %PAR_USER_ACTION%). For this, various methods exist that are called on the server. This functionality is implemented with methods of class TrackingServlet that looks similar to the following code fragment (which is a "polished" version of the original doGet(..) method):

```
public void doGet(HttpServletRequest request, HttpServletResponse response) {
    // get all parameters from the HTTP request encapsulated in the request object
    final String action = request.getParameter(PAR_ACTION);
final String window = request.getParameter(PAR_WINDOW);
final String fromFrame = request.getParameter(PAR_FROM_FRAME);
    final String targetFrame = request.getParameter(PAR_TARGET_FRAME);
    final String key
                             = request.getParameter(PAR_LINK_KEY);
= request.getParameter(PAR_SECTION);
    final String section
    final String userAction = request.getParameter(PAR USER ACTION);
    final URI resource = new URI(request.getParameter(ran_resource, , , )
final boolean keepURI = "true".equals(request.getParameter(PAR_KEEP_URI));
    final boolean closeResponse = "true".equals(request.getParameter(PAR CLOSE RESPONSE));
    // get the session so that the current user can be obtained
    // (this must be done this way due to the statelessness of the HTTP-protocol)
    final HttpSession session = request.getSession();
    final User user = (User) session.getAttribute(UserManagementServlet.SES_USER);
    // prepare the output
    // set the MIME type of the resulting Web page
    response.setContentType("text/html");
    final PrintWriter toClient = response.getWriter();
    // now forward the request in an object oriented manner to TrackingSupport,
    // hiding all HTTP-specific stuff
    if (action.equals(ACT OPEN WINDOW)) {
         support.openWindow(toClient, user, window, resource,
                                       section, keepURI, userAction);
    } else if (action.equals(ACT CLOSE WINDOW)) {
         support.closeWindow(toClient, user, window, closeResponse);
    } else if (action.equals(ACT_REQUEST_PAGE)) {
         support.requestPage(toClient, user, window, resource,
                                             section, targetFrame, userAction);
```

With the URI that is being requested, the server first checks if that page is cached and if so, and if the version of the document in the cache is still current, it is directly sent to the client.

If no current version of the document is available in the cache, the page is retrieved from the original server. If there is a problem retrieving the page from its original server, an error message is returned to the client. Otherwise, the document can be parsed with JTidy and further processing can take place in the DOM tree. This is done in the following method of class PageProcessor (simplified for illustration purposes: the original method is more generic):

```
/**
 * Loads and parses url from the original server.
 * @param url the location of the document
 * @return the document as DOM
 */
public Document loadPage(URI url) throws IOException {
    final InputStream input = url.openStream();
    final BufferedInputStream in = new BufferedInputStream(input);
    final Tidy tidy = new Tidy();
    final Document page = tidy.parseDOM(in, null);
    return page;
}
```

All relative URIs must be made absolute. This is because the page has been loaded from the *teamXweb* server, and any relative URIs would thus point to files on *teamXweb* that obviously do not exist. As the HTML-DOM tree is used, this is a very straightforward task as the following code fragment illustrates (code has been simplified for illustration purposes: the original method is more generic):

```
/**
 * Makes content of the href attribute of the a element absolute.
 * @param url the original URI of doc which is used as base for relative URIs
 * @param doc the document referred to by url, parsed with JTidy
 */
public void makeURIsAbsolute(URI url, Document doc) {
    final NodeList elements = doc.getElementsByTagName("a");
    Element element = null;
    for (int i = 0; i < elements.getLength(); i++) {
        element = (Element) elements.item(i);
        String attributeValue = getAbsoluteURI(url, "href");
        if (attributeValue != null) {
            element.setAttribute(attributeName, attributeValue);
        }
    }
}</pre>
```

If the page in question defines a frameset, the contents of the src attributes of frame elements must be replaced so that they are retrieved from the *teamXweb* server. Otherwise the href attributes of a (anchor) and area (image map) elements must be replaced with a JavaScript call that does what has been previously explained for the

client context. This is done in a method that looks a bit like the following code fragment (simplified significantly):

```
/**
 * Rewrites the URIs in usual links so that they stay within the system.
 \ast @param page the (model-)representation of the document on the server
 * @param doc the DOM-representation of url
 * @param fromFrame the frame in which url resides
 * /
public void handleLinkElems(WebPage page, String title, Document doc, String fromFrame) {
    // do for all "a" elements in the document
   NodeList anchors = doc.getElementsByTagName("a"); // or "area"
   for (int i = 0; i < anchors.getLength(); i++) {</pre>
        Element anchor = (Element) anchors.item(i); // get element
        String href = anchor.getAttribute("href");
                                                      // get its href-attribute
        if (href != null && !href.equals("")) {
            String target = anchor.getAttribute("target"); // save target
            // if a target attribute exists, it must be removed - or else,
            // the new document will be loaded to a frame we cannot control!
            anchor.removeAttribute("target");
            // get a unique key for the link
            String key = page.addLink(href, findAnchorText(anchor), target);
            String params = "";
            final int paramStart = href.indexOf("?");
            if (paramStart > -1) {
                params = "&" + href.substring(paramStart+1);
                href = href.substring(0, paramStart);
            }
            // now, if it is an http-URI, wrap it into the javascript-statement
            // mailto, ftp and other protocols are ignored!
            if (href.startsWith("http")) {
                // CASE 1: page is loaded to content frame (simple)
                if ((target == null || BrowserFrame.TOP.equals(target))
                    && fromFrame.equalsIgnoreCase(BrowserFrame.TOP)) {
                    href = "javascript:loadURIToContentFrame('"+key+"',
                         +href+"', '"+params+"', '"+BrowserWindow.FOLLOWED_LINK+"')";
                } else { // CASE 2: page is loaded to some frame
                    href = "javascript:loadURIToTarget('"+key+"',
                                                                   7 11
                         + (target == null ? fromFrame : target)
                         + "', '" + href + "', '" + params + "', '"
                         + BrowserWindow.FOLLOWED_LINK+"')";
                }
            }
            // update the document with the new href-value
            anchor.setAttribute("href", href);
       }
    }
}
```

The relevant JavaScript methods are included with the processed document. This is because from a document, only JavaScript methods defined in that document can be accessed. Furthermore, the method calls that will update title and statistics frame at the client are included (see above). Then, the DOM tree is serialized and sent to the client.

Finally, the relevant updates to the server model must be applied. This includes updating the current location of the user on the Web as well as appending the currently viewed page to the history of the current session. This whole process is illustrated in figure A.4 (2).

Appendix B: Full Feature-Matrix

To illustrate how *teamXweb* integrates collaboration features compared to other systems, a feature matrix with the most important features has been created. A less detailed overview that also compares *teamXweb* to major Web communitities has been included in chapter 4.6. In the rows of the matrix a set of features is listed. The columns contain whether a given feature is implemented or not in *teamXweb* (ALPHA 5) and four Web browsers, namely Mozilla 1.2 (alpha), Opera 6.0, Internet Explorer 6.0 and Amaya 6.4. Netscape 4.x was not included because it is out of date.

		Browsers									
		teamXweb	Mozilla	Opera	IE	Amaya					
	1 Common Browser Functionality										
	1.1 Browsing										
	1.1.1 Enter URI Manually		•	✓	✓	✓					
	1.1.2 Follow Link			✓		>					
	1.1.3 Open New Browser Window		▶		✓						
	1.1.4 Open Link in New Window			✓		>					
	1.1.5 Save Linked Document to Disk		>	◄	✓	>					
	1.1.6 Display most Web Pages as Intended		V	✓	✓						
	1.2 History and Bookmarks		,								
	1.2.1 History										
	1.2.1.1 Back Button		✓	•	✓						
	1.2.1.1.1 Stack Based		✓	•	✓						
	1.2.1.1.2 Recency Based										
F	1.2.1.2 History of Sessions										
e.	1.2.1.3 Browse History		✓		•						
a t	1.2.1.3.1 History Grouped by Sessions	✓									
ι u	1.2.1.3.2 History Grouped by Windows										
r	1.2.1.3.3 History Grouped by Domains										
e s	1.2.1.4 Supports Framesets in History	✓			2						
	1.2.1.5 Access History Anywhere	✓									
	1.2.1.6 Share History with Communities										
	1.2.1.7 History Logging can be Switched Off			✓							
	1.2.2 Bookmarks	-									
	1.2.2.1 Store Bookmarks		•	✓							
	1.2.2.2 Store Bookmarks on Framesets										
	1.2.2.3 Modify Bookmarks			✓							
	1.2.2.4 Categorize Bookmarks	V 3	✓	✓							
	1.2.2.5 Notification on Bookmark Change ⁴		✓								
	1.2.2.6 View Bookmarks Overview, with Descriptions	V	⊻								
	1.2.2.7 Access Bookmarks Anywhere	✓									
	1.2.2.8 Share Bookmarks with Communities	V									

Table B (1): Feature-Matrix of Common Browser Functionality

Footnotes:

1 Many Web browsers implement features not documented in the Web standards (e.g., HTML 4.01 or XHTML 1.0), and many Web designers use these features. Therefore, when Web pages are shown on other browsers they may not look as intended. To the user, it makes no difference whether the document is not conforming to the standard - he wants to see the document rendered nicely. As many Web designers test their pages mainly on the Internet Explorer, that is the browser with the best "user experience" concerning display Web pages as intended. Mozilla and Opera do have some problems with some pages but still display most pages the way they were designed. Amaya strictly implements the standards and thus fails with many pages, and *teamXweb* fails particularly with non-standard navigation (e.g., Flash, JavaScript or Java).

2 Internet Explorer stores the pages that are retrieved. That way, the single documents displayed in a frameset can be restored from the history. However, the whole frameset can not be restored.

3 Currently only in a flat categorization - future versions will provide hierarchial categorization.

4 Allows the user setting a date when the document is checked for changes and if changes have occured, the user is notified.

	Browsers						
	teamXweb	Mozilla	IE	Amaya			
2 Collaboration		·	-		<u>.</u>		
2.1 Work with Communities (create, modify, join)	✓						
2.2 Sending Messages to Other Users	V 1	2	2				
2.3 Sending Messages to Community							
2.4 Accessing Messages Anywhere							
2.5 Synchronous Communication [Chat]	V 3	✔ 4	5				
2.6 Chat with Users on Same Page	V 3						
2.7 Annotations				1			
2.7.1 Annotations linked to Document Fragments							
2.7.2 Annotations linked to Documents							
2.7.3 Annotations linked to Domains	✓						
2.7.4 Private Annotations	✓				✓		
2.7.5 Community Annotations							
2.7.6 Public Annotations							
F 2.8 Integrated Interface							
e 2.8.1 Same Interface for Annotations and Messages							
t 2.8.2 Integrated Overview over Annotations and Messages	V						
e 3 Orientation / Statistics							
S 3.1 View Number of Visits (Self, Community, All)	◄						
3.2 View Number of Previous Visitors							
3.3 View Number of Current Visitors							
3.4 Links				-			
3.4.1 Overview of Links in the Current Document			Y				
3.4.2 See How Often Which Link was Followed							
3.4.3 See Links Leading to Document		6					
3.4.4 See How often Links of Document were Used							
3.4.5 See How often Links Leading to Document were Used							
4 Technical							
4.1 Available Platforms	All ⁷	All ⁸	Most ⁹	Few ¹⁰	Most 11		
4.2 Requires Installation			•				
4.3 Requires Authentification	V 12	13	13	13	14		

 Table B (2): Feature-Matrix for Collaboration, Orientation and Technical Details

1 Currently, only a proprietary messaging system is included. Integration of asynchronous communication via the standard protocols (SMTP, POP3, IMAP4) is planned for a future version.

2 Via the standard protocols SMTP, POP3 and IMAP4 (only Mozilla). EMail-adresses of other users must be known.

3 Not implemented, yet.

4 With an own client for the standard protocol IRC (no instant messaging).

5 With an own client for ICQ (instant messenger).

6 However, the number of links pointing to a document can be displayed.

7 *teamXweb* only requires a browser that supports JavaScript. Such browsers are available on all platforms, and therefore *teamXweb* is available on all platforms (at least: platforms with graphical user interfaces).

8 Mozilla builds are available for: Win32, MacOS 9.x, MacOS X, Linux (x86, sparc64, PowerPC), AIX, BeOS, BSD/OS (bsdi), FreeBSD, HPUX, NetBSD, OpenVMS, OS/2, Solaris. As the source code is available, it may be possible to compile Mozilla for other platforms as well.

9 Opera is implemented for the following operating systems: Windows, Linux, Mac, OS/2, Solaris, QNX, Symbian.

10 Windows (all 32 bit versions), Mac OS

11 Binary distributions of Amaya are available for: Linux, Sparc /Solaris, AIX, OSF1, Windows (NT, 95 and 98). As the source code is available, it may be possible to compile Mozilla for other platforms as well.

12 The system can be tested with a guest-account that requires no authentification. However, all guests share the same account and thus stored information may be lost from one session to another.

13 No authentification is required for common browser functionality. For communication features (e.g., eMail, chat or instant messaging), authentification is required.

14 No authentification is required for common browser functionality. However, for annotations that shall be stored on a public server, a server must be found out and configured and such a server may require authentification. This can be a problem as creating an account on that server is not integrated into Amaya.

Appendix C: Experiment and User Survey Raw Materials

Appendix C.1: Experiment Raw Data

The *teamXweb* prototype has one page that can be used for getting statistical data of the system. These JSP generated statistics are accessible via http://teamXweb.com/teamXweb/statistics/systemStats.jsp. Among other information, there is an overview of all users of the system and how often they have visited *teamXweb*, an overview of the communities and an overview of all visited Web sites and Web pages. These statistics are optimized for being viewed on the Web and therefore not included in the current work (the short version prints to about 25 pages). Various snapshots of this data at different phases of the experiment are available at http://www.teamXweb.com/doc/statistics/index.shtml.

Appendix C.2: Questionnaire used for the User Survey

The questionnaire that has been used for conducting the user survey is available at http://teamXweb.com/teamXweb/statistics/questionnaire2.jsp. It has been written in German language as the participants were German and more people are likely to respond to a questionnaire in their native language. There had been another questionnaire before that wasn't used for the results because all the questions covered in the first questionnaire were also covered in the second questionnaire, and there were only few responses to the first questionnaire.

The questionnaire basically looks like the results given in the next section.

Appendix C.3: Results of the Survey

This section contains the raw results of the user survey. As the survey has been conducted with German people, everything is in German. The numbers given are the number of people who answered the questions positively. The percent numbers given in parenthesis next to the numbers are related to the all respondents (i.e., 38). For a summary of the results (in English), see chapter *5.3*.

Allgemeine Angaben				
Beantwortete Fragebögen:	38			
eMail-Adresse:	X			
teamXweb-login (falls vorhanden):	X			
Hauptfach:	Informatik	29 (76.3 %)		
	Ethnologie	2 (5.26 %)		
	Anglistik	1 (2.63 %)		
	Computerlinguistik 1 (2.63 %)			
	Politikwissenschaft	1 (2.63 %)		
	Psycholinguistik	1 (2.63 %)		

Nebenfach:	Ifach: Computerlinguistik		
	Kommunikationswissenschaften	5 (13.2 %)	
	Statistik	4 (10.5 %)	
	Informatik	3 (7.89 %)	
	Mathematik	3 (7.89 %)	
	Biologie	2 (5.26 %)	
	BWL	2 (5.26 %)	
	Psychologie	2 (5.26 %)	
	VWL	2 (5.26 %)	
	Amerikanische Kunstgeschichte	1 (2.63 %)	
	Ethnologie	1 (2.63 %)	
	Jura	1 (2.63 %)	
	Mikrobiologie	1 (2.63 %)	
	Phonetik	1 (2.63 %)	
	Physik	1 (2.63 %)	
	Politologie	1 (2.63 %)	
	Technik	1 (2.63 %)	
Semester:	4. Semester 22 (57.9 %)		
	3. Semester 2 (7.89 %)		
	8. Semester 2 (7.89 %)		
	12. Semester 2 (7.89 %)		
	2. Semester 1 (2.63 %)		
	7. Semester 1 (2.63 %)		
	10. Semester 1 (2.63 %)		
	14. Semester 1 (2.63 %)		
Über welche Veranstaltung hattest	XML-Praktikum	3 (7.89 %)	
Du von teamXweb erfahren?	Programmierpraktikum	18 (47.37	
		(47.37 %)	
	Ethnologie@Internet	5 (13.16 %)	
		nd 1 (2.63 %)	
	L10n		
	Sonstige Feldversuchsteilnehmer	8 (21.05 %)	
Hattest Du einen Vortrag zu	ja 16 (42.11 %)		
teamXweb gehört?	nein 20 (52.63 %)		
Hast Du Dir die Projektseite mal	al ja 22 (57.89 %)		
angesehen?	nein 14 (36.84 %)		
	nem 14 (30.04 %)		

Frage 1 von 10: Hast Du teamXweb schon ausprobiert?

Ja, ich habe ein Account angelegt	15 (39.47 %)

Ja, mit dem Gast-Account	1 (2.63 %)
Nein, ich habe mir <i>teamXweb</i> noch nicht angesehen.	13 (34.21 %)
Nein, ich werde mir <i>teamXweb</i> nicht ansehen.	8 (21.05 %)

Frage 2 von 10 (nur Antworten, falls vorher Antwort 3 oder 4 gegeben wurde):

Wieso nicht (Mehrfachangaben möglich)?

Ich hatte leider keine Zeit.	3 (7.89 %)
Ich benutze das World Wide Web kaum, da lohnt sich das nicht.	0 (0 %)
Ich hatte Sicherheitsbedenken bzgl. meiner Privatsphäre.	3 (7.89 %)
Ich wollte nicht Versuchskaninchen spielen.	2 (5.26 %)
Ich wusste nicht, wozu das gut sein soll.	6 (15.79 %)
Mich interessiert sowas nicht.	3 (7.89 %)

Sonstiges: "ich habe noch nicht einmal das session-cookie für diese umfrage zugelassen... der hauptgrund war aber absoluter zeitmangel."

> "Den Punkt "Ich wusste nicht, wozu das gut sein soll" interpretiere ich dahingehend, dass ich sehr wohl begriffen habe, wozu teamXweb gut sein soll, aber nicht einsehe, wer diese Funktionalität wirklich benötigt. Soll heißen: Die Features sind zwar alle ganz nett, aber nichts was es für mich annähernd rechtfertigen würde, mich intensiv genug mit dem System zu beschäftigen um es effizient benutzen zu können.

> Allgemein interessieren mich solche Ansätze aber auch nicht. Ich benutze ja noch nicht mal einen Instant Messenger wie ICQ."

"teamXweb ist wie der Name schon sagt für ein ganzes Team gedacht. Ich habe allerdings niemals in einem geeignetem Team gearbeitet um die Vorteile teamXwebs nutzen zu können. Für das Programmierpraktikum an dem ich Teilgenommen habe, haben wir das Internet kaum benötigt (allerhöchstens nur die Java API)."

"Da es in unserem Programmierpraktikum sehr selten etwas im Internet zu suchen gab, war es nicht sinnvoll team Xweb einzuführen."

"ich habe grundsätzlich Cookies und Javascript deaktiviert und möchte das auch nicht ändern."

Frage 3 von 10 (Nur Antworten, falls man nur das Gast-Account getestet hat):

Wieso hast Du kein eigenes Account angelegt (Mehrfachangaben möglich)?

Ich bin noch nicht dazu gekommen (oder: habe sowieso keine Zeit).	0 (0 %)
Ich benutze das World Wide Web kaum, da lohnt sich das nicht.	0 (0 %)
Ich hatte Sicherheitsbedenken bzgl. meiner Privatsphäre.	0 (0 %)
Ich wollte nicht Versuchskaninchen spielen.	0 (0 %)
Ich wusste nicht, wozu das gut sein soll.	0 (0 %)
Mich interessiert sowas nicht.	0 (0 %)
Mich hat der Versuch mit dem Gast-Account abgeschreckt.	0 (0 %)

Sonstiges:

Frage 4 von 10 (nur Antworten, wenn man ein Account auf *teamXweb* hat): Wie oft hast Du *teamXweb* benutzt?

1-4 Sessions.	13 (34.21 %)
5-10 Sessions.	1 (2.63 %)
Mehr als 10 Sessions (weiter mit Frage 6 [#F6]).	1 (2.63 %)

Frage 5 von 10 (nur Antworten, wenn man *teamXweb* weniger als 10 Mal benutzt hat):

Wieso nicht öfters (Mehrfachangaben möglich)?

<i>teamXweb</i> war mir zu kompliziert.	1 (2.63 %)
teamXweb hat mir persönlich nichts gebracht.	4 (10.53 %)
Ich habe meine Zugangsdaten vergessen.	2 (5.26 %)
Da waren zu wenige Leute, die ich kannte.	1 (2.63 %)
Da war zu wenig Inhalt, der mir etwas gebracht hätte.	4 (10.53 %)

Sonstiges: "bislang zu selten Gelegenheit. Der Nutzen von teamXweb hängt entscheidend von den Inhalten ab, die wegen der kurzen Zeit verständlicherweise noch nicht sehr üppig waren "

"Lesezeichen damals noch nicht exportierbar"

"Ich denke, das TeamXWeb vor allem für Arbeitsgruppen gut geeignet ist, die gemeinsam über ein homogenes Thema recherchieren. Da ich momentan nicht in so einer Arbeitsgruppe bin, fehlt da die Motivation. Ausserdem ist es umständlicher zu bedienen als ein normaler Browser und alles wird mitgeloggt, deshalb nehme ich es auch nicht für Recherchen zu anderen Themen, an denen ich alleine arbeite."

"Ich glaube perönlich, dass die Abwesenheit eines konkreten Projektes den Ausschlag gegeben hat.Ökonomisch ausgedrück scheint die Angebotsseite nicht auszureichen – eine direkte Nachfrage wäre dringend notwendig gewesen.

Ich habe überlegt es mit meinen Arbeitskollegen auszuprobieren, da wir häufig auf die gleichen Seiten zugreifen. Ich habe mich aber aus diesen Gründen dagegen entschieden:

1) Unbekanntes Konzept, d.h. ich muss es positiv darstellen und "vermarkten". Dadurch übernehmen ich aber auch die Verantwortung dafür.

2)Wir benutzen in erster Linie online Literaturrecherchetools, die praktisch alle entweder Java oder Java-Skript verwenden.

3)Das System war zu anfällig. Ich hab' dir ja 1-2 mal deswegen gemailt. Der Punkt ist, dass ich nicht das Gefühl hatte, das meine möglichen Kooperationspartner in IT-Sachen eine genügend große Toleranzgrenze für so etwas haben."

"ich werde es ab jetzt regelmaessig benutzen!"

"mein Surfverhalten ist ganz anders: ich brauche mehr browserfenster und ich will schnell zum Ziel: teamXweb ist eher eine eigene Anwendung zur Nutzung des Internet. Ich mag mich nicht umstellen, weil ich keine Zeit verlieren will (könnte sich ändern, wenn das Internet mehr im Vordergrund steht...)" "die ladezeiten waren zu lang und das layout ist ziemlich unübersichtlich und unelegant."

Frage 6 von 10: Wie gut haben Dir folgende Teile von *teamXweb* gefallen bzw. wie wichtig waren Sie Dir bei der Benutzung?

Erläuterung:Es gibt hier für jeden Teilbereich von *teamXweb* zwei Werte: als wie wichtig hast Du den jeweiligen Bereich empfunden, und wie gut hat Dir die Umsetzung im Prototypen von *teamXweb* gefallen. Diese Unterscheidung ist wichtig, weil in einer späteren Implementierung bestimmte Sachen ganz anders umgesetzt werden könnten.

Hier jeweils den zutreffenden Wert auf der Skala anklicken, die von "gut" bis "schlecht" bzw. von "wichtig" bis "unwichtig" geht. Die einzelnen Punkte könnt ihr auch mit Noten von 1 bis 6 interpretieren (ganz links wäre dann also "sehr gut", die zweite von links "gut" usw. bis ganz rechts dann "ungenügend").

	1							
Das Benutzerinterface:	wichtig	9	7	0	0	1	0	unwichtig
	gut	0	5	8	2	2	0	schlecht
Dass man es ohne Installation	wichtig	8	5	2	0	2	0	unwichtig
direkt im Web starten kann:	gut		6	1	1	0	0	schlecht
Dass man Bookmarks mit anderen teilen kann:	wichtig	4	8	2	2	1	0	unwichtig
	gut	4	9	2	1	1	0	schlecht
Deep man paine aigenen Beelimerke	r	1	1			1	1	1
Dass man seine eigenen Bookmarks überall benutzen kann:	wichtig	8	5	1	1	1	0	unwichtig
	gut	4	6	4	1	1	0	schlecht
Deee man die Uistary mit			1					ĺ
Dass man die History mit anderen teilen kann:	wichtig	0	2	7	2	3	2	unwichtig
	gut	2	5	5	3	1	0	schlecht
Dass man seine eigene History	wichtig	1	2	7	5	0	1	unwichtig
überall verfügbar hat:	gut	1	6	7	1	0	1	schlecht
	gui		0	1	<u>'</u>	U		Semeent
Die Kommunikation innerhalb	wichtig	4	6	3	1	1	1	unwichtig
von Communities:	gut	1	3	8	4	0	0	schlecht
Die Kommunikation bzw. Notizen		F	-	0	4	4	0	
auf Webseiten und Domains:	wichtig	5	-	2	1	1	0	unwichtig
	gut	2	7	6	0	1	0	schlecht

Frage 7 von 10: Was könnte Dich motivieren, *teamXweb* öfters bzw. überhaupt zu benutzen (Mehrfachangaben möglich)?

Nichts.	1 (2.63 %)
Mehr, bessere Features (bitte Fragen 9 und 10 beantworten!).	6 (15.79 %)
Mehr Leute, die es schon benutzen.	13 (34.21 %)
Freunde, die es benutzen und es mir empfehlen.	15 (39.47 %)
Wenn ich Geld dafür bekomme.	4 (10.53 %)
Wenn ich Geld dafür bezahlen muss - nur wenn es etwas kostet, ist es auch etwas wert!	0 (0 %)

auf den sonst niemand zugreifen kann.		
Frage 8 von 10: Weitere Ideen/Wünsche?		
"Tastaturunterstützung"		
"werde mir zeit nehmen um es richtig auszuprobierne"		
"eien dezente einbindung in den internetexplorer ?"		
"Mein normaler WebBrowser gefällt mit sehr gut, und von Features von teamXweb finde ich auch klasse. Am liebsten hätte ich es, wenn teamXweb für mich "trans ich wo verwende und ich trotzdem all die features habe. Fi einen link (fast unsichtbar) hinter dem sich die ultimative K Bookmarks möchte ich am liebsten im-/exportieren können die "Lebenszeit" des teamXweb-Projektes gesichert zu bestehenden Bookmarks gleich losarbeiten zu können (Netscape-format?)	sparent" ist, egal welchen Bro Fazit: teamXweb reduziert sic Kommunikationsplattform befi n, um deren fortbestand auch wissen, bzw. um mit mit	owse h au ndet übe einer
Alle Seiten müssen korrekt dargestellt werden, dafür v Software (Plugin o.ä.) NICHT!!! auf meinem Rechner install		zlich
"Ein Plug-In oder eine andere Client- bzw. lokale Lösung au daß man sich nicht jedesmal anmelden müßte, bevor man müßig – ich hab's auch einfach irgendwann vergessen."		
"1. schnellere ladezeiten 2. schöneres layout und schmalere balken oben und unten 3. mehr übersichtlichkeit 4. klarheit darüber, wann man für andere sichtbar ist, oder 5. behebung von darstellungsfehler, zB umlaute	nicht.	

Frage 9 von 10: Welche Verbesserungen / neuen Features würdest Du Dir von teamXweb wünschen?

4 (10.53 %)
6 (15.79 %)
4 (10.53 %)
7 (18.42 %)

Frage 10 von 10: Weitere Vorschläge, Anmerkungen, Kommentare, Fragen (auch zum Fragebogen):

"auf keinen fall sollte zusatzsoftware (bes. plugins) nötig sein, damit die platformunabhängigkeit weiterhin gewährleistet ist. ... von einer java-vm mal auf dem client mal abgesehen."

"- graphische Darstellung der Zugriffshäufigkeiten einzelner Seiten

- Seitenbewertung und aktuelle Bestenliste

- Warum erscheinen Seiten, die in der Liste der ausgehenden Verweise einer Seite ausgewählt werden, in einem normalen Browserfenster (ohne TeamXWeb)?"

"Sorry, aber ich denke, dass teamxweb nur eine Kombination von Diensten ist, die es schon gibt:

Wenn ich einen Kollegen eine URI geben will, maile ich sie ihm. Wenn ich mit ihm chatten will, benutze ich IRC usw...

der Vorteil bei diesen Methoden ist, dass man sich nirgends anmelden muss und dass auch keine zusaetzlichen Installationen noetig sind.

mfg, Christopher"

"Das schwerste ist es sicher das bestehende Userverhalten auf Deine Wünsche umzubiegen"

"zb ein (httpS)-webinterface fuer einen pop/imap (evtl mit ssl) mailaccounnt MEINER wahl. das waer sehr praktisch, auch wenns wahrscheinlich etwas "abseits" des projekts ist ;-)"

"Hi Holger,

sorry, hatte wirklich keine Zeit, mir das näher anzuschauen, drum auch nur diese dürftigen Angaben. Aber wenn dir das was hilft (wie du's in Gurus geschrieben hast), bitte... ;-)

Toby (W.)"

"bei frage 6.1: man sollte trennen zwischen Aussehen, Robustheit/Bugs und Uebersichtlichkeit/Einfachheit der Bedienung"

"paar Ideen:

 warum nicht Nutzerinterface in eigenem Browserfenster und die Website ganz normal im zweiten Browser, der mit nem Plugin o.ä. einen Seitenwechsel an den Server schickt und damit das Userinterface aktualisiert?

 teamXweb müsste weniger sichtbar sein, aber mir das gefühl eines unglaublichen mehrwertes bringen, damit ich unglaublich motiviert damit arbeite"

"Also, die Idee finde ich grundsätzlich gut. Allerdings ist das alles noch sehr schlecht und unfreundlich umgesetzt (es ist eine große Leistung, keine Frage, und es funktioniert gut, aber ist überhaupt nicht intuitiv oder übersichtlich). Z.B. hatte ich bei den ersten Versuchen (und die zählen!) überhaupt keinen Überblick, ob die Messages und Seiten nun nur innerhalb von meiner Community stattfinden oder allgemein. Da braucht man glaub ich eine klarere Trennung. Ich will nur in einer Community sein, sonst wird es unübersichtlich.

Wenn ich auf eine Community klicke, erwarte ich z.B., dass alle Nachrichten die dazu Bezug haben, agezeigt werden. Aber ich sehe nur die Mitglieder.

Dann hab ich ein Weile gebraucht um die Community-bezogenen Bookmarks oben im Pulldown zu finden. Das alles sollte schon so eingestellt sein, weil ich das Ding ja benutze, um mit anderen bookmarks zu teilen. Die Sache mit der History finde ich ganz problematisch. Das hält einem am meisten von der wirklichen Benutzung ab. Überhaupt ist diese Browser im Browser-Sache recht unpraktisch. Viel besser fände ich ein Plugin: Man arbeitet wie gewohnt mit seinem Browser, kann aber bei Bedarf eine seite mit einem Kommentar an eine Community weiterleiten. So etwas wie Alexa, das als tool oben im Browser integriert wird. Oder meinetwegen auch ein eigenständiges Programm, welches die aktuelle Browserzeile ausliest.

Die grundsätztliche Idee vom kooperativen Browsen finde ich dagegen sehr gut und wichtig.

Während das eigentliche Fenster mit den Messages sehr übersichtlich und vertraut ist, hatte ich große Probleme, die ganzen verschiedenen Formen und Typen von Notizen, Meldungen, Domains (communicator.jsp) - die ja wieder aus verschiedenen Communitys kommen können und von mir, von Personen, von Gruppen, auseinanderzuhalten. Schlimmer noch, ich empfand es als zu viel Information, wollte es gar nicht auseinanderhalten.

Die eigentliche Brwosing-Funktion funktioniert dagegen ganz gut. Schön auch, dass er sich farblich von den ganzen Notizen-Seiten abhebt.

Außerdem ist es anscheinend nicht möglich, Seiten- und domain-Notizen anzuklicken. Vermutlich ist es technisch nicht möglich, diese dann im Browser-Browser-Fenster anzuzeigen?

Schön ist die Möglichkeit, im Browser die Begrenzungen zu verschieben, allerdings habe ich das erst spät bemerkt.

Insgesamt sehe ich die Hauptprobleme also in der Tatsache, dass ich beim Surfen meine Wege nicht für Fremde aufzeichnen will. Zweitens in der fehlenden Übersichtlichkeit vor allem bei den zahlreichen unterschiedlichen Notizen. Wichtigstes Problem ist aber, dass ich beim Browsen nicht auf meinen eigenen Browser verzichten will. Dann könnte ich mir ein Plugin, welches sich auf die wesentlichen Punkte des Informationsaustauschs beschränkt, als sehr nützlich vorstellen. Wesentlich wäre für mich:

URI an die community senden

URI kommentieren, mit Möglichkeit einen Thread daran anzuschließen.

Allgemein diskutieren.

ein weiteres Problem haben wir in unserem Ethnologie-Seminar bemerkt: Die Gruppe kommunizierte - wenn überhaupt über Mailinglist. So lange der Umgang mit dem TeamxWeb Tool nicht selbstverständlich ist, sollte man sich überlegen, die Kommunikation automatisch an die Mailingliste zu spiegeln, um auch technisch ageneigte Mitglieder miteinzubeziehen und um nicht zwei verschiedene Plattformen bei der gemeinsamen Kommunikation zu haben."

Table C.3 (1): Raw Results of the User Survey

Appendix D: Simple Report Format (SRF)

SRF[Simple Report Format] is an XML application that was developed and used to format both the project thesis (*[Wagner2002]*) and this diploma thesis. It consists of a *DTD[Document Type Definition]* which is based on XHTML but adds many tags that were missing in XHTML. In particular, tags for a structure of the document are added. Furthermore, an *XSL[eXtensible Stylesheet Language]* stylesheet has been developed which is used to convert a document formatted with SRF to XHTML that can be displayed in any common Web browser.

The XSL stylesheet implements the following features:

- Modelling the structure of the document with *chapter*, *section* and *subsection*, as well as *appendix*, *appsection* and *appsubsection*. These are automatically enumerated.
- Automatically building a table of contents with hyperlinks to the sections. Furthermore, a brief table of contents can be generated that only contains *chapters* and *appendices*.
- Acronyms and abbreviations that are automatically expanded for printing, while being displayed as a popup on screen. Acronyms and abbreviations can be included in an index.
- Definitions are also included in an index. That way, an index of keywords can easily be built. For each definition, the section in which it was defined is shown in the index and a hyperlink to the definition is automatically generated.
- (HTML-)Tables and figures with captions and summaries, that are automatically enumerated with the section they are used in. Tables and figures are also included in an index. Figures can be scaled conveniently to fit on screen or paper.
- References and citations that automatically link to the bibliography.
- Footnotes that can be placed anywhere in the document and that link back and forth: if the user clicks on the number of the expanded footnote, the place where the footnote was used is shown.

Both the DTD and XSL stylesheet can be downloaded from: http://www.xml-formats.org/formats/srf/. It can be used free of charge.

Appendix E: Indices

Appendix E.1: Terms

The following list gives an overview of all terms that are used throughout this paper including links to the actual definitions as well as the sections where they have been given:

hub-and-spoke dynamic trees (chapter 1.2.5) moderated synchronous communication (chapter 2.4) (community) paths (chapter 1.1) account manager (appendix A.3.2) anchor (chapter 1.1) asynchronous communication (chapter 2.4) authentificated user (appendix A.1) authority (chapter 1.2.4) bibble (chapter 1.1) bibliographic coupling (chapter 1.2.4) bibliometrics (chapter 1.2.4) browser window (appendix A.3.2) browsing (chapter 1.1) browsing state (chapter 4.2) cache-busting (chapter 1.2.2) chance contact (chapter 1.1) client (chapter 1.1) closed groups (chapter 4.1) co-citation (chapter 1.2.4) collaboration (chapter 2.1) collaborative filtering (chapter 1.2.3) collaborative Web tool (chapter 1.1) communication view (appendix A.3.2) communicator (appendix A.3.2) communities (chapter 2.2) community (chapter 4.1) community manager (appendix A.3.2) consulting (chapter 1.1) content frame (chapter 3.3) content page (chapter 1.2.4) content-based recommender systems (chapter 1.2.3) control (chapter 2.6) cookie (chapter 1.1) cooperation (chapter 2.1) cooperative surfing (chapter 1.2.6) coordinated search (chapter 1.1) destination page (chapter 1.2.4) differentiated group searching (chapter 1.1) document (chapter 2.3.1) duration of existence of a community (chapter 2.2) duration of membership (chapter 2.2) early rater problem (chapter 1.2.3) episode (chapter 1.1) feedback (chapter 2.6) gray sheep (chapter 1.2.3) group recommendation (chapter 1.2.6) group searching (chapter 1.1) guest account (appendix A.1) head page (chapter 1.2.4)

history (chapter 2.3.3) history view (appendix A.3.2) host page (chapter 1.1) hotlist (chapter 1.2.1) hub (chapter 1.2.4) identified visitor (chapter 1.2.2) problem of identity of bookmarks (chapter 2.3.4) independent Web page (chapter 1.1) index page (chapter 1.2.4) individual trails (chapter 1.1) Java APIs (chapter 5.1) Java[tm] API for XML Processing (appendix A.2) joint search (chapter 1.1) level 0 Web tool (chapter 1.1) level 1 Web tool (chapter 1.1) level 2 Web tool (chapter 1.1) level 3 Web tool (chapter 1.1) level 4 Web tool (chapter 1.1) link (chapter 1.1) following a link (chapter 2.3.2) LiveConnect (appendix A.2) document locations (chapter 2.3.1) many-to-many communication (chapter 2.4) members (of a community) (chapter 2.2) membership (of a community) (chapter 2.2) moderated communication (chapter 2.4) moderator (chapter 2.4) navigation behavior (chapter 1.1) navigation event (chapter 4.2) navigation frame (chapter 3.3) note editor (appendix A.3.2) one-to-many communication (chapter 2.4) one-to-one communication (chapter 2.4) one-to-self communication (chapter 2.4) organizational home pages (chapter 1.2.4) orientation frame (chapter 3.3) page view (chapter 1.1) parasite (chapter 1.2.6) path model (chapter 1.2.3) personal home pages (chapter 1.2.4) product-related information exchange (chapter 1.1) progress-related information exchange (chapter 1.1) proxy (chapter 1.1) publisher (chapter 1.1) recency-based history (chapter 1.2.5) recipient (chapter 2.4) recommendation support systems (chapter 1.2.3) recommender system (chapter 1.2.3) recurrence rate (chapter 1.2.1) reference page (chapter 1.2.4) resource (chapter 1.1) scope of communication (chapter 2.4) scriptlets (appendix A.2) secret groups (chapter 4.1) document sections (chapter 2.3.1) sender (chapter 2.4) serendipitous altruism (chapter 1.1) server (chapter 1.1) server session (chapter 1.1) servlet container (appendix A.2)

session history (chapter 4.2) session visitor (chapter 1.2.2) simultanuous round-trip engineering (appendix A) site maps (chapter 1.2.5) source index page (chapter 1.2.4) sparsity problem (chapter 1.2.3) spatial layouts (chapter 1.2.5) stack-based history (chapter 1.2.5) startup-screen (appendix A.3.2) subgroups (chapter 4.1) subsite (chapter 1.1) synchronous communication (chapter 2.4) temporal organisation (chapter 1.2.5) Together Control Center (appendix A) tracked visitor (chapter 1.2.2) unidentified user (chapter 1.2.2) unmoderated communication (chapter 2.4) unmoderated communication (chapter 2.4) URI rewriting (chapter 3.3) user (chapter 1.1) user (appendix A.1) user session (chapter 1.1) Web Application Diagram (appendix A.3) Web browser (chapter 1.1) Web client (chapter 1.1) Web collection (chapter 1.1) Web content community (chapter 1.1) Web content mining (chapter 1.2.2) Web core (chapter 1.1) Web graph (chapter 1.1) Web mining (chapter 1.2.2) Web page (chapter 1.1) Web resource (chapter 1.1) web ring (chapter 1.2.4) Web site (chapter 1.1) Web site publisher (chapter 1.1) Web tool (chapter 1.1) Web usage (chapter 1.1) Web usage mining (chapter 1.2.2) Web user community (chapter 1.1)

Appendix E.2: Acronyms and Abbreviations

The following list gives an overview of all acronyms and abbreviations that are used throughout this paper including links to the first use as well as the chapter where it has occured:

API: Application Program(ming) Interface (chapter 1.2.6)
DOM: Document Object Model (appendix A.2)
DTD: Document Type Definition (appendix D)
e.g.: exempli gratia (chapter 1.1)
etc.: et cetera (and other things / and so forth) (chapter 1.2.2)
HTML: HyperText Markup Language (chapter 2.3.2)
HTTP: HyperText Transfer Protocol (chapter 1.2.2)
i.e.: id est (chapter 2.3.3)
IDE: Integrated Development Environment (appendix A)
IRC: Internet Relay Chat (chapter 6)

LEAD: Live Early Adoption and Demonstration (chapter 1.2.5) MVC: Model-View-Controller (appendix A.3) NCSA: National Center for Supercomputing Applications (chapter 1.2.1) SRF: Simple Report Format (appendix D) SSL: Secure Socket Layer (appendix A.2) UML: Unified Modelling Language (chapter 2.3.3) URI: Uniform Resource Locator (chapter 1) vs.: versus (chapter 2.4) W3C: World Wide Web Consortium (chapter 1.2.5) WWW: World Wide Web (chapter 1.2.1) XML: eXtensible Markup Language (chapter 4.4) XSL: eXtensible Stylesheet Language (appendix D) XUL: XML User-interface Language (chapter 6)

Appendix E.3: Tables

The following table gives an overview of all tables that are included in this paper with a link to the table, its caption and a summary describing the contents of the table:

Table	Caption / Summary
Table 1.1	Classification of Web Tools after [Cheung] This table gives an overview of WebTools as they have been defined by [Cheung]
Table 4.2	Navigation events captured by teamXweb This table gives an overview of the navigation events captured by teamXweb: Window opened, link followed, form filled, URI entered, back, forward, home, history state restored, bookmark state restored, window closed.
Table 4.6	Feature-Matrix comparing teamXweb, Major Web Browsers and Web Communities This table compares the features of teamXweb with with those of major Web browsers and communities.
Table 5.3 (1)	Majors of the Students Participating in the User Survey This table shows the majors of the students participating in the experiment.
Table 5.3 (2)	Participation in the User Survey This table shows the participation in the user survey, by groups and overall. Participation amounts to 25% both overall and approximately in all of the groups (range from 20% to 36%, mean is 26%).
Table 5.3 (3)	Evaluation of Collaboration Features This table compiles the results of the evaluation of features required for collaboration.
Table 5.3 (4)	Motivations to Use the System more often Results of the question what could motivate the users to use the system more often.
Table B (1)	Feature-Matrix of Common Browser Functionality This table compares the features concerning common browser functionality of teamXweb with Mozilla, Opera, Internet Explorer and Amaya.
Table B (2)	Feature-Matrix for Collaboration, Orientation and Technical Details This table compares the features concerning collaboration, orientation and technical details of teamXweb with Mozilla, Opera, Internet Explorer and Amaya.
Table C.3 (1)	Raw Results of the User Survey

This table contains the raw results of the user survey. It is structured

exactly like the questionnaire itself, but instead of checkboxes and radiobuttons to select, the results are included.

Appendix E.4: Figures

The following table gives an overview of all figures that are included in this paper with a link to the figure, its caption and a summary describing what the figure illustrates:

Figure Caption / Summary

Figure 3.1.1 Illustration of Locating the Server at the Web Server

The Web client communicates with the Web server on which also the components for collaborative features reside. When the client communicates with other Web servers, no collaboration features are available.

Figure 3.1.2 **Illustration of Locating the Server at an Intermediary Proxy** The client accesses all Web content via an intermediary proxy. That proxy also provides the components for collaboration. It forwards the requests from the client(s) to the servers and the responses from the servers to the clients.

Figure 3.1.3 **Illustration of a Peer-to-Peer Architecture** All collaboration components exist on all peers, data is shared between each of them. In this diagram, the peers are the Web clients and are implemented in a collaboration that also provides browsing functionality. However, the peer-to-peer architecture could also be used for Web servers or proxies. An optional mediator distributes addresses of the (peer-to-peer)

clients.

Figure 3.1.4Illustration of the Architecture with an Independent Server

A collaborative client application that directly gets the content from its sources communicates with an independent collaboration server that provides components for collaboration features.

Figure 3.3 (1) Illustration of the Meta-Browser Architecture

An independent server acts both as a proxy for the actual content and a Web application server for the collaborative features. On the clients, any Web browser can be used to display the collaborative Web application and the actual Web contents. The same browser can also be used to do noncollaborative Web browsing. A page processor forwards the client's requests to the original servers, processes the responses and forwards them back to the clients.

Figure 3.3 (2) Screenshot of the Meta-Browser within a Browser (Opera)

A Screenshot of the Meta-Browser within the Opera Browser. The frames are marked with red rectangles: navigation frame, content frame and orientation frame.

Figure 4.2Screenshot of the teamXweb Session History

A screenshot of the teamXweb history dialog, where the user can select a community, and if available one of the members of the community. The sessions are sorted by time and for each session, there is a detailed description with each action listed.

Figure 4.3Screenshot of the teamXweb BookmarksA screenshot of the teamXweb bookmarks dialog. Note that the states of
framesets can also be stored as bookmarks.

Figure 4.4 Screenshot of the teamXweb Communication Overview Screenshot of the teamXweb communication overview that illustrates how a high level of integration is achieved by giving the user an overview of all

high level of integration is achieved by giving the user an overview of all messages distributed at the various parts of the system. This includes messages the user has received from or sent to other users, messages within communities and annotations on domains and Web pages.

Figure 5.3 (1) User Interface

Shows how users evaluated importance and quality of the user interface of teamXweb. While importance was rated very high, the quality was rated medium to good.

Figure 5.3 (2) No Installation

Shows how users evaluated importance and quality of having no need for installation of the system. This was considered very important and very well implemented.

Figure 5.3 (3) Share Bookmarks

Shows how users evaluated importance and quality of sharing bookmarks among communities. This has been considered important and well implemented.

Figure 5.3 (4) Access Bookmarks Anywhere

Shows how users evaluated importance and quality of being able to access their bookmarks anywhere on the Internet. This has been considered very important and well implemented.

Figure 5.3 (5) Share History

Shows how users evaluated importance and quality of sharing their session history among communities. This has been considered more or less important and well implemented.

Figure 5.3 (6) Access History Anywhere

Shows how users evaluated importance and quality of being able to access their session history anywhere on the Internet. This has been considered moderately well implemented and a little less important.

Figure 5.3 (7) Communication within Communities

Shows how users evaluated importance and quality of communication within communities. This has been considered relatively important but only moderately well implemented.

Figure 5.3 (8) Annotations

Shows how users evaluated importance and quality of annotating Web resources. This has been considered relatively important and moderately well implemented.

Figure A.1 (1) Uses Cases for the teamXweb System

This Use Case diagram gives an overview of the Use Cases that teamXweb shall implement. It is divided into the following areas of functionality: User Management, Common Browser Functionality, History, Communities and Communication. There are two different types of actors: user and authentificated user.

Figure A.1 (2) Activities for Registering with or Logging in to the System This Activity Diagram shows the process of registering with or logging in to

the system from the user's perpective.

Figure A.3.1 (1) Core Model of teamXweb

An abstract overview of the core model of teamXweb.

Figure A.3.1 (2) Communication in teamXweb

An overview of the communication system of teamXweb.

- Figure A.3.2 (1) **The JSPs modelling the GUI of teamXweb (Part 1)** Web Application diagram with JSPs used for logging in, the meta-browser, account management and communities.
- Figure A.3.2 (2) **The JSPs modelling the GUI of teamXweb (Part 2)** Web Application diagram with JSPs used for bookmarks and history, and communication.

Figure A.3.3 Controller Part of the teamXweb User Interface

This Class Diagram illustrates how Servlets in teamXweb use helper classes to implement their functionality the Servlets in the diagram convert HTTP

requests to method calls on the helper classes which are subclasses of ServletSupport.

Figure A.4 (1)Loading a Web Page (Client Perspective)

This Activity Diagram illustrates how a new Web page is loaded to the client (e.g, after a hyperlink has been followed), from the client's perspective.

Figure A.4 (2)Loading a Web Page (Server Perspective)

This Activity Diagram illustrates how a new Web page is retrieved and processed on the server, after the client has requested it.

Figure A.4 (3) Classes implementing the Proxy and URI-Rewriting Logic

This Class Diagram shows the classes directly involved in retrieving and processing Web pages for the meta-browser. It includes the Servlet that gets the request from the client via HTTP.

Appendix F: References

[Amento 1999]	Brian Amento, Will Hill, Loren Terveen, Deborah Hix, Peter Ju: An empirical Evaluation of User interfaces for Topic Management of Web Sites, Proceedings of CHI'99, ACM Press, Pittsburg PA, May 1999, pp. 552-559. Available at ResearchIndex (Citeseer): http://citeseer.nj.nec.com/amento99empirical.html
[Armstrong1997]	R. Armstrong, D. Freitag, T. Joachims, and T. Mitchell: <i>WebWatcher: A learning Apprentice for the World Wide Web.</i> In Proc. of the 1995 AAAI Spring Symposium on Information Gathering from Heterogeneous, Distributed Environments, 1995. Available at ResearchIndex (Citeseer): http://citeseer.nj.nec.com/armstrong97webwatcher.html
[Barret]	Barret, R., P. Maglio and D. Kellem: <i>How to Personalize the Web.</i> In Proc. CHI 97, ACM, 1997, pp. 75-82. Accessible at: http://www.acm.org/sigchi/chi97/proceedings/paper/rcb-wbi.htm
[Bellotti]	Bellotti, V. A. Sellen: <i>Design for Privacy in Ubiquitous Computing Environments.</i> In G. de Michelis, C. Simone and K. Schmidt (Eds.) Proc. Third European Conference on Computer Supported Cooperative Work, (ECSCW '93), pp. 77-92. Kluwer, 1993.
[Benyon]	D. Benyon and K. Höök: <i>Navigation in Information Spaces: supporting the individual.</i> In Human-Computer Interaction: INTERACT'97, S. Howard, J. Hammond & G. Lindgaard (editors), pp. 39 - 46, Chapman & Hall, July 1997. Accessible at: http://www.sics.se/~kia/publications.html
[Borges99a]	Borges, J. and M. Levene: <i>Heuristics for mining high quality user web navigation patterns.</i> Research Note RN/99/68, Department of Computer Science, University College London, Gower Street, London, UK, October 1999. Available at ResearchIndex (Citeseer): http://citeseer.nj.nec.com/borges99heuristics.html
[Borges99b]	Borges, J. and M. Levene: <i>Data Mining of User Navigation Patterns</i> . In Proc. of the Web Usage Analysis and User Profiling Workshop, pp. 31-36, San Diego, California, August 1999. Available at ResearchIndex (Citeseer): http://citeseer.nj.nec.com/borges00data.html
[Borges2000a]	Borges, J. and M. Levene: A heuristic to capture longer user web navigation patterns. In Proc. of the first International Conference on Electronic Commerce and Web Technologies, Greenwich, U.K., September 2000. Available at ResearchIndex (Citeseer): http://citeseer.nj.nec.com/borges00heuristic.html
[Borges2000b]	Borges, J. and M. Levene: A Fine Grained Heuristic to Capture Web Navigation Patterns, In SIGKDD Explorations, Volume 2, Issue 1, 2000, pp. 40-50. Available at ResearchIndex (Citeseer): http://citeseer.nj.nec.com/303916.html
[Bush]	Steve Burbeck: Applications Programming in Smalltalk-80(TM): How to use Model-View- Controller (MVC). 1987, 1992. Accessible at: http://st-www.cs.uiuc.edu/users/smarch/st-docs/mvc.html
[Bush]	 V. Bush: As We May Think. Atlantic Monthly, July 1945. Reprinted in ACM Interactions 3 (2), March 1996, pp. 37-46. Accessible at: http://www.isg.sfu.ca/~duchier/misc/vbush/
[Cabri]	G. Cabri, L. Leonardi and F. Zambonell: <i>Supporting Cooperative WWW Browsing: a Proxy-based Approach.</i> 7th Euromicro Workshop on Parallel and Distributed Processing, Madeira (P), pp. 138-145, Feb. 1999. Available at ResearchIndex (Citeseer): http://citeseer.nj.nec.com/cabri99supporting.html
[Cadez]	Cadez, I., D. Heckerman, C. Meek, P. Smyth, and S. White: <i>Visualization of navigation patterns on a web site using model based clustering.</i> In Proceedings of the sixth ACM SIGKDD International Conference on Knowledge Discovery and Data Mining, Boston, Massachusetts, August 2000. Available at ResearchIndex (Citeseer): http://citeseer.nj.nec.com/cadez00visualization.html
[Catledge]	Catledge, L.D. and J.E. Pitkow: <i>Characterizing browsing strategies in the world wide web.</i> Computer Networks and ISDN Systems, 27(6): 1065-1073, April 1995. Available at ResearchIndex (Citeseer): http://citeseer.nj.nec.com/catledge95characterizing.html
[Chakrabarti]	Chakrabarti, S., B.E. Dom, D. Gibson, J.M. Kleinberg, S.R. Kumar, P. Raghavan, S. Rajagopalan and A. Tomkins: <i>Hypersearching the Web.</i> Scientific American, June 1999. Accessible at: http://www.sciam.com/1999/0699issue/0699raghavan.html
[Chalmers98]	Chalmers, M., K. Rodden and Dominique Brodbeck: <i>The Order of Things: Activity-Centered Information Access</i> , In Proc. 7th Int'l Conf. on the World Wide Web, Brisbane, April 1998, pp. 359-369. Accessible at: http://www.dcs.gla.ac.uk/~matthew/papers/preferred.pdf. Available at ResearchIndex (Citeseer): http://citeseer.nj.nec.com/chalmers98order.html
[Chalmers2000]	Chalmers, M.: When Cookies Aren't Enough: Tracking and Enriching Web Activity with Recer. Jan van Eyck Academy Design Symposium: Preferred Placement: The Hit Economy, Hyperlink Diplomacy and Web Epistemology, Amsterdam, October 1999.

	Published as Preferred Placement: Knowledge Politics on the Web, Jan van Eyck Academie Editions, 2000, pp. 99-102. Accessible at: http://www.dcs.gla.ac.uk/~ matthew/papers/WWW7/www98.html Available at ResearchIndex (Citeseer): http://citeseer.nj.nec.com/284189.html
[Cheung]	Cheung, D.W., B. Kao and J. Lee: <i>Discovering User Access Patterns on the World-Wide Web.</i> In Proceedings of the 1st Pacific-Asia Conference on Knowledge Discovery and Data Mining (PAKDD'97), February 1997. Available at ResearchIndex (Citeseer): http://citeseer.nj.nec.com/cheung97discovering.html
[Claypool]	Claypool, Mark, Anuja Gokhale, Tim Miranda, Pavel Murnikov, Dmitry Netes and Matthew Sartin: <i>Combining Content-Based and Collaborative Filters in an Online Newspaper</i> . In Proceedings of ACM SIGIR Workshop on Recommender Systems, August 1999. Available at ResearchIndex (Citeseer): http://citeseer.nj.nec.com/claypool99combining.html
[Cockburn99a]	Andy Cockburn, Saul Greenberg, Bruce McKenzie, Michael Jasonsmith aund Shaun Kaasten: <i>WebView: A Graphical Aid for Revisiting Web Pages</i> , In Proceedings of the OZCHI'99 Australian Conference on Human Computer Interaction, Wagga Wagga Australia, November 1999. Available at ResearchIndex (Citeseer): http://citeseer.nj.nec.com/cockburn99webview.html
[Cockburn99b]	Andy Cockburn and Saul Greenberg <i>Issues of Page Representation and Organisation in Web Browser's Revisitation Tools.</i> In Proceedings of the OZCHI'99 Australian Conference on Human Computer Interaction, Wagga Wagga Australia, November 1999. Accessible via: http://www.cpsc.ucalgary.ca/grouplab/papers/index.html
[Conklin 1995]	J. Conklin: A survey of hypertext. Technical Report MCC Technical Report Number STP356-86, Rev. 2, Software Technology Program, December 3, 1987. Available at ResearchIndex (Citeseer): http://citeseer.nj.nec.com/conklin95survey.html
[Cooley97]	Cooley, R., B. Mobasher and J. Srivastava: <i>Web mining: Information and pattern discovery on the world wide web.</i> In ICTAI'97, Dec. 1997. Available at ResearchIndex (Citeseer): http://citeseer.nj.nec.com/cooley97web.html
[Cove]	J.F. Cove and B.C. Walsh: <i>Online text retrieval via browsing.</i> In Information Processing and Management, Vol 24, No. 1, 1988. pp. 31-37.
[Crimson]	Apache Crimson. Project Web page: http://xml.apache.org/crimson/
[Davison2000]	Brian D. Davison: <i>Topical locality in the Web: Experiments and observations.</i> Technical Report DCS-TR-414, Department of Computer Science, Rutgers University, 2000. Available at ResearchIndex (Citeseer): http://citeseer.nj.nec.com/davison00topical.html
[Deakin]	Neil Deakin: <i>XUL Tutorial.</i> XULPlanet.com, 2002. Available at: http://www.xulplanet.com/tutorials/xultu/
[Dean]	Jeffrey Dean and Monika Henzinger. <i>Finding related pages in the World Wide Web.</i> In Proceedings of the 8th International World Wide Web Conference, Toronto, Canada, May 1999. Available at ResearchIndex (Citeseer): http://citeseer.nj.nec.com/dean99finding.html
[Dieberger]	Dieberger, A.: <i>Supporting Social Navigation on the World Wide Web.</i> International Journal of Human-Computer Studies, Vol. 46, No. 6, June 1997, pp. 805-825. Available at ResearchIndex (Citeseer): http://citeseer.nj.nec.com/andreas97supporting.html
[Dieberger1998]	Dieberger, A. and Frank, U: <i>A City Metaphor to Support Navigation in Complex Information Spaces.</i> Journal of Visual Languages and Computing, Vol. 9, No. 6, 1998, pp. 597-622. Available at ResearchIndex (Citeseer): http://citeseer.nj.nec.com/261020.html
[Dieberger1999]	Andrease Dieberger, Kristina Höök: <i>Applying principles of social navigation to the design of shared virtual spaces.</i> DRAFT VERSION from the WWW (no longer available at the given URL!) (Previously) Available at: http://www.mindspring.com/~juggle5/Writings/Publications/WebNet99.html
[Dieberger2000]	Andreas Dieberger, Peter Lönnqvist: <i>Visualizing interaction history on a collaborative web</i> <i>server.</i> In Hypertext 2000 (San Anotnio, TX, 2000), ACM Press. Available at ResearchIndex (Citeseer): http://citeseer.nj.nec.com/dieberger00visualizing.html
[DOM]	W3C Document Object Model (DOM). Project Web page: http://www.w3.org/DOM/
[Efe]	Kemal Efe, Vijay Raghavan, C. Henry Chu, Adrienne L. Broadwater, Levent Bolelli and Seyda Ertekin: <i>The Shape of the Web and Its Implications for Searching the Web.</i> 2000. Available at ResearchIndex (Citeseer): http://citeseer.nj.nec.com/efe00shape.html
[Flash]	Macromedia - Flash MX. Product Web page: http://www.macromedia.com/software/flash/
[Flake]	Gary Flake, Steve Lawrence, and C. Lee Giles: <i>Efficient identification of web communities</i> , In Sixth ACM SIGKDD International Conference on Knowledge Discovery and Data Mining, pages 150160, Boston, MA, August 2023 2000. Available at ResearchIndex

	(Citeseer): http://citeseer.nj.nec.com/flake00efficient.html
[Gibson]	David Gibson, Jon Kleinberg, and Prabhakar Raghavan: <i>Inferring web communities from link topology</i> . In Proceedings of the Ninth ACM Conference on Hypertext and Hypermedia, pages 225234, June 1998. Available at ResearchIndex (Citeseer): http://citeseer.nj.nec.com/kleinberg98inferring.html
[Gibson1998b]	D. Gibson, J. Kleinberg, P. Raghavan P.: <i>Structural Analysis of the World Wide Web.</i> WWW Consortium Web Characterization Workshop, November 1998. Available at: http://www.w3.org/1998/ 11/05/wc-workshop/papers/kleinber1.html
[GTRC1998]	Georgia Tech Research Corporation: <i>GVU's Tenth WWW User Survey.</i> Conducted October 1998. Available at: http://www.gvu.gatech.edu/user_surveys/, in particular: Web and Internet Use / Problems Using the Web.
[Goecks]	Goecks, J., and Shavlik, J.: <i>Automatically labeling web pages based on normal user interactions.</i> In Proceedings of the IJCAI Workshop on Machine Learning for Information Filtering, Stockholm, Sweden, July 1999. Available at ResearchIndex (Citeseer): http://citeseer.nj.nec.com/goecks99automatically.html
[Greenberg96]	Greenberg, S. and M. Roseman: <i>GroupWeb: A groupware web browser.</i> In Proceedings of the ACM Conference on Computer Supported Work (CSCW'96), Video Program, page 7, New York, Nov.1620 1996. ACM Press. Available at ResearchIndex (Citeseer): http://citeseer.nj.nec.com/greenberg96groupweb.html
[Greenberg]	Greenberg, S.: <i>Collaborative Interfaces for the Web.</i> In C. Forsythe, E. Grose and J. Ratner (editors), Human Factors and Web Development, Chapter 18, p241-254, LEA Press, 1997. Available at ResearchIndex (Citeseer): http://citeseer.nj.nec.com/245748.html
[Hascoet1999]	Mountaz Hascoët: <i>Navigation and interaction within graphical bookmarks</i> . Rapport interne du LRI, N°1232, 1999. (Internal Report of the LRI, No. 1232, 1999.) Available at ResearchIndex (Citeseer): http://citeseer.nj.nec.com/296052.html
[Hascoet]	Mountaz Hascoët: Integration of navigational aids in the user interface. Hypertext'00, San Antonio, June 2000. Available at ResearchIndex (Citeseer): http://citeseer.nj.nec.com/323639.html
[Herlocker]	Jonathan L. Herlocker, Joseph A. Konstan, and John Riedl: <i>Explaining collaborative filtering recommendations</i> . In Computer Supported Cooperative Work, 2000. pp. 241-250. Available at ResearchIndex (Citeseer): http://citeseer.nj.nec.com/421045.html
[Hoque]	Reaz Hoque: Java, JavaScript and plug-in interaction using client-side LiveConnect. Netscape TechNote, 1999. Available at: http://developer.netscape.com/docs/technote/javascript/liveconnect/liveconnect_rh.html
[J2SE13]	Java™ 2 Platform, Standard Edition, Version 1.3 (J2SE™). Product Web page: http://java.sun.com/j2se/1.3/
[J2SE14]	Java™ 2 Platform, Standard Edition, Version 1.4 (J2SE™). Product Web page: http://java.sun.com/j2se/1.4/
[Jakarta ORO]	Jakarta ORO. Project Web page: http://jakarta.apache.org/oro/
[JAXP]	Java™ API for XML Processing (JAXP). Product Web page: http://java.sun.com/xml/jaxp/
[JavaMail]	<i>JavaMail</i> ™ <i>API.</i> Product Web page: http://java.sun.com/products/javamail/
[JavaServlet]	Danny Coward: Java™ Servlet Specification Version 2.3 Sun Microsystems, 2001. Available from: http://www.jcp.org/aboutJava/communityprocess/final/jsr053/
[JavaServletJSPWeb]	Java™ Servlet Technology. Product Web page: http://java.sun.com/products/servlet/
[ΜΟΔί]	JDOM. Project Web page: http://www.jdom.org/
[JSP]	Eduardo Pelegrí-Llopart (edt.): JavaServer Pages™ Specification, Version 1.2. Sun Microsystems, 2001. Available from: http://www.jcp.org/aboutJava/communityprocess/final/jsr053/
[JSSE]	Java™ Secure Socket Extension. Product Web page: http://java.sun.com/products/jsse/
[JTidy]	JTidy - HTML Parser and pretty-printer in Java. Project Web page: http://lempinen.net/sami/jtidy/
[Kaasten]	Shaun Kaasten and Saul Greenberg: <i>Integrating Back, History and Bookmarks in Web Browsers</i> . In Extended Abstracts of the ACM Conference of Human Factors in Computing Systems (CHI'01), ACM Press, 2000.

	Accessible at: http://www.cpsc.ucalgary.ca/grouplab/papers/index.html
[Kahan]	Jose Kahan and Marja-Ritta Koivunen: <i>Annotea: an open {RDF} infrastructure for shared Web annotations.</i> In World Wide Web, 2001. pp. 623-632. Accessible at: http://citeseer.nj.nec.com/kahan01annotea.html
[Kleinberg]	Jon Kleinberg: Authoritative sources in a hyperlinked environment. In Proceedings of the 9th ACM-SIAM Symposium on Discrete Algorithms, 1998. Available at ResearchIndex (Citeseer): http://citeseer.nj.nec.com/87928.html
[Kleinberg99]	Jon M. Kleinberg, Ravi Kumar, Prabhakar Raghavan, Sridhar Rajagopalan, and Andrew S. Tomkins: <i>The web as a graph: measurements, models and methods.</i> In Proceedings of the International Conference on Combinatorics and Computing, 1999. Available at ResearchIndex (Citeseer): http://citeseer.nj.nec.com/kleinberg99web.html
[Koch]	Andreas Geyer-Schulz, Stefan Koch and Georg Schneider: <i>Virtual Notes: Annotations on the WWW for Learning Environments.</i> Proceedings of the Fifth Americas Conference on Information Systems (AMCIS 1999), pp. 136-138, Milwaukee, WI, 1999. Available at ResearchIndex (Citeseer): http://citeseer.nj.nec.com/263780.html
[Kraus]	Michael Kraus: Browsing Context-Dependent Presentation of Web Pages, Available at: http://www.pms.informatik.uni- muenchen.de/lehre/oberseminar/markup/01ws02/browsingcontext/browsingcontext.html
[Kumar]	Ravi Kumar, Prabhakar Raghavan, Sridhar Rajagopalan, Andrew Tomkins: <i>Trawling the web for emerging cybercommunities</i> , Proc. 8th International World Wide Web Conference, WWW8, 1999. Available at ResearchIndex (Citeseer): http://citeseer.nj.nec.com/ravi99trawling.html
[Larson]	R. Larson: <i>Bibliometrics of the World Wide Web: An exploratory analysis of the intellectual structure of cyberspace.</i> Ann. Meeting of the American Soc. Info. Sci., 1996. Accessible at http://sherlock.berkeley.edu/asis96/asis96.html
[Laurent]	Laurent, D. and L. Vignollet. <i>An annotation tool for web browsers and its applications to information retrieval.</i> In Proceedings of RIAO2000, Paris, April 2000. Accessible at http://www.univsavoie.fr/labos/syscom/Laurent.Denoue/riao2000.doc. Available at ResearchIndex (Citeseer): http://citeseer.nj.nec.com/denoue00annotation.html
[Li]	Li, W-S., Q. Vu, E. Chang, D. Agrawal, Y. Hara, and H. Takano: <i>PowerBookmarks: A System for Personalizable Web Information Organization, Sharing, and Management.</i> In Proceedings of the Eighth International World-Wide Web Conference, May 1999. Available at ResearchIndex (Citeseer): http://citeseer.nj.nec.com/260729.html
[Lieberman]	Lieberman, H.: <i>Letizia: An Agent that Assists Web Browsing.</i> In Proceedings of the International Joint Conference on Articifial Intelligence (IJCAI'95), 1995. Available at ResearchIndex (Citeseer): http://citeseer.nj.nec.com/lieberman95letizia.html
[Lifantsev2000]	Maxim Lifantsev: Open Peer-Review as Web's Self-Organization Force. Technical Report TR-78, ECSL, Department of Computer Science, SUNY at Stony Brook, Stony Brook, NY, February 2000. Available at ResearchIndex (Citeseer): http://citeseer.nj.nec.com/353131.html
[Loennqvist]	Peter Lönnqvist, Andreas Dieberger, Kristina Höök, Nils Dahlbäck: <i>Usability Studies of a Socially Enhanced Web Server.</i> Available at ResearchIndex (Citeseer): http://citeseer.nj.nec.com/412343.html
[Log4J]	Jakarta Log4J. Project Web page: http://jakarta.apache.org/log4j/docs/
[LOGML]	John Punin, Mukkai Krishnamoorthy and Gerard Uffelman (editors): <i>LOGML (Log Markup Language).</i> Accessible at: http://www.cs.rpi.edu/~puninj/LOGML/draft-logml.html
[NetObjects]	NetObjects Press Release September 29, 1997: NetObjects Does It Again. NetObjects TeamFusion Solves #1 Problem Facing Web Teams With First Roles-Based Team Site Building Product. http://www.netobjects.com/company/html/pra29sep97.html
[Maglio]	P.P. Maglio and R. Barrett: <i>On the Trail of Information Searchers.</i> In Proceedings of the Nineteenth Annual Conference of the Cognitive Science Society. Mahwah, NJ: Lawrence Erlbaum, 1997. Available at ResearchIndex (Citeseer): http://citeseer.nj.nec.com/134365.html
[Maglio1997b]	P.P. Maglio and R. Barrett: <i>How to build modeling agents to support web searchers</i> . In User Modeling: Proceedings of the Sixth User Modeling International Conference, pp. 516, December 1997. Available at ResearchIndex (Citeseer): http://citeseer.nj.nec.com/maglio96how.html
[Maglio98]	P.P. Maglio and T. Matlock: <i>Metaphors We Surf the Web By.</i> To appear in Workshop on Personalized and Social Navigation in Information Space, Stockholm, Sweden, 1998. Available at ResearchIndex (Citeseer):

	http://citeseer.nj.nec.com/187494.html
[Marais]	Hannes Marais and Krishna Bharat: <i>Supporting cooperative and personal surfing with a desktop assistant.</i> In Proceedings of ACM UIST'97, 129138, ACM, 1997. Available at ResearchIndex (Citeseer): http://citeseer.nj.nec.com/marais97supporting.html
[Masseglia]	Masseglia, F., P. Poncelet and R. Cicchetti: <i>An Efficient Algorithm for Web Usage Mining.</i> 1999. Available at ResearchIndex (Citeseer): http://citeseer.nj.nec.com/399609.html
[Maxwell]	Maxwell, J. C.: <i>Beyond Cooperation.</i> 2002. Available at: http://www.byroncenterchurch.org/john_maxwell/beyond_cooperation.htm
[McKinley]	P. K. McKinley, A. M. Malenfant, and J. M. Arango: <i>Pavilion: A Middleware Framework for Collaborative Web-Based Applications.</i> In Proceedings of the International ACM SIGGROUP Conference on Supporting Group Work, pp. 179-188, Phoenix, Arizona, November 1999. Available at ResearchIndex (Citeseer): http://citeseer.nj.nec.com/277477.html
[Pazzani]	Pazzani, M. and D. Billsus: <i>Learning Collaborative Information Filters</i> . In Machine Learning: Proceedings of the 15th International Conference, 1998. Available at ResearchIndex (Citeseer): http://citeseer.nj.nec.com/billsus98learning.html
[Pazzani99]	Pazzani, M.: A Framework for Collaborative, Content-Based and Demographic Filtering. Artificial Intelligence Review, 1999. Available at ResearchIndex (Citeseer): http://citeseer.nj.nec.com/pazzani99framework.html
[Plaisant1999]	Catherine Plaisant, Anne Rose, Gary Rubloff, Richard Salter, Ben Shneiderman: <i>The design of history mechanisms and their use in collaborative educational simulations.</i> Proceedings of the Computer Support for Collaborative Learning (CSCL) 1999 Conference., Palo Alto, CA: Stanford University, 348-359. Available at ResearchIndex (Citeseer): http://citeseer.nj.nec.com/plaisant99design.html
[Rafter]	Rafter R., K. Bradley, B. Smyth: <i>Passive Profiling and Collaborative Recommendation</i> . In: Proceedings of the 10th Irish Conference on Artificial Intelligence and Cognitive Science, Cork, Ireland, September 1999. Available at ResearchIndex (Citeseer): http://citeseer.nj.nec.com/rafter99passive.html
[Ransom]	Stephen Ransom, Xingdong Wu, Heinz Schmidt: <i>Disorientation and Cognitive Overhead in Hypertext Systems.</i> Available at ResearchIndex (Citeseer): http://citeseer.nj.nec.com/96684.html
[Resnick1994]	Paul Resnick, Neophytos Iacovou, Mitesh Suchak, Peter Bergstrom, John Riedl: Grouplens: An open architecture for collaborative filtering of netnews. In Proceedings of ACM 1994 Conference on Computer Supported Cooperative Work, pages 175186. Chapel Hill, NC, 1994. Available at ResearchIndex (Citeseer): http://citeseer.nj.nec.com/resnick94grouplens.html
[Pirolli]	Pirolli, P., J. Pitkow and R. Rao: <i>Silk from a Sow's Ear: Extracting Usable Structures from the Web.</i> Proc. CHI 96, ACM 1996, pp. 118-125. Available at ResearchIndex (Citeseer): http://citeseer.nj.nec.com/pirolli96silk.html
[Pitkow]	Pitkow, J.: <i>In Search of Reliable Usage Data on the WWW.</i> In Proceedings of the 6th International World Wide Web Conference, Santa Clara, CA 1997, pp. 451-462. Available at ResearchIndex (Citeseer): http://citeseer.nj.nec.com/242362.html
[Shum1990]	Shum, S.B.: <i>Real and Virtual Spaces: Mapping from spatial cognition to Hypertext.</i> In Hypermedia, Vol.2, No.2, 1990, pp. 133-158. Available at ResearchIndex (Citeseer): http://citeseer.nj.nec.com/shum90real.html
[Spiliopoulou99a]	Spiliopoulou, M. and L. C. Faulstich: <i>WUM: A Web Utilization Miner.</i> In Proceedings of EDBT Workshop WebDB98, Valencia, Spain, LNCS 1590, Springer Verlag, 1999. Available at ResearchIndex (Citeseer): http://citeseer.nj.nec.com/spiliopoulou98wum.html
[Spiliopoulou99b]	Spiliopoulou, M.: <i>The laborious way from data mining to web log mining.</i> Computer Systems Science & Engineering, Vol. 14, No. 2. March 1999. Available at ResearchIndex (Citeseer): http://citeseer.nj.nec.com/158449.html
[Srivastava]	Srivastava, J., R. Cooley, M. Deshpande and PN. Tan: <i>Web usage mining: Discovery and applications of usage patterns from web data.</i> SIGKDD Explorations, 1(2):12-23, 2000. Available at ResearchIndex (Citeseer): http://citeseer.nj.nec.com/srivastava00web.html
[Tauscher]	Linda Tauscher and Saul Greenberg: <i>How people revisit web pages: empirical findings and implications for the design of history systems</i> , In Int. J. Human-Computer Studies 47, pp. 97-137, 1997. Accessible at http://ijhcs.open.ac.uk/tauscher/tauscher-pdf.html
[Terveen]	Loren Terveen and Will Hill: Beyond Recommender Systems: Helping People Help Each Other. In HCI In The New Millenium, Jack Carroll, ed., Addison-Wesley, 2001. Available at

	ResearchIndex (Citeseer): http://citeseer.nj.nec.com/terveen01beyond.html
[Terzis]	Sotirios Terzis and Paddy Nixon: <i>Building the next generation groupware: A survey of groupware and its impact on the virtual enterprise.</i> Department of Computer Science, Trinity College Dublin, Ireland 1999. Available at ResearchIndex (Citeseer): http://citeseer.nj.nec.com/terzis99building.html
[Togethersoft]	Togethersoft. Company Web page: http://www.togethersoft.com
[Tomcat]	The Jakarta Site - Apache Tomcat. Project Web page: http://jakarta.apache.org/tomcat/
[Toyoda]	Toyoda, M. and M. Kitsuregawa: A Web Community Chart for Navigating Related Communities. Tenth International World Wide Web Conference, 2001. http://www10.org/cdrom/posters/p1083/index.htm
[Twidale1994]	Andy Colebourne, John Mariani, Tom Rodden, Michael Twidale, Steve Benford, Rob Ingram, Dave Snowdon: <i>Populated information terrains: supporting the cooperative</i> <i>browsing of on-line information.</i> Research Report: CSCW/13/1994, Centre for Research in CSCW, University of Lancaster 1994. Available at ResearchIndex (Citeseer): http://citeseer.nj.nec.com/213585.html
[Twidale]	Michael B. Twidale, David M. Nichols and Chris D. Paice: <i>Browsing is a Collaborative Process.</i> Information Processing & Management, 33(6), 1997, 761-83. Available at ResearchIndex (Citeseer): http://citeseer.nj.nec.com/twidale96browsing.html
[W3CWCA]	World Wide Web Consortium: <i>Web Characterization Terminology & Definitions Sheet.</i> Accessible at: http://www.w3.org/1999/05/WCA-terms/
[Wagner2002]	Holger Wagner: <i>Tracking the Navigation Behavior of Web Communities</i> , Accessible at: http://www.pms.informatik.uni- muenchen.de/publikationen/projektarbeiten/Holger.Wagner/projectThesis.shtml
[Wasfi]	Wasfi, A.M.: <i>Collecting User Access Pattern for Building User Profiles and Collaborative Filtering.</i> In Proceedings of the 1999 International Conference on Intelligent User Interfaces, pp. 57-64, 1999.
[White]	H.D. White and K.W. McCain: <i>Bibliometrics,</i> in Ann. Rev. Info. Sci. and Technology, Elsevier, 1989, pp. 119-186.
[Wood]	Andrew Wood, Russell Beale, Nick Drew, and Bob Hendley: <i>Hyperspace: a Worldwide Web Visualiser and its implications for Cooperative Browsing and Agents</i> . Submitted to HCI95. Available at ResearchIndex (Citeseer): http://citeseer.nj.nec.com/148734.html
[XGMML]	John Punin and Mukkai Krishnamoorthy (editors): XGMML (eXtensible Graph Markup and Modeling Language). Accessible at: http://www.cs.rpi.edu/~puninj/XGMML/draft-xgmml.html
[XLINK]	S. DeRose, E. Maler, D. Orchard (editors): <i>XML Linking Language (XLink).</i> Accessible at: http://www.w3.org/TR/xlink.